ARTICLE IN PRESS

Marine Environmental Research xxx (xxxx) xxx-xxx

FISEVIER

Contents lists available at ScienceDirect

Marine Environmental Research

journal homepage: www.elsevier.com/locate/marenvrev



Removal treatments alter the recruitment dynamics of a global marine invader - Implications for management feasibility

Graham Epstein^{a,b,*}, Stephen J. Hawkins^a, Dan A. Smale^a

- ^a Marine Biological Association of the United Kingdom, The Laboratory, Citadel Hill, Plymouth, PL1 2PB, UK
- b Ocean and Earth Science, University of Southampton, National Oceanography Centre Southampton, Waterfront Campus, European Way, Southampton, SO14 3ZH, UK

ARTICLE INFO

Keywords: Algae Ecosystem management Invasive Marinas Plymouth Undaria pinnatifida

ABSTRACT

Frameworks designed to prioritise the management of invasive non-native species (INNS) must consider many factors, including their impacts on native biodiversity, ecosystem services, and human health. Management feasibility should also be foremost in any prioritisation process, but is often overlooked, particularly in the marine environment. The Asian kelp, Undaria pinnatifida, is one of the most cosmopolitan marine INNS worldwide and recognised as a priority species for monitoring in the UK and elsewhere. Here, experimental monthly removals of Undaria (from 0.2 m² patches of floating pontoon) were conducted at two marinas to investigate their influence on recruitment dynamics and the potential implications for management feasibility. Over the 18-month experiment there was no consistent reduction in *Undaria* recruitment following removals. Cleaning of pontoon surfaces (i.e. removal of all biota) led to significant short-term reductions in recruitment but caused a temporal shift in normal recruitment patterns. Non-selective removal (i.e. all macroalgae) generally promoted recruitment, while selective removal (i.e. Undaria only) had some limited success in reducing overall recruitment. The varied results indicate that the feasibility of limiting Undaria is likely to be very low at sites with established populations and high propagule pressure. However, where there are new incursions, a mixture of cleaning of invaded surfaces prior to normal periods of peak recruitment followed by selective removal may have some potential in limiting Undaria populations within these sites. Multi-factorial experimental manipulations such as this are useful tools for gathering quantitative evidence to support the prioritisation of management measures for marine INNS.

1. Introduction

Invasive non-native species (INNS) can cause significant environmental impacts to the native communities to which they are introduced (Simberloff et al., 2013; Early et al., 2016). There is also major economic cost associated with their management, control and remediation (Pimentel et al., 2005; Williams et al., 2010). Consequently, there is increasing pressure to control the introduction, spread and proliferation of INNS. New legislative tools, such as those adopted in the EU (EU, 2014) and USA (Federal Register, 2016), aim to improve prevention via greater biosecurity, containment and eradication of INNS. Rapid response eradication is generally accepted as the best management option once a new species is detected and biosecurity measures have clearly failed (Beric and MacIsaac, 2015; Early et al., 2016). But when an INNS becomes widespread, available management options are often limited, and can be highly costly, time-consuming and ineffective, especially in highly connected marine environments (Bax et al., 2003; Simberloff et al., 2013; Early et al., 2016; Courtois et al., 2018). As environmental

managers have finite resources with which to tackle an ever-increasing number of INNS, management prioritisation procedures are clearly needed (Bonanno, 2016; McGeoch et al., 2016; Seebens et al., 2017; Courtois et al., 2018).

In order to design a prioritisation framework, many factors must be considered, including ecological and economic impacts, the provision of ecosystem services and effects on human health (McGeoch et al., 2016; Epstein, 2017). Many of these factors can be highly subjective and are hard to define and quantify. Therefore more attention has recently been given to the important and less subjective issue of management feasibility (Molnar et al., 2008; Panetta and Novak, 2015; Booy et al., 2017; Corbin et al., 2017). Understanding the likely effectiveness, practicality, risk, cost, impact and timeframe of management options should be fundamental to any prioritisation process.

Evaluating the feasibility of management actions for INNS in terrestrial ecosystems is aided by the historic nature of introductions, the quantity of research and the pre-existence of numerous management programmes (Kettenring and Adams, 2011; Veitch et al., 2011; Panetta

https://doi.org/10.1016/j.marenvres.2018.06.022

Received 26 April 2018; Received in revised form 26 June 2018; Accepted 28 June 2018 0141-1136/ © 2018 The Authors. Published by Elsevier Ltd.

^{*} Corresponding author. Marine Biological Association of the United Kingdom, The Laboratory, Citadel Hill, Plymouth, PL1 2PB, UK. E-mail address: graeps@mba.ac.uk (G. Epstein).

and Novak, 2015; Corbin et al., 2017). In contrast, the management of INNS in marine ecosystems is comparatively new and understudied, although some control and eradication programmes have been implemented (Bax et al., 2003; Williams and Grosholz, 2008; Beric and MacIsaac, 2015). The inherent connectivity of marine environments can promote the spread of INNS and re-entry to cleared areas (Ruiz et al., 1997; Bax et al., 2003), while their relative inaccessibility renders monitoring efforts and management actions far more difficult (Ruiz et al., 1997; Bax et al., 2003; Thresher and Kuris, 2004; Booy et al., 2017). Large-scale management of marine INNS is, therefore, highly costly. Thus, small-scale eradication or control experiments, or trials, can be an important step in determining management feasibility and prioritisation (Lovell et al., 2006; Williams and Grosholz, 2008).

The kelp, Undaria pinnatifida, is one of the most cosmopolitan marine INNS worldwide (Epstein and Smale, 2017b). Native to the north-west Pacific rocky coastlines of Japan, Korea, Russia and China (Saito, 1975), Undaria pinnatifida (hereafter referred to as Undaria) can now be found in many parts of the north-east and south-west Atlantic, south-west and east Pacific, and the Tasman Sea (Epstein and Smale, 2017b; South et al., 2017). As an INNS Undaria is generally more widespread and abundant on artificial rather than natural substrates (Floc'h et al., 1996; Fletcher and Farrell, 1999; Cremades et al., 2006; Russell et al., 2008; Veiga et al., 2014; Kaplanis et al., 2016). Both marinas and aquaculture sites are strongly linked to introduction vectors and would therefore be expected to have high propagule pressure. They also contain large expanses of artificial substrates on pontoons or buoys which are held at a constant shallow depth, providing ideal conditions for the establishment and proliferation of *Undaria* populations (Fletcher and Farrell, 1999; Cremades et al., 2006; Grulois et al., 2011; Minchin and Nunn, 2014; James and Shears, 2016a, 2016b). Undaria has also invaded natural habitats across its non-native range, predominantly on sheltered to moderately wave-exposed rocky reefs (Hewitt et al., 2005; Russell et al., 2008; Dellatorre et al., 2014; Minchin and Nunn, 2014; Epstein and Smale, 2017a). In many cases the introduction of Undaria into natural habitats has been linked to spillover from source populations in nearby artificial habitats, however in some cases incursions may also occur directly into natural substrates (Floc'h et al., 1996; Fletcher and Farrell, 1999; Russell et al., 2008; Grulois et al., 2011; James and Shears, 2016b; Epstein and Smale, 2017a).

Undaria is one of the most cosmopolitan marine INNS, and is considered of major importance for conservation management; yet there has been little targeted control of this species in most of its non-native range (Epstein and Smale, 2017b). Where management has been implemented, there has been some success in limiting or excluding Undaria in isolated environments; however, most management attempts have led to reintroduction and wider-scale spread, with localised reductions in population density being rapidly reversed following cessation of management actions (Wotton et al., 2004; Hewitt et al., 2005; Thompson and Schiel, 2012; Forrest and Hopkins, 2013; Crockett et al., 2017).

Undaria sporophytes recruit from microscopic gametophytes that may grow vegetatively in the understory for up to 2 years (Pang and Wu, 1996; Thornber et al., 2004; Choi et al., 2005). In its native range, Undaria has a strictly annual life cycle with recruitment restricted to the winter months (Saito, 1975; Koh and Shin, 1990). In many parts of its non-native range the thermal cues for its strict annual life cycle are lost due to the temperate environmental conditions (James et al., 2015). In these locations recruitment may occur year-round or in multiple pulses per year, however a degree of annularity generally remains (Thornber et al., 2004; Cremades et al., 2006; Casas et al., 2008; Primo et al., 2010; James and Shears, 2016a, 2016b). Although temperature is considered the key factor influencing Undaria recruitment patterns (Saito, 1975; Floc'h et al., 1991; Gao et al., 2013; James and Shears, 2016a; Murphy et al., 2017), recruitment may be influenced by a variety of other factors including light, temperature, salinity, depth,

exposure, nutrients and competition (Russell et al., 2008; Gao et al., 2013; Watanabe et al., 2014; Epstein and Smale, 2017b; South et al., 2017). More knowledge is needed on the recruitment dynamics of *Undaria* and the effect of removal treatments in order to better design management measures and understand the factors affecting the probability of management success.

Undaria was first recorded in the UK in 1994, attached to floating marina pontoons in Port Hamble (Fletcher and Manfredi, 1995). While the majority of records originate from southern England, it has also been recorded on the east and west coasts of England, north and south west Wales, on the east coast of Northern Ireland and the Republic of Ireland, and in Scotland at Oueensferry (Epstein and Smale, 2017a). There is currently no known targeted management of *Undaria* occurring in the UK (Epstein and Smale, 2017b), although it does appear on a list of priority species for monitoring and surveillance of marine INNS as part of obligations to the Marine Strategy Framework Directive (Stebbing et al., 2015). It is highly likely that as Undaria continues its spread and proliferation around the UK (Minchin and Nunn, 2014; Epstein and Smale, 2017a), there will be further pressure to contain or restrict the species from proliferating in certain areas. Due to their association with introduction vectors, and their possible association with spread to natural habitats, marina and harbour environments are perhaps the best candidates for implementing management actions to limit proliferation and control the spread of Undaria populations in the UK (Epstein and Smale, 2017a).

Four different removal treatments were applied to patches of marina pontoon during an 18-month manipulative experiment, to investigate their effects on *Undaria* recruitment patterns and elucidate the potential for control or removal of Undaria from marinas. There are various potential methods to control marine INNS, including biocontrol, genetic modification, biocides, herbicides and environmental remediation, however as with most plant invasions, the most commonly employed and widely accepted methods are selective physical removal or full clearance of invaded substrates (Bax et al., 2001; Thresher and Kuris, 2004; Anderson, 2007; Kettenring and Adams, 2011). The treatments in this experiment were selected to incorporate different aspects of potential physical removal methods - those which target the macroscopic INNS only, those which incorporate a more substrate-wide exclusion method, and those which target both the macroscopic and microscopic sources of INNS (Critchley et al., 1986; Wotton et al., 2004; Glasby et al., 2005; Coutts and Forrest, 2007; Forrest and Hopkins, 2013). Treatments were maintained at two marinas in Plymouth, UK, to: 1) examine how different physical and temporal removal methods effect recruitment patterns; 2) identify dissimilarities in recruitment patterns and the influence of removal methods between marinas from the same locality; 3) discern which removal method may be most efficient at reducing or excluding Undaria; and 4) consider the feasibility of managing Undaria within marina environments.

2. Methods

2.1. Site selection

Plymouth Sound is an enclosed embayment fringed by intense coastal development and large port facilities (Knights et al., 2016, Fig. 1). *Undaria* was first recorded in Plymouth Sound in 2003 within one of the waterfront marinas (NBN, 2017), and can now be found at all marinas and on much of the natural rocky-reef within the Sound at varying density and standing biomass (Epstein and Smale, 2017a). The current study was conducted at two marinas (Fig. 1), which were selected based on: 1) permission to access the facilities all-year round; 2) similar pontoon constructions; 3) large areas of pontoon which would not be disturbed by vessels or maintenance staff; 4) well established *Undaria* populations (*Undaria* was first recorded at the two chosen marinas in 2004 and 2010) (NBN, 2017). All manipulations were carried out on the vertical side of concrete-based floating pontoons, with

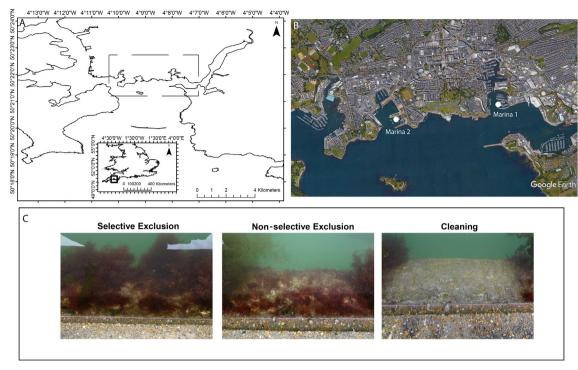


Fig. 1. (A) Plymouth Sound shown in context of southern UK (inset). Dashed line indicates the Plymouth waterfront area, box on inset map indicates position of Plymouth Sound. (B) Plymouth waterfront area with study sites indicated by white points (image from Google Earth 11 11/08/2016). (C) Representative examples of manipulations at the start of the experiment in March 2016.

the entire experimental area being fully immersed at all times. The depth of the manipulations was therefore 0–0.4 m from the surface. Only the sheltered side of pontoons (adjacent to the outer wave-wall) was used in order to minimise disturbance from vessels. As temperature is often considered the key driver of *Undaria* recruitment dynamics (Saito, 1975; James et al., 2015) *in situ* water temperature was recorded adjacent to the pontoons at both study sites (every 30 min, using a Hobo pendant data logger, Onset). Temperature exhibited typical annual fluctuation across the study period and was similar across the study sites (Fig. S1). Mean daily temperature was 13.87 °C (\pm 2.95 SD) at Marina 1 and 13.75 °C (\pm 2.88 SD) at Marina 2 and differences in mean daily temperature between sites did not exceed 0.35 °C (Fig. S1).

2.2. Removal treatments

At each marina 16 patches of pontoon, $0.2\,\mathrm{m}^2$ in size, were assigned to one of four removal treatments in a pseudo-random manner to ensure relatively even spread of treatments across the study area. Each patch was marked using waterproof epoxy and coloured markers and were separated by $0.2\,\mathrm{m}^2$ of unmanipulated pontoon (40–50 cm apart along the pontoon). The four treatments were: 1) monthly selective removal of *Undaria*; 2) monthly non-selective removal of all macroalgae; 3) cleaning of pontoon surfaces (removal of all biota) in spring followed by monthly non-selective removal of all macroalgae; 4) cleaning in autumn followed by monthly non-selective removal of macroalgae (Fig. 1). Unmanipulated controls were also established, which is outlined in section 2.4.

For all treatments *Undaria* recruits were extracted each month by cutting just above the holdfast (the average length of recruits was 8 cm meaning the remaining holdfast occupied inconsequential substrate space, and is likely to quickly degrade or dislodge as the meristematic zone occurs between the stipe and blade (Saito, 1975; Castric-Fey et al., 1999b; Choi et al., 2007)). To avoid any edge effects, only those recruits within the centre 0.16 m² of each manipulation were retained for further analysis (see below). For the non-selective removal treatments, all macroalgae were also trimmed back to a height of 1–2 cm from the

substrate on each visit, to mimic management of Undaria by non-selective removal. The complete removal of all biota was conducted only once for each cleaning treatment (spring = March 2016; autumn = September 2016). In these treatments the pontoon was cleaned by scraping off all fouling with metal scrapers, then vigorously brushing the cleared pontoon surface with a wire brush. Although this may have left some microscopic fouling, the high level of abrasion removed all visible macroalgal and faunal fouling (Fig. 1). All cleaning treatments were then maintained as the non-selective removal treatments. The number of *Undaria* sporophytes removed from experimental patches during the initial cleaning/removal in March 2016 were counted, and there was no significant difference in abundance between removal treatments (Negative binomial GLM for each marina - Marina 1: $\chi^2 = 12.1$, p = 0.85; Marina 2: $\chi^2 = 11.9$, p = 0.87. Mean number of sporophytes (\pm SD) per treatment - Marina 1: 28.8 \pm 15.5, 26.5 ± 10.3 , 27.5 ± 14.8 ; Marina 2: 7.3 ± 1.7 , 6.5 ± 4.5 , 6.25 ± 2.8). All removals were maintained until September 2017.

2.3. Identification and categorisation

Identifying recruits of large brown macroalgae, or kelps, to species level can be challenging (Fig. 2). With experience once recruits attain at least ~7 cm in length *Undaria* can be visually identified in the field, as it is the only large brown macroalgal species found in Plymouth Sound that has a midrib and forms pinnate blade divisions (Fig. 2). For recruits of < 7 cm in length, identification to species required microscopic examination to detect the presence of Yendo cells which are absent from all other large brown macroalgal species in the study region (Drew, 1910; Kasahara, 1985; Castric-Fey et al., 1999b; Burrows, 2012) (Fig. 2). Once identified as *Undaria*, all recruits were categorised as either Type 0 or Type 1 recruits dependent on their developmental stage (Type 0 - absence of pinnate blade divisions and a defined midrib, Type 1 - same features present; adapted from Casas et al., 2008) (Fig. S2); lamina length of all recruits was also measured to the nearest 0.1 cm.




Fig. 2. Recruits of the four kelp species that can be found within marinas in Plymouth. Laminaria digitata (A), Saccharina latissima (B), Saccorhiza polyschides (C) and Undaria pinnatifida (D). Once recruits are $\sim \geq 7$ cm in length (as shown in main figure) Undaria can be visually identified by the development of a midrib and a pinnate blade (D). Inset images show that confirmation of recruits < 7 cm in length as Undaria must be carried out using microscopic techniques by noting the presence of Yendo cells (example encircled) - illustrated by comparison to S. latissima/S. polyschides (identification uncertain). White bars indicate approximately 1 mm.

2.4. Recruitment patterns in unmanipulated areas

To monitor temporal variability in the recruitment of *Undaria* into unmanipulated areas, sampling of an adjacent untreated section of pontoon was carried out every 3 months at both marinas. During each sampling event, 10 haphazard $0.25\,\mathrm{m}^2$ quadrats were placed randomly against the side of pontoons in each marina. Due to the relatively limited area available for sampling, a note of the position of each quadrat was taken to avoid overlapping quadrat samples during the study. All *Undaria* recruits (Type 0 and Type 1) were removed and enumerated (identification was confirmed as above). To allow for comparison with removal patches the density of *Undaria* recruits per $0.16\,\mathrm{m}^2$ was calculated to the nearest whole plant.

2.5. Data analysis

Generalized Additive Mixed Models (GAMMs) were used to examine the effect of differing removal treatments on the temporal patterns and magnitude of *Undaria* recruitment at each marina separately. A GAMM is a non-linear regression technique whereby the response variable is modelled with non-parametric smooth functions, or "splines" (Wood 2004, 2006). GAMMs were applied using the *gam* command from the *mgcv* package in R 3.2.2 (Wood, 2004; Wood, 2011; R Core Team, 2015). The number of recruits was modelled as a function of "Treatment" (categorical; 4 levels: selective, non-selective, autumn clean,

spring clean), "month" (continuous; 1–12) and "duration" (continuous; number of months the removal has been running: 1-18). The value of "duration" at each sampling event differed for the autumn cleaning treatment when compared to all other treatments, as the initial removal occurred in September 2016, whereas all other treatments were initiated in March 2016. Individual patch ID (16 levels) was also applied as a random factor to account for the repeated measure nature of this study. As the response variable is count data, all models were fitted using a Negative Binomial error distribution with a log link function, due to overdispersion from the Poisson distribution (Wood, 2011). The smoothing functions for the two continuous predictor variables were estimated by cubic regression splines (Wood 2004, 2006). The factor of month was defined with a cyclic cubic spline, taking into account its cyclical nature, allowing no discontinuity between January (1) and December (12). Appropriate smoothness for each applicable model term was estimated using Maximum Likelihood (ML) (Wood, 2011). Interactions between Treatment and the two continuous predictor variables were included within the initial models. Significance of the interaction terms was assessed using a Chi-Square test on the ML scores between models containing and excluding each interaction term; which was carried out using the compareML function from the itsadug package (van Rij et al., 2017). Where no significant difference was recorded between the two models, Akaike information criterion (AIC) and adjusted R2 values were used to identify whether an interaction term should be retained in the optimal model. Model validation was carried out using the gam.check function from the mgcv package (Wood, 2017); diagnostic plots were evaluated and the basis dimensions used for smooth terms were checked to be adequate using k-index tests (Wood, 2017). Overall parametric differences between Treatments were assessed using Wald Tests, with the wald_gam function from the itsadug package (van Rij et al., 2017). Variation in the influence of duration and month on different treatments was assessed graphically using the plot.gam function from the mgcv package (Wood, 2017).

To assess differences in recruitment patterns between removal treatments and unmanipulated areas, negative binomial generalized linear models (nbGLMs) were constructed for unmanipulated data and each removal treatment separately. Only those timepoints when both removal and unmanipulated data were collected were used in this analysis. Each nbGLM modelled the number of recruits as a function of "Removal" (categorical; 2 levels: unmanipulated and one of the four removal treatments), "Date" (categorical; 6 levels for all treatments except autumn removal – 4 levels), and their interaction. Testing for significant pairwise differences between removal treatments at each sampling point was carried out by releveling the Date factor within nbGLMs. All nbGLMs were carried out using the glm.nb command from the MASS package (Venables and Ripley, 2002).

Mapping was carried out within ArcMap 10.3.1 (Fig. 1). All statistics were carried out in R 3.2.2 (R Core Team, 2015). The *dplyr* package (Wickham and Francois, 2015) was used for data manipulation and all graphs were created using *ggplot2* (Wickham, 2009) or base R (R Core Team, 2015).

3. Results

During the experiment, a total of 2138 and 368 *Undaria* recruits were removed from Marina 1 and Marina 2, respectively. The highest number of recruits from a single removal patch was 151 inds. $0.16\,\mathrm{m}^{-2}$, recorded in April 2016 within a non-selective removal treatment in Marina 1. Most recruits were Type 0 plants, with 75% of sampled individuals being classed as this developmental stage (Fig. S3). The average lamina length of recruits was $8.0\,\mathrm{cm}$ (\pm 7.5 SD) and ranged from 0.4 to 49.7 cm (Fig. S4). Growth and development of recruits was fastest in late spring and summer, with larger recruits and the majority of Type 1 plants being found between April and August (Fig. S3, Fig. S4).

Across all treatments and both marinas there were only 28 out of

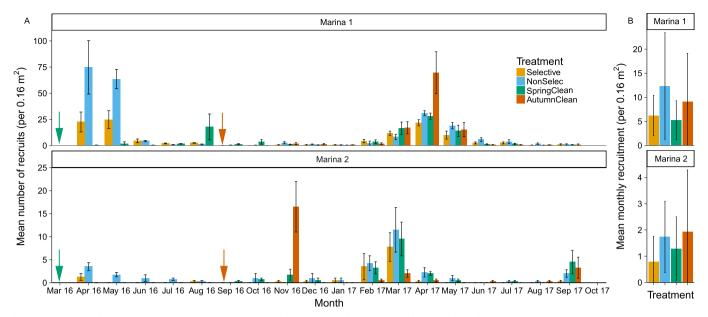


Fig. 3. (A) Mean number of *Undaria pinnatifida* recruits (± standard error) found at each monthly removal for the four treatments at each marina separately. Arrows indicate when each treatment was initiated: green = selective, non-selective and spring cleaning, orange = autumn cleaning. (B) Mean monthly recruitment (± standard error) across the study period within each removal treatment. (For interpretation of the references to colour in this figure legend, the reader is referred to the Web version of this article.)

132 occasions where no recruits were found in a monthly removal treatment, highlighting the limited success of the experimental removals. In general, most of the recruits were found in late winter and spring, with peak recruitment in Marina 1 from March-May, and a slightly earlier peak in recruitment at Marina 2 from Feb-April (Fig. 3). Mean monthly recruitment across the study period was highly variable among treatments, however the non-selective removal and autumn cleaning treatment generally had higher recruitment than the selective removal and spring cleaning treatments at both marinas (Fig. 3). At the start of the experiment (Apr-Jul 16) non-selective removal had the highest recruitment of all four treatments at both sites (Fig. 3). In contrast, cleaning in the spring led to the lowest recruitment. Towards the latter part of the experiment (Jan-Sept 17) recruitment patterns within non-selective, selective and spring removal treatments became more similar. There were, however, more distinct recruitment patterns in the autumn cleaning treatments. Cleaning treatments resulted in distinct peaks outside of the main recruitment periods, with high recruitment from the spring cleaning treatment in Marina 1 in Aug 2016, and from the autumn cleaning treatment in Marina 2 in Nov 2016

GAMMs indicated a significant effect of Treatment, Duration and Month on recruitment at both marinas (Table 1). There was a significant interaction between Duration and Treatment shown by better model fit with inclusion of the interaction term at both marinas (Marina $1-\chi^2_{(6)}=28.58$, p<0.001; Marina $2-\chi^2_{(6)}=10.40$, p=0.002). The interaction term between Month and Treatment was also included in the optimal model for both marinas with significantly better model fit with its inclusion at Marina 2 ($\chi^2_{(3)}=6.25$, p=0.006); and although the Chi-sq test showed no significant difference at Marina 1, inclusion of the interaction term led to lower AIC score and higher adjusted R^2 (without interaction AIC = 1181, $R^2=0.60$, with interaction AIC = 1178, $R^2=0.68$).

Overall parametric differences between treatments were found at both marinas. Recruitment in the non-selective removal treatment was significantly higher than both the selective and spring clean removal treatments at both marinas; while at Marina 2 recruitment in the autumn clean treatment was significantly higher than both the selective and spring clean treatments (Table 2).

Duration of the monthly removal (i.e. the number of months for

which the removal had been maintained) had a significant effect on recruitment within only a few treatments (Table 1). The spring cleaning treatment had a significant relationship with duration at both marinas, as recruitment was reduced after the initial cleaning treatment and generally increased over time, although recruitment did decline towards to end of experiment at Marina 1 (Fig. 4). Similarly, recruitment within the autumn cleaning treatment at Marina 2 was reduced due to the initial cleaning but then increased over time (Fig. 4). Duration was also significantly related to recruitment in the non-selective removal treatment at Marina 1, with recruitment decreasing slightly towards the middle of the experiment but then increasing towards the end.

At both marinas there were strong temporal patterns with month of the year significantly related to recruitment in all treatments, with each having a distinct monthly pattern (Table 1). At Marina 1, the selective removal treatment had a unimodal recruitment pattern, with peak recruitment in April and minimum recruitment in October–November (Fig. 4). The non-selective treatment had more consistent recruitment throughout the year with comparatively higher recruitment from September–December. The cleaning treatments both had distinct bimodal recruitment patterns, with a secondary peak in August and November for the spring and autumn treatments respectively (Fig. 4). Although different monthly patterns were found at Marina 2 (Fig. 4), there was a similar effect of treatment. The non-selective treatment led to more sustained recruitment than the selective removal, and both of the cleaning treatments induced distinct bimodal recruitment patterns (Fig. 4).

Variability in recruitment patterns between unmanipulated areas and the removal patches differed between treatments and time points (Fig. 5) as shown by significant Date-Treatment interactions within all pairwise comparisons (Table 3). The selective removal treatment had relatively lower recruitment compared to unmanipulated areas, with less recruits found at each sampling point except September 2017 at Marina 1 (Fig. 5). The patterns with all other treatments were less clear at both marinas; at some sampling points removal treatments had higher recruitment than in the unmanipulated areas but at other time points recruitment was comparably lower (Fig. 5). Recruitment into non-selective removals was higher than into unmanipulated areas in 6 out of the 12 contrasts, and lower in 5; spring cleaning was higher in 6 and lower in 6; and autumn was higher in 3 and lower in 5 (Fig. 5).

Table 1
Summary of results from generalized additive mixed models predicting number of *Undaira pinnatifida* recruits within each removal treatment at each marina separately. The results from Wald like tests for each coefficient are shown with relative degrees of freedom (df), effective degrees of freedom (edf), chi-square value (X^2) and p-values (p).

Model Terms	Marina 1		Marina 2	Marina 2				
Parametric terms	df	X^2	p	df	X^2	p		
Treatment	3.00	8.03	0.046	3.00	16.53	< 0.001		
Smooth terms	edf	X^2	p	edf	X^2	p		
s (Month):TreatmentSelective	4.35	117.58	< 0.001	4.41	47.24	< 0.001		
s (Month):TreatmentNonSelec	5.18	62.01	< 0.001	4.03	16.84	< 0.001		
s (Month):TreatmentSpring	5.88	32.66	< 0.001	5.29	48.90	< 0.001		
s (Month):TreatmentAutumn	5.34	135.78	< 0.001	6.66	60.02	< 0.001		
s (Duration):TreatmentSelective	1.00	1.49	0.222	1.00	0.46	0.496		
s (Duration):TreatmentNonSelec	2.21	7.21	0.039	3.13	3.52	0.539		
s (Duration):TreatmentSpring	2.99	34.35	< 0.001	1.00	14.59	< 0.001		
s (Duration):TreatmentAutumn	1.00	1.34	0.248	1.00	11.04	< 0.001		
s (Plot)	< 0.01	0.00	0.544	7.41	23.78	< 0.001		

4. Discussion

4.1. Efficacy of removal treatments

The current study highlights why the management of *Undaria* populations in invaded regions is logistically challenging and often unsuccessful. *Undaria* recruits may be present throughout the year, can be hard to identify and have temporally plastic recruitment patterns which can be altered by removal treatments. *Undaria* also recruits in extremely high densities onto artificial substrates following significant interventions such as monthly removals. This study should allow better decisions to be made on future management attempts, as our results suggest that the potential to limit *Undaria* recruitment is likely to be very low at sites with established populations and high propagule pressure. However, where there are new incursions, certain removal methods may have some potential to limit *Undaria* populations in artificial habitats.

Of the four removal treatments used in this study the non-selective removal was the least effective. Overall parametric differences indicated higher recruitment within this treatment when compared to spring clean and selective removal treatments at both marinas. Moreover, non-selective removal did not result in consistent reductions in recruitment in comparison to adjacent unmanipulated areas. It also induced more sustained and temporally consistent recruitment of *Undaria* throughout the year, and recruitment intensity did not decline during the duration of the experiment. This pattern was likely driven by the opportunistic life-history traits of *Undaria*, which enable it to take advantage of reduced competition resulting from the non-selective removal of all macroalgae (Valentine and Johnson, 2003; Edgar et al., 2004). This has been shown in previous studies, where a positive recruitment response of *Undaria* was recorded following diminished

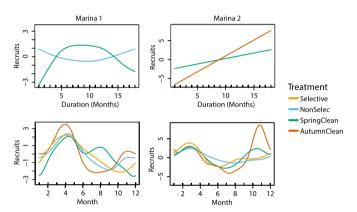


Fig. 4. Regression splines indicating the effect of duration of the removal treatments (cubic) and month of the year (cyclic) on recruitment of *Undaria pinnatifida* at each marina. Only those smoothing splines which were statistically significant are plotted.

interspecific competition from co-existing macroalgae. (Valentine and Johnson, 2003; Edgar et al., 2004; South and Thomsen, 2016; De Leij et al., 2017). A non-selective removal method would be easier to implement across wider spatial scales, due to the lack of need for identification skills, time and effort to search for *Undaria*, and the relatively simple logistics involved with mechanically trimming back fouling from pontoons. However, due to the limited success in reducing *Undaria* recruitment intensity in this study, it is unlikely to be a viable control option and may even promote recruitment and ultimately enhance population density.

Although full cleaning of the pontoon surface led to significant short-term reductions in recruitment, recruitment generally increased

Table 2 Post-hoc comparison of pairwise intercept differences between removal factors from GAMMs at each marina separately. Wald like tests compare parametric components only, without considering smooth terms. Parametric coefficient estimates are shown (with the Selective treatment as the intercept level), with pairwise chi-square value (χ^2) and p-values (p). Degrees of freedom are always equal to 1 due to pairwise testing. Significant pairwise differences shown in bold ($\alpha < 0.05$).

Treatment	Marina 1	Marina 1								Marina 2						
	Estimate	Selective		Non-selec		Spring		Estimate	Selective		Non-selec		Spring			
		χ^2	p	χ^2	p	χ^2	p		χ^2	p	χ^2	p	χ^2	p		
Selective Non-selec Spring Autumn	0.830 0.405 - 0.088 0.173	4.35 0.20 0.23	0.037 0.657 0.629	7.01 0.44	0.008 0.509	0.55	0.460	-1.938 1.770 0.295 2.195	9.54 0.18 8.90	0.002 0.670 0.003	6.86 0.48	0.009 0.490	6.81	0.009		

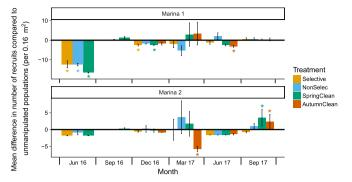


Fig. 5. Comparison of *Undaria pinnatifida* recruitment between unmanipulated areas and removal treatments. Mean difference in number of recruits between unmanipulated areas and removal treatments (± standard error) is shown for 6 time points where both unmanipulated and removal recruitment was measured (data for autumn treatment for 4 time points only – Dec 16 onwards). Asterisks indicate significant pairwise differences between a given treatment and unmanipulated areas at each sampling point.

over the time-course of the experiment. Both autumn and spring cleaning treatments led to short-term reductions in recruitment, with reductions particularly apparent for the spring cleaning treatment which was applied immediately prior to the peak recruitment period of Undaria. This short-term reduction was evident at both marinas when compared to recruitment in other removal treatments in April-July 2016, and to unmanipulated areas in June 2016. This reduction is probably due to removal of the microscopic 'seed-bank' of Undaria gametophytes during rigorous cleaning of the pontoon surface (Schiel and Thompson, 2012; Forrest and Hopkins, 2013; Morelissen et al., 2016). Similar short-term reductions in Undaria abundance have been seen in previous studies that used heavy abrasion to clear experimental patches of artificial or natural substrates (Curiel et al., 2001; Thompson and Schiel, 2012; Morelissen et al., 2016). Although cleaning of pontoons using highly abrasive methods before peak recruitment periods of Undaria may be viable in reducing abundance in the short term, cleaning treatments also induced a change in Undaria recruitment dynamics. As confirmed by this study, Undaria has the potential to recruit throughout the year in the UK and northeast Atlantic (Castric-Fey et al., 1999a; James et al., 2015; Murphy et al., 2016), however the majority of recruitment generally occurs in late winter through to early spring (Fletcher and Farrell, 1999; Minchin and Nunn, 2014; Murphy et al., 2017). The cleaning treatments altered this typical recruitment pattern by inducing bimodal rather than unimodal patterns, with notable recruitment pulses in late autumn as well as spring. While low levels of recruitment were observed for 1–2 months following cleaning in some cases, additional peaks in recruitment occurred 2-6 months after the treatments were initiated. If the cleaning methods used in this study effectively removed all gametophytes from the pontoon surface, the

observable sporophyte recruits must have originated from recently settled spores. Accelerated development of *Undaria* spores to sporophytes may be viable in as little as 15–20 days (Pang and Wu, 1996; Thornber et al., 2004; Choi et al., 2005), and our study suggests that development of sporophytes may occur within this time frame in marina environments. Even so, our results suggest that maturation of spores to sporophytes in high densities is likely to occur over a greater time frame of 2–6 months.

The plastic recruitment dynamics recorded from the cleaning treatments in this study would render long-term control methods more challenging to design, perhaps requiring frequent pontoon cleaning to significantly limit the population in the long term. The complete cleaning of pontoon surfaces will also impact a wide range of other native and non-native fouling species, and would also require considerable expenditure and effort. Such disturbance may have unintended consequences in facilitating other INNS which can establish on marina pontoons (e.g. Didemnum vexillum, Bugula neritina, Styela clava) (Britton-Simmons and Abbott, 2008; Bishop et al., 2015); while disturbance to native species may reduce ecosystem services provided by the fouling assemblages on pontoons including nutrient uptake and biofiltration by sessile invertebrates (Russell et al., 1983; Allen et al., 1992). Whether such a treatment would be logistically achievable, have net benefit, and be successful in limiting Undaria populations on a wider scale, requires further investigation.

There was no consistent reduction in recruitment from selective removal of *Undaria*, however there was evidence that this treatment was relatively successful in limiting recruitment. Any significant pairwise parametric differences between other treatments indicated lower recruitment in the selective removal treatment. Recruit density was also generally lower in selective removal treatments when compared to unmanipulated areas and the treatment did not induce deviation from typical annual recruitment patterns. This removal method would require less physical effort than other methods used in this study; although more time would be needed to search pontoon surfaces for Undaria recruits and some taxonomic training and expertise would be necessary. Intuitively, this method would reduce overall Undaria population density in the long term, by removing individuals before they reach reproductive maturity and thereby reducing localised propagule pressure. However, it is unlikely to lead to local eradication as some individuals will inevitably be missed and the microscopic gametophyte stage is not targeted within the management action. Indeed, this has been demonstrated in Australasia, where long term removals led to declines in Undaria population density, but not eradication, with localised reductions in population density being rapidly reversed following cessation of management actions (Hewitt et al., 2005; Forrest and Hopkins, 2013).

Table 3 Sequential likelihood ratio tests for Negative Binomial generalized linear models comparing each removal treatment to unmanipulated recruitment data for each marina separately. Chi-square value (χ^2) and p-values (p) are given for each coefficient - "Removal" (difference between removal treatment and unmanipulated), "Date", and their interaction ("Removal*Date").

Coefficient	Selective			Non-s	Non-selec			Spring			Autumn		
	df	X^2	p	df	X^2	p	df	X^2	p	df	X^2	p	
Marina 1													
Removal	1	12.86	< 0.001	1	12.41	< 0.001	1	11.96	< 0.001	1	0.07	0.793	
Date	5	247.08	< 0.001	5	230.50	< 0.001	5	219.19	< 0.001	3	105.94	< 0.001	
Removal*Date	5	12.00	0.035	5	16.38	0.006	5	54.44	< 0.001	3	9.53	0.023	
Marina 2													
Removal	1	4.64	0.031	1	0.81	0.367	1	0.42	0.518	1	7.51	0.006	
Date	5	173.37	< 0.001	5	155.85	< 0.001	5	141.62	< 0.001	3	61.34	< 0.001	
Removal*Date	5	17.06	0.004	5	13.17	0.021	5	33.06	< 0.001	3	20.67	< 0.001	

Marine Environmental Research xxx (xxxx) xxx-xxx

G. Epstein et al.

4.2. Spatial and temporal context

Our study was carried out at two marinas only 1.5 km apart, yet considerable differences in Undaria recruitment dynamics were observed between sites. Although the overall effects of removal treatments were similar between both marinas, each had temporally distinct peak recruit periods, highly disparate recruit densities and different temporal recruitment patterns. Temperature is often considered as a key factor influencing Undaria recruitment patterns (Saito, 1975; Floc'h et al., 1991; Gao et al., 2013; James and Shears, 2016a; Murphy et al., 2017), but thermal regimes were similar across sites. Disparity in population dynamics between nearby sites has been observed in previous studies. including those conducted within marinas and on natural reef habitats (Schiel and Thompson, 2012; James and Shears, 2016a). The population dynamics of Undaria may be influenced by a variety of factors including light, temperature, salinity, depth, exposure, nutrients and competition (Russell et al., 2008; Gao et al., 2013; Watanabe et al., 2014; Epstein and Smale, 2017b; South et al., 2017). More research is needed to examine how population dynamics of INNS vary between sites and habitats, and how spatial variability may influence both ecological impacts and potential management approaches.

Although data was not collected on the composition of co-occurring macroalgae in different treatments or background populations, the community was dominated by a mixture of filamentous and foliose reds, filamentous browns, and seasonal pulses of foliose green algae, interspersed by low numbers of the native kelps *Saccharina latissima* and *Saccorhiza polyschides*. Variation in co-occurring species between plots may have influenced recruitment dynamics both within treatments, and between treatments and background populations. Even so, experimentation was conducted over a relatively small area of pontoon surface which did not vary greatly in its algal community (Epstein pers. obs.). As no significant difference in *Undaria* abundance was detected at either marina at the start of the experiment it would seem evident that any variation in co-occurring community did not exert a strong influence on *Undaria* populations before the manipulations commenced.

It should be noted that the treatments examined here were implemented over relatively small sections of pontoons and over a fixed period of time. Larger scale, or longer-term, management actions may have differing results, such as if *Undaria* was to be removed from an entire site or marina. Multi-factorial experimental manipulations are, however, useful tools for gathering quantitative evidence to support the prioritisation and design of management measures for marine INNS. Implementing a similar experiment at a marina-wide scale would be extremely challenging, requiring replicate marinas and treatments. The data gathered from this small-scale experimental manipulation should aid in the design and prioritisation of future management.

Within marinas Undaria is predominantly recorded attached to the sides of floating pontoons, where relatively high light availability and large areas of available substrate may favour recruitment, development and growth. However, fully implemented management measures would need to be carried out over a much wider scale in terms of depth range and habitat type in order to successfully exclude, or significantly limit the density and spatial extent of *Undaria* populations. This may include the entirety of pontoon surfaces, wave-walls, boat hulls, pontoon struts, nearby rocky reefs and even hard substrates on the sea floor below marina structures. Management actions would also need to be sustained over a longer time period than was carried out in this study, as shown by the limited temporal effect and results from previous management attempts in other regions (Hewitt et al., 2005; Forrest and Hopkins, 2013; Crockett et al., 2017). Direct targeted management would also have to be accompanied by stringent biosecurity to avoid further introductions from other invaded ports and marinas. Our experiment was also conducted within one region of the UK, in two marinas of similar design and construction. It is possible that in other regions, or habitat types, the population dynamics and effects of removal treatments may differ. Nonetheless, the results of this study are likely to be applicable to many other situations and will be of importance in informing future management actions.

4.3. Future perspectives for management

In the UK, Undaria has been present since at least 1994 and although it has been recorded across many regions, it is still largely constrained to artificial habitats, specifically ports and marinas (Epstein and Smale, 2017a). As a priority species designated under the Marine Strategy Framework Directive in the UK (Stebbing et al., 2015), it is necessary to consider the efficacy and feasibility of actions to control its spread. As marinas are considered hotspots of introductions and strongholds of population growth, there may be opportunities to reduce its spread to nearby natural habitats by managing source populations in artificial habitats (Epstein and Smale, 2017a). Marinas can also act as steppingstones to the Undaria invasion, with fouling on hulls of commercial and recreational vessels leading to its spread to uninvaded ports and marinas (Fletcher and Farrell, 1999; Russell et al., 2008; Dellatorre et al., 2014; Zabin, 2014; Kaplanis et al., 2016). Reducing the size of Undaria populations in invaded marinas may therefore, also reduce the probability of its transport to new sites or regions. Where Undaria has been established for many years and can be found in high abundance on both artificial and natural substrates, such as within Plymouth Sound, it seems that there will be very low likelihood of successful management. However, this study should inform the design of future management measures for Undaria, particularly when it is first recorded in newlyinvaded locations and where controlling population expansion in artificial habitats may reduce its spread to natural habitats or artificial habitats in uninvaded regions (Zabin, 2014; Epstein and Smale, 2017a). We must be cautious however, as where previous management has been implemented, there has been some success in limiting or excluding Undaria in isolated environments; however, most management attempts have led to reintroduction and wider-scale spread, with localised reductions in population density being quickly reversed (Wotton et al., 2004; Hewitt et al., 2005; Thompson and Schiel, 2012; Forrest and Hopkins, 2013; Crockett et al., 2017). Overall we suggest that cleaning of pontoons prior to main recruitment periods, and selective removal of Undaria before maturity, may have some potential to reduce recruit density in newly-invaded locations and therefore overall abundance and propagule pressure influencing adjacent habitats. As previously stated, any direct management measure will have to be accompanied by carefully designed and stringent biosecurity measures to avoid re-introductions and further spread.

It is highly probable that Undaria will continue to expand its range across temperate regions of the world, which will present opportunities to test the efficacy of management measures across wider spatial scales and varying ecological contexts. Experimental removal studies, such as this, may be a useful tool for management prioritisation of other INNS, particularly in the marine environment where large-scale species control experiments are generally lacking and difficult to undertake. Further research on the management of marine INNS is needed, including testing small and large-scale experimental removal or exclusion measures, to better quantify management feasibility and aid in designing management prioritisation frameworks. Difficult decisions will have to be made on what management is prioritised and implemented, and in which situations and circumstances the presence of an INNS is accepted (Bonanno, 2016; Epstein, 2017). There may be challenging trade-offs of impacts on biodiversity against ecosystem services that INNS provide (Davis et al., 2011; Epstein, 2017).

Conflict of interest

The authors declare that they have no conflict of interest.

Acknowledgements

G.E. is funded through the National Environmental Research Council (NERC) Doctoral Training Partnership SPITFIRE (NE/L002531/1), administered through Southampton University. D.A.S. is supported by an Independent Research Fellowship awarded by the Natural Environment Research Council of the UK (NE/K008439/1). SJH is supported by a Lankester Fellowship of the Marine Biological Association and was supported by sabbatical leave from the Faculty of Natural and Environmental Sciences of the University of Southampton. We would like to thank Chris Wood, Harry Teagle, Albert Pessarrodona and Martina Mulas for their support during various parts of this study. We would also like to thank 3 anonymous reviewers for their constructive comments which greatly improved the quality of this manuscript.

Appendix A. Supplementary data

Supplementary data related to this article can be found at http://dx.doi.org/10.1016/j.marenvres.2018.06.022.

References

- Allen, J.R., Hawkins, S.J., Russell, G.R., White, K.N., 1992. Eutrophication and urban renewal: problems and perspectives for the management of disused docks A2-Vollenweider, R.A. In: Marchetti, R., Viviani, R. (Eds.), Marine Coastal Eutrophication. Elsevier, Amsterdam, pp. 1283–1295.
- Anderson, L.W.J., 2007. Control of invasive seaweeds. Bot. Mar. 50, 418–437. http://dx.doi.org/10.1515/bot.2007.045.
- Bax, N., Carlton, J.T., Mathews-Amos, A., Haedrich, R.L., Howarth, F.G., Purcell, J.E., Rieser, A., Gray, A., 2001. The control of biological invasions in the world's oceans. Conserv. Biol. 15, 1234–1246. http://dx.doi.org/10.1046/j.1523-1739.2001.
- Bax, N., Williamson, A., Aguero, M., Gonzalez, E., Geeves, W., 2003. Marine invasive alien species: a threat to global biodiversity. Mar. Pol. 27, 313–323. http://dx.doi. org/10.1016/s0308-597x(03)00041-1.
- Beric, B., MacIsaac, H.J., 2015. Determinants of rapid response success for alien invasive species in aquatic ecosystems. Biol. Invasions 17, 3327–3335. http://dx.doi.org/10. 1007/s10530-015-0959-3.
- Bishop, J., Wood, C., Yunnie, A., Griffiths, C., 2015. Unheralded arrivals: non-native sessile invertebrates in marinas on the English coast. Aquat. Invasions 10, 249–264. http://dx.doi.org/10.3391/ai.2015.10.3.01.
- Bonanno, G., 2016. Alien species: to remove or not to remove? That is the question. Environ. Sci. Pol. 59, 67–73. http://dx.doi.org/10.1016/j.envsci.2016.02.011.
- Booy, O., Mill, A.C., Roy, H.E., Hiley, A., Moore, N., Robertson, P., Baker, S., Brazier, M., Bue, M., Bullock, R., Campbell, S., Eyre, D., Foster, J., Hatton-Ellis, M., Long, J., Macadam, C., Morrison-Bell, C., Mumford, J., Newman, J., Parrott, D., Payne, R., Renals, T., Rodgers, E., Spencer, M., Stebbing, P., Sutton-Croft, M., Walker, K.J., Ward, A., Whittaker, S., Wyn, G., 2017. Risk management to prioritise the eradication of new and emerging invasive non-native species. Biol. Invasions 1–17. http://dx.doi.org/10.1007/s10530-017-1451-z.
- Britton-Simmons, K.H., Abbott, K.C., 2008. Short- and long-term effects of disturbance and propagule pressure on a biological invasion. J. Ecol. 96, 68–77. http://dx.doi.org/10.1111/j.1365-2745.2007.01319.x.
- Burrows, M.T., 2012. Influences of wave fetch, tidal flow and ocean colour on subtidal rocky communities. Mar. Ecol. Prog. Ser. 445, 193–207. http://dx.doi.org/10.3354/ meps09422.
- Casas, G.N., Piriz, M.L., Parodi, E.R., 2008. Population features of the invasive kelp *Undaria pinnatifida* (Phaeophyceae: Laminariales) in Nuevo Gulf (Patagonia, Argentina). J. Mar. Biol. Assoc. U. K. 88, 21–28. http://dx.doi.org/10.1017/s0025315408000246.
- Castric-Fey, A., Beaupoil, C., Bouchain, J., Pradier, E., L'Hardy-Halos, M.T., 1999a. The introduced alga *Undaria pinnatifida* (Laminariales, alariaceae) in the rocky shore ecosystem of the St Malo area: growth rate and longevity of the sporophyte. Bot. Mar. 42, 82–96
- Castric-Fey, A., Beaupoil, C., Bouchain, J., Pradier, E., L'Hardy-Halos, M.T., 1999b. The introduced alga *Undaria pinnatifida* (Laminariales, Alariaceae) in the rocky shore ecosystem of the St Malo area: morphology and growth of the sporophyte. Bot. Mar. 42, 71–82. http://dx.doi.org/10.1515/bot.1999.010.
- Choi, H.G., Kim, Y.S., Lee, S.J., Nam, K.W., 2007. Growth and reproductive patterns of *Undaria pinnatifida* sporophytes in a cultivation farm in Busan, Korea. J. Appl. Phycol. 19, 131–138. http://dx.doi.org/10.1007/s10811-006-9119-6.
- Choi, H.G., Young, S.K., Soon, J.L., Eun, J.P., Ki, W.N., 2005. Effects of daylength, irradiance and settlement density on the growth and reproduction of *Undaria pinnatifida* gametophytes. J. Appl. Phycol. 17, 423–430. http://dx.doi.org/10.1007/s10811-005-0432-2.
- Corbin, J.D., Wolford, M., Zummerman, C.L., Quirion, B., 2017. Assessing feasibility in invasive plant management: a retrospective analysis of garlic mustard (*Alliaria petiolata*) control. Restor. Ecol. 25, S170–S177. http://dx.doi.org/10.1111/rec.12429/

suppinfo

- Courtois, P., Figuieres, C., Mulier, C., Weill, J., 2018. A cost–benefit approach for Prioritizing invasive species. Ecol. Econ. 146, 607–620. http://dx.doi.org/10.1016/j.ecolecon.2017.11.037.
- Coutts, A.D.M., Forrest, B.M., 2007. Development and application of tools for incursion response: lessons learned from the management of the fouling pest *Didemnum vexillum*. J. Exp. Mar. Biol. Ecol. 342, 154–162. http://dx.doi.org/10.1016/j.jembe. 2006.10.042
- Cremades, J., Freire, O., Peteiro, C., 2006. Biología, distribución e integración del alga alóctona *Undaria pinnatifida* (Laminariales, Phaeophyta) en las comunidades bentónicas de las costas de Galicia (NW de la Península Ibérica). An. del Jardín Botánico Madr. 63, 169–187.
- Critchley, A.T., Farnham, W.F., Morrell, S.L., 1986. An account of the attempted control of an introduced marine alga, *Sargassum muticum*, in Southern England. Biol. Conserv. 35, 313–332. http://dx.doi.org/10.1016/0006-3207(86)90092-3.
- Crockett, P., Johnson, K., Brenker, M., Ierodiaconou, D., Carnell, P., 2017. Undaria Pinnatifida in Port Phillip Bay Marine Sanctuaries: Removal Strategies and Interactions with the Native Algal canopy. Parks Victoria Technical Series, Parks Victoria, Melbourne No. 113.
- Curiel, D., Guidetti, P., Bellemo, G., Scattolin, M., Marzocchi, M., 2001. The introduced alga *Undaria pinnatifida* (Laminariales, Alariaceae) in the lagoon of Venice. Hydrobiologia 477, 209–219. http://dx.doi.org/10.1023/a:1021094008569.
- Davis, M.A., Chew, M.K., Hobbs, R.J., Lugo, A.E., Ewel, J.J., Vermeij, G.J., Brown, J.H., Rosenzweig, M.L., Gardener, M.R., Carroll, S.P., Thompson, K., Pickett, S.T.A., Stromberg, J.C., Tredici, P.D., Suding, K.N., Ehrenfeld, J.G., Philip Grime, J., Mascaro, J., Briggs, J.C., 2011. Don't judge species on their origins. Nature 474, 153–154. http://dx.doi.org/10.1038/474153a.
- De Leij, R., Epstein, G., Brown, M.P., Smale, D.A., 2017. The influence of native macroalgal canopies on the distribution and abundance of the non-native kelp *Undaria* pinnatifida in natural reef habitats. Mar. Biol. 164. http://dx.doi.org/10.1007/ s00227-017-3183-0.
- Dellatorre, F.G., Amoroso, R., Saravia, J., Orensanz, J.M., 2014. Rapid expansion and potential range of the invasive kelp *Undaria pinnatifida* in the Southwest Atlantic. Aquat. Invasions 9, 467–478. http://dx.doi.org/10.3391/ai.2014.9.4.05.
- Drew, H.G., 1910. The reproduction and early development of Laminaria digitata and Laminaria saccharina. Ann. Bot. 24, 177–189.
- Early, R., Bradley, B.A., Dukes, J.S., Lawler, J.J., Olden, J.D., Blumenthal, D.M., Gonzalez, P., Grosholz, E.D., Ibañez, I., Miller, L.P., Sorte, C.J.B., Tatem, A.J., 2016. Global threats from invasive alien species in the twenty-first century and national response capacities. Nat. Commun. 7. http://dx.doi.org/10.1038/ncomms12485.
- Edgar, G.J., Barrett, N.S., Morton, A.J., Samson, C.R., 2004. Effects of algal canopy clearance on plant, fish and macroinvertebrate communities on eastern Tasmanian reefs. J. Exp. Mar. Biol. Ecol. 312, 67–87. http://dx.doi.org/10.1016/j.jembe.2004. 06.005.
- Epstein, G., 2017. Invasive alien species management: a Personal impasse. Front. Environ. Sci. 5, 68. http://dx.doi.org/10.3389/fenvs.2017.00068.
- Epstein, G., Smale, D.A., 2017a. Environmental and ecological factors influencing the spillover of the non-native kelp, *Undaria pinnatifida*, from marinas into natural rocky reef communities. Biol. Invasions 20, 1049–1072. http://dx.doi.org/10.1007/ s10530-017-1610-2.
- Epstein, G., Smale, D.A., 2017b. Undaria pinnatifida: a case study to highlight challenges in marine invasion ecology and management. Ecol. Evol. 7, 8624–8642. http://dx. doi.org/10.1002/ece3.3430.
- EU, 2014. The Prevention and Management of the Introduction and Spread of Invasive Alien Species, vol. 317. pp. 35–55 Regulation (EU) No 1143/2014 of the European parliament and of the council.
- Federal Register, 2016. Safeguarding the Nation from the Impacts of Invasive Species, vol. 81. pp. 88609–88614 Executive Order 13751 of December 5, 2016.
- Fletcher, R.L., Farrell, P., 1999. Introduced brown algae in the north east Atlantic, with particular respect to *Undaria pinnatifida* (Harvey) Suringar. Helgol. Meeresunters. 52, 259–275. http://dx.doi.org/10.1007/bf02908901.
- Fletcher, R.L., Manfredi, C., 1995. The occurrence of *Undaria pinnatifida* (Phaeophyceae, Laminariales) on the south coast of England. Bot. Mar. 38, 355–358. http://dx.doi.org/10.1515/botm.1995.38.1-6.355.
- Floc'h, J.Y., Pajot, R., Mouret, V., 1996. Undaria pinnatifida (Laminariales, Phaeophyta) 12 years after its introduction into the Atlantic ocean. Hydrobiologia 217–222. http://dx.doi.org/10.1007/bf00047810. 326/327.
- Floc'h, J.Y., Pajot, R., Wallentinus, I., 1991. The Japanese brown alga *Undaria pinnatifida* on the coast of France and its possible establishment in European waters. ICES (Int. Counc. Explor. Sea) J. Mar. Sci. 47, 379–390. http://dx.doi.org/10.1093/icesjms/47.379
- Forrest, B.M., Hopkins, G.A., 2013. Population control to mitigate the spread of marine pests: insights from management of the Asian kelp *Undaria pinnatifida* and colonial ascidian *Didemnum vexillum*. Manag. Biol. Invasions 4, 317–326. http://dx.doi.org/10.3391/mbi.2013.4.4.06.
- Gao, X., Endo, H., Taniguchi, K., Agatsuma, Y., 2013. Combined effects of seawater temperature and nutrient condition on growth and survival of juvenile sporophytes of the kelp *Undaria pinnatifida* (Laminariales; Phaeophyta) cultivated in northern Honshu, Japan. J. Appl. Phycol. 25, 269–275. http://dx.doi.org/10.1007/s10811-012-9861-x
- Glasby, T.M., Creese, R.G., Gibson, P.T., 2005. Experimental use of salt to control the invasive marine alga *Caulerpa taxifolia* in New South Wales, Australia. Biol. Conserv. 122, 573–580. http://dx.doi.org/10.1016/j.biocon.2004.09.012.
- Grulois, D., Leveque, L., Viard, F., 2011. Mosaic genetic structure and sustainable establishment of the invasive kelp *Undaria pinnatifida* within a bay (Bay of St. Malo, Brittany). Cah. Biol. Mar. 52, 485–498.

- Hewitt, C.L., Campbell, M.L., McEnnulty, F., Moore, K.M., Murfet, N.B., Robertson, B., Schaffelke, B., 2005. Efficacy of physical removal of a marine pest: the introduced kelp *Undaria pinnatifida* in a Tasmanian marine reserve. Biol. Invasions 7, 251–263. http://dx.doi.org/10.1007/s10530-004-0739-y.
- James, K., Kibele, J., Shears, N.T., 2015. Using satellite-derived sea surface temperature to predict the potential global range and phenology of the invasive kelp *Undaria* pinnatifida. Biol. Invasions 17, 3393–3408. http://dx.doi.org/10.1007/s10530-015-0965-5
- James, K., Shears, N.T., 2016a. Population ecology of the invasive kelp *Undaria pinnatifida* towards the upper extreme of its temperature range. Mar. Biol. 163. http://dx.doi. org/10.1007/s00227-016-2993-9.
- James, K., Shears, N.T., 2016b. Proliferation of the invasive kelp *Undaria pinnatifida* at aquaculture sites promotes spread to coastal reefs. Mar. Biol. 163, 1–12. http://dx.doi.org/10.1007/s00227-015-2811-9.
- Kaplanis, N.J., Harris, J.L., Smith, J.E., 2016. Distribution patterns of the non-native seaweeds Sargassum horneri (Turner) C. Agardh and Undaria pinnatifida (Harvey) Suringar on the san Diego and Pacific coast of North America. Aquat. Invasions 11, 111–124.
- Kasahara, K., 1985. On the Mucilage Canal and the Mucilage Gland in Two Species of Laminaria (Phaeophycea Laminariales), vol. 98. The Botanical Magazine, Tokyo, pp. 29–40.
- Kettenring, K.M., Adams, C.R., 2011. Lessons learned from invasive plant control experiments: a systematic review and meta-analysis. J. Appl. Ecol. 48, 970–979. http://dx.doi.org/10.1111/j.1365-2664.2011.01979.x.
- Knights, A.M., Firth, L.B., Thompson, R.C., Yunnie, A.L.E., Hiscock, K., Hawkins, S.J., 2016. Plymouth — a world harbour through the ages. Reg. Stud. Mar. Sci. 8, 297–307. http://dx.doi.org/10.1016/j.rsma.2016.02.002.
- Koh, C.H., Shin, H.C., 1990. Growth and size distribution of some large brown algae in Ohori, east coast of Korea. Hydrobiologia 204–205, 225–231. http://dx.doi.org/10. 1007/bf00040238.
- Lovell, S.J., Stone, S.F., Fernandez, L., 2006. The economic impacts of aquatic invasive species: a review of the literature. Agric. Resour. Econ. Rev. 35, 195–208. http://dx. doi.org/10.1017/s1068280500010157.
- McGeoch, M.A., Genovesi, P., Bellingham, P.J., Costello, M.J., McGrannachan, C., Sheppard, A., 2016. Prioritizing species, pathways, and sites to achieve conservation targets for biological invasion. Biol. Invasions 18, 299–314. http://dx.doi.org/10. 1007/s10530-015-1013-1.
- Minchin, D., Nunn, J., 2014. The invasive brown alga *Undaria pinnatifida* (Harvey) Suringar, 1873 (Laminariales: alariaceae), spreads northwards in Europe. BioInvasions Records 3, 57–63. http://dx.doi.org/10.3391/bir.2014.3.2.01.
- Molnar, J.L., Gamboa, R.L., Revenga, C., Spalding, M.D., 2008. Assessing the global threat of invasive species to marine biodiversity. Front. Ecol. Environ. 6, 485–492. http:// dx.doi.org/10.1890/070064.
- Morelissen, B., Dudley, B.D., Phillips, N.E., 2016. Recruitment of the invasive kelp Undaria pinnatifida does not always benefit from disturbance to native algal communities in low-intertidal habitats. Mar. Biol. 163, 241. http://dx.doi.org/10.1007/ s00227-016-3014-8.
- Murphy, J.T., Johnson, M., Viard, F., 2016. A modelling approach to explore the critical environmental parameters influencing the growth and establishment of the invasive seaweed Undaria pinnatifida in Europe. J. Theor. Biol. 396, 105–115.
- Murphy, J.T., Johnson, M.P., Viard, F., 2017. A theoretical examination of environmental effects on the life cycle schedule and range limits of the invasive seaweed *Undaria pinnatifida*. Biol. Invasions 19, 692–702. http://dx.doi.org/10.1007/s10530-016-1257.1
- NBN, 2017. National biodiversity Network Gateway. https://data.nbn.org.uk/, Accessed date: 19 January 2017.
- Panetta, F.D., Novak, S., 2015. Weed eradication feasibility: lessons of the 21st century. Weed Res. 55, 226–238. http://dx.doi.org/10.1111/wre.12136.
- Pang, S., Wu, C., 1996. Study on gametophyte vegetative growth of *Undaria pinnatifida* and its applications. Chin. J. Oceanol. Limnol. 14, 205–210. http://dx.doi.org/10. 1007/bf02850381.
- Pimentel, D., Zuniga, R., Morrison, D., 2005. Update on the environmental and economic costs associated with alien-invasive species in the United States. Ecol. Econ. 52, 273–288. http://dx.doi.org/10.1016/j.ecolecon.2004.10.002.
- Primo, C., Hewitt, C.L., Campbell, M.L., 2010. Reproductive phenology of the introduced kelp Undaria pinnatifida (Phaeophyceae, Laminariales) in port Phillip bay (Victoria, Australia). Biol. Invasions 12, 3081–3092. http://dx.doi.org/10.1007/s10530-010-0270-4
- R Core Team, 2015. R: a Language and Environment for Statistical Computing. Vienna, Austria.
- Ruiz, G.M., Carlton, J.T., Grosholz, E.D., Hines, A.H., 1997. Global invasions of marine and estuarine habitats by non-indigenous species: mechanisms, extent, and consequences. Am. Zool. 37, 621–632.
- Russell, G., Hawkins, S.J., Evans, L.C., Jones, H.D., Holmes, G.D., 1983. Restoration of a disused Dock basin as a habitat for marine Benthos and fish. J. Appl. Ecol. 20, 43–58. http://dx.doi.org/10.2307/2403375.
- Russell, L.K., Hepburn, C.D., Hurd, C.L., Stuart, M.D., 2008. The expanding range of *Undaria pinnatifida* in southern New Zealand: distribution, dispersal mechanisms and the invasion of wave-exposed environments. Biol. Invasions 10, 103–115. http://dx.doi.org/10.1007/s10530-007-9113-1.
- Saito, Y., 1975. Undaria. In: Toshida, J., Hirose, H. (Eds.), Advance of Phycology in Japan.

- VEB Gustav Fischer Verlag, The Hague, pp. 304-320.
- Schiel, D.R., Thompson, G.A., 2012. Demography and population biology of the invasive kelp *Undaria pinnatifida* on shallow reefs in southern New Zealand. J. Exp. Mar. Biol. Ecol. 434, 25–33. http://dx.doi.org/10.1016/j.jembe.2012.07.023.
- Seebens, H., Blackburn, T.M., Dyer, E.E., Genovesi, P., Hulme, P.E., Jeschke, J.M., Pagad, S., Pyšek, P., Winter, M., Arianoutsou, M., Bacher, S., Blasius, B., Brundu, G., Capinha, C., Celesti-Grapow, L., Dawson, W., Dullinger, S., Fuentes, N., Jäger, H., Kartesz, J., Kenis, M., Kreft, H., Kühn, I., Lenzner, B., Liebhold, A., Mosen, A., Moser, D., Nishino, M., Pearman, D., Pergl, J., Rabitsch, W., Rojas-Sandoval, J., Roques, A., Rorke, S., Rossinelli, S., Roy, H.E., Scalera, R., Schindler, S., Štajerová, K., Tokarska-Guzik, B., van Kleunen, M., Walker, K., Weigelt, P., Yamanaka, T., Essl, F., 2017. No saturation in the accumulation of alien species worldwide. Nat. Commun. 8, 14435. http://dx.doi.org/10.1038/ncomms14435.
- Simberloff, D., Martin, J.L., Genovesi, P., Maris, V., Wardle, D.A., Aronson, J., Courchamp, F., Galil, B., García-Berthou, E., Pascal, M., Pyšek, P., Sousa, R., Tabacchi, E., Vilà, M., 2013. Impacts of biological invasions: what's what and the way forward. Trends Ecol. Evol. 28, 58–66. http://dx.doi.org/10.1016/j.tree.2012.07.
- South, P.M., Floerl, O., Forrest, B.M., Thomsen, M.S., 2017. A review of three decades of research on the invasive kelp *Undaria pinnatifida* in Australasia: an assessment of its success, impacts and status as one of the world's worst invaders. Mar. Environ. Res. 131, 243–257. http://dx.doi.org/10.1016/j.marenvres.2017.09.015.
- South, P.M., Thomsen, M.S., 2016. The ecological role of invading *Undaria pinnatifida*: an experimental test of the driver–passenger models. Mar. Biol. 163, 175. http://dx.doi.org/10.1007/s00227-016-2948-1.
- Stebbing, P., Tidbury, H., Hill, T., 2015. Development of Priority Species Lists for Monitoring and Surveillance of marine Non-natives in the UK. Cefas contract report C6484.
- Thompson, G.A., Schiel, D.R., 2012. Resistance and facilitation by native algal communities in the invasion success of *Undaria pinnatifida*. Mar. Ecol. Prog. Ser. 468, 95–105. http://dx.doi.org/10.3354/meps09995.
- Thornber, C.S., Kinlnan, B.P., Graham, M.H., Stachowicz, J.J., 2004. Population ecology of the invasive kelp Undaria pinnatifida in California: environmental and biological controls on demography. Mar. Ecol. Prog. Ser. 268, 69–80.
- Thresher, R.E., Kuris, A.M., 2004. Options for managing invasive marine species. Biol. Invasions 6, 295–300. http://dx.doi.org/10.1023/B: BINV.0000034598.28718.2e.
- Valentine, J.P., Johnson, C.R., 2003. Establishment of the introduced kelp *Undaria pinnatifida* in Tasmania depends on disturbance to native algal assemblages. J. Exp. Mar. Biol. Ecol. 295, 63–90. http://dx.doi.org/10.1016/s0022-0981(03)00272-7.
- van Rij, J., Wieling, M., Baayen, R.H., van Rijn, H., 2017. Itsadug: Interpreting Time Series and Autocorrelated Data Using GAMMs.
- Veiga, P., Torres, A.C., Rubal, M., Troncoso, J., Sousa-Pinto, I., 2014. The invasive kelp *Undaria pinnatifida* (Laminariales, Ochrophyta) along the north coast of Portugal: distribution model versus field observations. Mar. Pollut. Bull. 84, 363–365. http://dx.doi.org/10.1016/j.marpolbul.2014.05.038.
- Veitch, C.R., Clout, M.N., Towns, D.R., 2011. Island invasives: eradication and management. In: Proceedings of the International Conference on Island Invasives. IUCN, Gland Switzerland
- Venables, W.N., Ripley, B.D., 2002. Modern Applied Statistics with S. Springer, New York, USA.
- Watanabe, Y., Nishihara, G.N., Tokunaga, S., Terada, R., 2014. The effect of irradiance and temperature responses and the phenology of a native alga, *Undaria pinnatifida* (Laminariales), at the southern limit of its natural distribution in Japan. J. Appl. Phycol. 26, 2405–2415. http://dx.doi.org/10.1007/s10811-014-0264-z.
- Wickham, H., 2009. gplot2: Elegant Graphics for Data Analysis. Springer-Verlag New York, New York, USA.
- Wickham, H., Francois, R., 2015. Dplyr: a Grammar of Data Manipulation.
- Williams, F., Eschen, R., Harris, A., Djeddour, D., Pratt, C., Shaw, R.S., Varia, S., Lamontagne-Godwin, J., Thomas, S.E., T MS, 2010. The Economic Cost of Invasive Non-native Species on Great Britain. Wallingford, UK.
- Williams, S.L., Grosholz, E.D., 2008. The invasive species challenge in estuarine and coastal environments: marrying management and science. Estuar. Coast 31, 3–20. http://dx.doi.org/10.1007/s12237-007-9031-6.
- Wood, S.N., 2004. Stable and efficient multiple smoothing parameter estimation for generalized additive models. J. Am. Stat. Assoc. 99, 673–686. http://dx.doi.org/10. 1198/016214504000000980.
- Wood, S.N., 2006. Generalized Additive Models: an Introduction with R. Chapman Hall/CRC, Florida.
- Wood, S.N., 2011. Fast stable restricted maximum likelihood and marginal likelihood estimation of semiparametric generalized linear models. J. Roy. Stat. Soc. B 73, 3–36. http://dx.doi.org/10.1111/j.1467-9868.2010.00749.x.
- Wood, S.N., 2017. Generalized Additive Models: an Introduction with R, second ed. Chapman Hall/CRC, Florida.
- Wotton, D.M., O'Brien, C., Stuart, M.D., Fergus, D.J., 2004. Eradication success down under: heat treatment of a sunken trawler to kill the invasive seaweed *Undaria pin-natifida*. Mar. Pollut. Bull. 49, 844–849. http://dx.doi.org/10.1016/j.marpolbul. 2004.05.001.
- Zabin, C., 2014. Small boats provide connectivity for nonindigenous marine species between a highly invaded international port and nearby coastal harbors. Manag. Biol. Invasions 5, 97–112. http://dx.doi.org/10.3391/mbi.2014.5.2.03.