Modiolus modiolus beds with fine hydroids and large solitary ascidians on very sheltered circalittoral mixed substrata

MarLIN – Marine Life Information Network
Marine Evidence–based Sensitivity Assessment (MarESA) Review

Dr Heidi Tillin & Dr Harvey Tyler-Walters

2018-04-07

A report from:

The Marine Life Information Network, Marine Biological Association of the United Kingdom.

Please note. This MarESA report is a dated version of the online review. Please refer to the website for the most up-to-date version [https://www.marlin.ac.uk/habitats/detail/178]. All terms and the MarESA methodology are outlined on the website (https://www.marlin.ac.uk)

This review can be cited as:


Tillin, H.M. & Tyler-Walters, H., 2018. [Modiolus modiolus] beds with fine hydroids and large solitary ascidians on very sheltered circalittoral mixed substrata. In Tyler-Walters H. and Hiscock K. (eds) *Marine Life Information Network: Biology and Sensitivity Key Information Reviews*, [on-line]. Plymouth: Marine Biological Association of the United Kingdom.

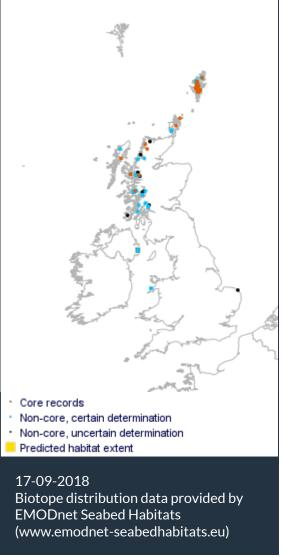
DOI https://dx.doi.org/10.17031/marlinhab.178.1



The information (TEXT ONLY) provided by the Marine Life Information Network (MarLIN) is licensed under a Creative Commons Attribution-Non-Commercial-Share Alike 2.0 UK: England & Wales License. Note that images and other media featured on this page are each governed by their own terms and conditions and they may or may not be available for reuse. Permissions beyond the scope of this license are available here. Based on a work at







Researched by Dr Heidi Tillin & Dr Harvey Tyler-Walters

Refereed by Dr Zoe Hutchison

Summary

■ UK and Ireland classification

EUNIS 2008	A5.623	Modiolus modiolus beds with fine hydroids and large solitary ascidians on very sheltered circalittoral mixed substrata
JNCC 2015	SS.SBR.SMus.ModHAs	Modiolus modiolus beds with fine hydroids and large solitary ascidians on very sheltered circalittoral mixed substrata
JNCC 2004	SS.SBR.SMus.ModHAs	Modiolus modiolus beds with fine hydroids and large solitary ascidians on very sheltered circalittoral mixed substrata
1997 Biotope	CR.SCR.Mod.ModHAs	Modiolus modiolus beds with fine hydroids and large solitary ascidians on very sheltered circalittoral mixed substrata

Description

Beds or scattered clumps of *Modiolus modiolus* in generally sheltered conditions with only slight tidal movement. Typically occurs in sealochs and the Shetland voes. Brittlestars *Ophiothrix fragilis*

and Ophiocomina nigra, as well as Ophiopholis aculeata are often frequent, sometimes forming a dense bed as described in OphMx. The queen scallop Aequipecten opercularis is often present in moderate abundances. Large solitary ascidians (Ascidiella aspersa, Corella parallelogramma, Dendrodoa grossularia) and fine hydroids (Kirchenpaueria pinnata) are present attached to the mussel shells. Decapods such as hermit crabs (Pagurus bernhardus) and spider crabs (Hyas araneus) are typically present. Coralline algal crusts may be found on the mussel shells, with some red seaweeds in shallower water such as Phycodrys rubens. Little information on the infaunal component is given here although it is likely that it is very rich and may highlight more subtle differences in the Modiolus biotopes (Information from Connor et al., 2004; JNCC, 2015).

↓ Depth range

5-10 m, 10-20 m, 20-30 m

Additional information

-

✓ Listed By

- none -

% Further information sources

Search on:



Sensitivity review

Sensitivity characteristics of the habitat and relevant characteristic species

Horse mussels (*Modiolus modiolus*) may occur as isolated individuals nesting in the sediment, scattered clumps or aggregations, with densities reaching up to 400 individuals/m² (Lindenbaum *et al.*, 2008) and stretching patchily for between several square metres to kilometres of the subtidal shelf (Dinesen & Morton, 2014, and references therein). OSPAR (2009) indicates that patches extending over >10m² with >30% cover by mussels should definitely be classified as "bed". However, mosaics also occur where frequent smaller clumps of mussels influence ecosystem functioning, so that for conservation and management purposes lower thresholds can be accepted for defining beds (Rees, 2009). In Strangford Lough 'good' condition *Modiolus modiolus* reefs were defined as sites with \geq 5 individuals, and \geq 1 clump per m² and 'poor' condition reefs were defined as sites with \leq 5 individuals, and \leq 1 clump per m² (Roberts *et al.* 2011). For the assessed biotope, the description (JNCC, 2015), refers specifically to a bed of *Modiolus modious* and the bed is, therefore, considered the key feature characterizing the biotope and the feature on which sensitivity assessments should be focussed.

Studies have identified between 100 and 200 macrofaunal taxa associated with *Modiolus modiolus*, while overall species numbers may reach \geq 400 (Göransson & Karlsson, 1998; Rees *et al.*, 2008; Göransson *et al.* 2010) at sites with soft substrates. Few of these species are endemic to *Modiolus* beds and have a facultative rather than obligate relationship with *Modiolus* beds. The sensitivity assessments, therefore, focus on *Modiolus modiolus* as the main characterizing species and bioengineer of the habitat. Grazing species may be important in controlling algal growth which can increase drag by water currents on the bed and result in *Modiolus* being swept away. As the biotope definition refers to circalittoral beds (JNCC, 2015), where conditions are unsuitable for algae, grazing is a less important factor and, therefore, infralittoral grazers are discussed only for completeness, where applicable.

Resilience and recovery rates of habitat

Witman (1984, cited in Suchanek 1985) cleared 115 cm² patches in a New England *Modiolus modiolus* bed. None of the patches were recolonized by the horse mussel after 2 years, 47% of the area being colonized by laminarian kelps instead (Witman pers. comm., cited in Suchanek 1985). On Georges Bank in the Northwestern Atlantic, *Modiolus modiolus* larvae recruited onto test panels within two years (Collie *et al.* 2009), although due to slow growth (and recruitment) of the species it would take 10–15 years for clusters of large individuals to form. Similarly, Mair *et al.* (2000) reported recruitment into disturbed sediments a few years after a pipeline was laid (cited from OSPAR, 2009). Anwar *et al.* (1990) reported a substantial population on the legs of an oil rig, 10 years after installation, and suggested that growth was enhanced in this situation due to a lack of predation (OSPAR, 2009). The results suggest that in areas that are artificially cleared or free of predators, recruitment may be relatively rapid where there is a supply of larvae. However, the results refer to a dense settlement of juveniles rather than the development of reefs and such settlements may be relatively ephemeral or in habitats that are not suitable for the long-term establishment of a bed.

Modiolus modiolus is relatively long-lived. Individuals of 10 cm shell length from Northern Ireland

were estimated to be between 14 and 29 years old (Seed & Brown 1975, 1978), and individuals from Shetland of 10 cm shell length were estimated to be between 11 and 17 years old (Comely, 1981). Anwar *et al.* (1990) report that the oldest individual studied, from the northern North Sea at a depth of 73–77 m, was approx. 48 years old. In Norway, *Modiolus modiolus* has been reported to become sexually mature at 3 years of age, although most individuals do so at an age of 5–6 (and up to 8) years (Wiborg 1946). Around the Isle of Man, the youngest mature individuals were 3–4 years old (Jasim & Brand 1989). In Canada, the earliest mature individuals were 4 years old, and most individuals did not reach maturity until the age of 7–8 years (Rowell 1967). In Northern Ireland, most individuals mature at a shell length of 4–5 cm (\mathbb{I} 4–6 years), but some were already mature at a shell length of 1–2 cm (Seed & Brown 1977).

Reproduction and spawning duration vary between depth and location. Dinesen & Morton (2014) compared gametogenesis and spawning season in four subtidal populations of *Modiolus modiolus* from a depth of 15 m and showed that both may occur simultaneously. In Strangford Lough, gametogenesis and spawning may occur throughout the year, with peak months varying between years (Brown, 1984). Geographic differences play an important role in the timing of maturity and there appear to be differences between populations even within short distances at similar depths. Similarly, populations in the same area but at different depths show variation (Dinesen & Morton, 2014).

The larvae require approx. 4 weeks from fertilization to competency (Dinesen & Morton, 2014). Comely (1978) observed that spat settled on established adults, and larger individuals were found within the byssus thread where they had either settled or migrated to after shell settlement. Dinesen & Ockelmann (unpublished data, cited in Dinesen & Morton, 2014) observed that competent larvae settle preferentially in response to the exhalant water of adults. Translocation of horse mussels *Modiolus modiolus*, to areas of 'cultch' (broken scallop shells) in Strangford Lough, Northern Ireland as part of a programme of work to restore populations destroyed by scallop dredging, also indicated that settlement of *Modiolus modiolus* larvae was directly enhanced by the presence of adults on the sea floor (Davoult *et al.* 1990). Where beds are cleared or reduced in size, recolonization may, therefore, be hampered by the lack of adults.

Recruitment is sporadic and highly variable seasonally, annually or with location (geographic and depth) and influenced by prevailing hydrographic conditions and current dynamics (Holt *et al.*, 1998). For example settlement in Bristol Channel populations is dense but subsequent recruitment is low (Holt *et al.*, 1998); regular recruitment occurs in populations in Strangford Lough and in two areas south east of the Isle of Man (Seed & Brown, 1978; Jasim & Brand, 1986); but very irregular recruitment, with gaps of many years, was reported for Norwegian (Wiborg, 1946) and Canadian populations (Rowell, 1967).

Scottish populations varied, with 'normal' recruitment occurring in areas of strong currents, resulting in a relatively young population, while recruitment was negligible in areas of quiet water resulting in an ageing population, and in a deep water population no recruitment had occurred for a number of years and the population was old, possibly senile and dying out (Comely, 1978).

In open coast areas, e.g. the Llyn Peninsula and Sarnau, released larvae are probably swept away from the adult population (Comely, 1978; Holt *et al.*, 1998). Holt *et al.* (1998) cite unpublished preliminary genetic data that suggest that beds off the south east of the Isle of Man receive recruits from other areas, albeit in a sporadic manner. The Strangford Lough populations appear to be self-recruiting (Brown 1990; Elsässer *et al.* 2013). In open areas with free water movement, larvae are probably swept away from the adult population, and such populations are probably not self-recruiting but dependant on recruitment from other areas, which is in turn dependant on the

local hydrographic regime (Comely, 1978; Holt *et al.* 1998). Gormley *et al.*, (2015) developed biophysical models for larval dispersal in the Irish Sea validated by DNA studies indicate that populations of *Modiolus modiolus* in the North Irish Sea are connected. Genetic analysis was consistent with those of the biophysical models and indicated moderately significant differentiation between the Northern Ireland populations and those in the Isle of Man and Wales. Simulations of larval dispersal over a 30 day pelagic larval duration (PLD) suggest that connectivity over a spatial scale of 150km is possible between some source and sink populations. However, it appears unlikely that larvae from Northern Ireland will connect directly with sites on the Ll\(\text{\text{l}}\)n or Isle of Man. It also appears unlikely that larvae from the Ll\(\text{\text{l}}\)n connect directly to any of the other sites (Gormley *et al.*, 2015).

Habitat restoration projects may translocate stock to repopulate areas of suitable habitat (Elsässer *et al.*, 2013). No evidence was found for detrimental, genetic effects arising from this practice, although there is potential also for the movement of pathogens and non-indigenous, invasive species. In Strangford Lough, restoration efforts translocated *Modiolus modiolus* clumps within the Lough as it was considered that individuals from outside populations would be less suitable (Fariñas-Franco *et al.*, 2013, 2016). Translocation of individuals was demonstrated to support larval settlement on artificial reefs, when measured against cultch alone and is a useful technique to support habitat restoration (Fariñas-Franco *et al.*, 2016). Inter-site differences in shell morphology, reflecting phenotypic differences have been observed between populations that relate to adaptation to local environmental conditions. Translocating individuals with ecophenotypes that are different to local populations may impact on the success of translocation may result in negative impacts on local populations through gene flow.

Resilience assessment. Recruitment in *Modiolus modiolus* is sporadic and highly variable seasonally, annually or with location (Holt *et al.*, 1998). Dinesen & Morton (2014) state that, post impact recovery times are long and dependent on local and mega-population distributions. Any factor that reduces recruitment is likely to adversely affect the population in the long-term. However, any chronic environmental impact may not be detected for some time in a population of a relatively long-lived species and populations may survive as 'relicts' in habitats that are now unsuitable (OSPAR, 2009). Overall, therefore, while some populations are probably self-sustaining it is likely that a population that is reduced in extent or abundance will take many years to recover to a mature bed, and any population destroyed by an impact will require a very long time to reestablish and recover, especially since larvae depend on adults for settlement cues and juveniles require the protection of adults to avoid intense predation pressure.

The available evidence for *Modiolus modiolus* suggests that recovery from significant impacts could be inhibited by the lack of adults to provide settlement cues and protection to larvae and juveniles. Therefore, where resistance is assessed as 'None', resilience is assessed as 'Very Low' (>25 years). Resilience is assessed as 'Low' (10 to 25 years) where resistance is assessed as 'Low' (removal of 25-75% of individuals). Resilience is assessed as 'Medium' (2-10 years) where less than 25% of the bed is removed ('Medium' resistance) and the habitat remains suitable for recolonization. It should be noted that these recovery rates pertain to beds of *Modiolus modiolus*, not biotopes where sparse individuals occur.

Note. The resilience and the ability to recover from human induced pressures is a combination of the environmental conditions of the site, the frequency (repeated disturbances versus a one-off event) and the intensity of the disturbance. Recovery of impacted populations will always be mediated by stochastic events and processes acting over different scales including, but not limited to, local habitat conditions, further impacts and processes such as larval-supply and recruitment

between populations. Full recovery is defined as the return to the state of the habitat that existed prior to impact. This does not necessarily mean that every component species has returned to its prior condition, abundance or extent, but that the relevant functional components are present and the habitat is structurally and functionally recognisable as the initial habitat of interest. It should be noted that the recovery rates are only indicative of the recovery potential.

Hydrological Pressures

Resistance Resilience Sensitivity

 Temperature increase
 High
 Not sensitive

 (local)
 Q: Low A: NR C: NR
 Q: High A: Low C: High
 Q: Low A: Low C: Low

Modiolus modiolus is a boreal species that reaches its southern limit in UK waters and forms beds of large individuals only in the north of Britain and Ireland (Hiscock *et al.* 2004). The depth range of Modiolus modiolus increases at higher latitudes with intertidal specimens more common on northern Norwegian shores where air temperatures are lower (Davenport & Kjørsvik, 1982). Little direct information on temperature tolerance in Modiolus modiolus was found, however, its upper lethal temperature is lower than that for Mytilus edulis (Bayne, 1976) by about 4°C (Henderson, 1929, cited in Davenport & Kjørsvik, 1982). Observations on Modiolus modiolus exposed to high temperatures suggest that this species is restricted by upper limiting sea water temperatures of 23°C (Read & Cummings 1967). Although individuals may survive short-term exposure to higher temperatures as Read (1967) found that in intertidal pools most Modiolus modiolus survived (for at least a week) following exposure of temperatures that rose from 19° to 32.5°C over 5.5 hours.

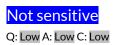
Subtidal populations are protected from major, short-term changes in temperature by their depth. However, Holt *et al.* (1998) suggested that because *Modiolus modiolus* reaches its southern limit in British waters it may be susceptible to long-term increases in summer water temperatures. Hiscock *et al.* (2004) suggest that warmer seas may prevent recovery of damaged beds and recruitment to undamaged beds so that decline in the occurrence of beds can be expected at least in the south of their range. Declines of horse mussel beds in Strangford Lough (Magorrian, 1995) may be linked to increased water temperatures but other factors such as trawling have also contributed to changes (Strain *et al.*, 2012).

Sensitivity assessment. Modiolus modiolus is a boreal species, and the fact that dense aggregations seem to reach their southerly limit around British shores suggests this species would be sensitive to long-term increases in temperature. Adult populations may be unaffected at the pressure benchmark and, in such long-lived species, an unfavourable recruitment may be compensated for in the following year. Resistance to an acute and chronic change in temperature at the pressure benchmark is therefore assessed as 'High' and recovery as 'High' (by default) and the biotope is considered 'Not Sensitive'. It should be noted that the timing of acute changes may lead to greater impacts, temperature increases in the warmest months may exceed thermal tolerances whilst changes in colder periods may stress individuals acclimated to the lower temperatures. Sensitivity (particularly of southernmost populations) to longer-term, broad-scale perturbations such as increased temperatures from climate change would, however, be likely to be greater, based on the extent of the impact.

Temperature decrease (local)







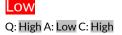
Modiolus modiolus is a boreal species that reaches its southern limit in UK waters and forms beds of large individuals only in the north of Britain and Ireland (Hiscock *et al.*, 2004). Davenport and Kjørsvik (1982) suggested that its inability to tolerate temperature change was a factor preventing the horse mussel from colonising the intertidal in the UK. Intertidal specimens were more common on northern Norwegian shores (Davenport & Kjørsvik, 1982). Subtidal populations are protected from major, short-term changes in temperature by their depth.

Observations on a shallow (10m depth), *Modiolus modiolus* population from the Gulf of Maine, found that individuals undergo seasonal thermal compensation, altering enzyme concentrations to maintain growth and reproduction as temperatures decrease (Lesser & Kruse, 2004). The study does not, however, indicate responses to rapid temperature decreases at the pressure benchmark and mussels were kept at temperatures they would typically experience, rather than temperatures outside the usual annual range.

Sensitivity assessment. *Modiolus modiolus* is a boreal species, with beds in higher latitudes exposed to colder temperatures than experienced at the southern limit of its range in the UK. Beds of *Modiolus modiolus* are therefore considered to have 'High' resistance to decreased temperatures at the benchmark. Resilience is assessed as 'High' (by default) and this biotope is considered to be 'Not sensitive'.

Salinity increase (local)







Modiolus modiolus is an osmoconformer. In short-term fluctuating salinities, valve closure limits exposure to salinity changes in the surrounding waters, although slow diffusion through the byssal aperture means that the osmolarity of fluids will eventually increase (Shumway, 1977; Davenport & Kjørsvik, 1982). Experimental evidence for short-term tolerances of M. modiolus to increased salinities is provided by Pierce (1970). Modiolus modiolus was exposed to a range of salinities between 1.5 and 54 psu: at 27 to 41 psu Modiolus modiolus survived for 21 days (the duration of the experiment) (Pierce, 1970).

Sensitivity assessment. The only evidence to support this assessment is provided by short-term experiments. As this biotope has only been recorded from areas of full salinity (Connor *et al.*, 2004) a change at the pressure benchmark refers to an increase to hypersalinity (>40 ppt). No direct evidence was available to support this assessment but over the course of a year, an increase in salinity may lead to mortality of *Modiolus modiolus*. Biotope resistance is, therefore, assessed as 'Low' and resilience as 'Low' so that sensitivity is assessed as 'High'.

Salinity decrease (local)







Local populations may be acclimated to the prevailing salinity regime and may, therefore, exhibit different tolerances to other populations subject to different salinity conditions and therefore, caution should be used when inferring tolerances from laboratory experiments and from populations in different regions. The sensitivity of *Modiolus modiolus* to changes in salinity at the benchmark can be inferred from distribution information and from laboratory experiments that have exposed individuals to decreased salinities.

Some populations of Modiolus modiolus are present in areas where salinities are lower than typical,

fully marine conditions. From the Baltic Sea distribution pattern, Dinesen & Morton, (2014 and references therein) inferred that the lower, long-term salinity tolerance of adult Modiolus modiolus is likely to be \$\mathbb{I}\$26. This is supported by observations of Davenport & Kjørsvik (1982) who reported the presence of large horse mussels in rock pools at 16 psu in Norway, subject to freshwater inflow and noted that they were probably exposed to lower salinities. By keeping the shell valves closed, the fluid in the mantle cavity of two individuals was found to be at a salinity of 28-29 despite some hours of exposure (Davenport & Kjørsvik, 1982). Short-term tolerances to a salinity of 15 were similarly identified for Modiolus modiolus from the White Sea, north west Russia (where salinity is typically 25), whereas salinity levels of between 30 and 35 appeared optimal. However, after a winter and spring of extremely high rainfall, populations of Modiolus modiolus at the entrance to Loch Leven (near Fort William) were found dead, almost certainly due to low salinity outflow (K. Hiscock, pers. comm). Holt et al. (1998) reported that dense populations of very young Modiolus modiolus do occasionally seem to occur subtidally in estuaries, but the species is more poorly adapted to fluctuating salinity than many other mussel species (Bayne, 1976) and dense populations of adults are not found in low salinity areas. The biotope records suggest that this biotope only occurs in the UK in full salinity (30-40 ppt) habitats (Connor et al., 2004).

Laboratory experiments exposing *Modiolus modiolus* to reduced salinity water have demonstrated short-term effects. Pierce (1970) exposed *Modiolus* sp. to a range of salinities between 1.5 and 54 psu and reported that *Modiolus modiolus* survived for 21 days (the duration of the experiment) between 27 and 41 psu. Shumway (1977) exposed individual *Modiolus modiolus* to simulated tidal, (sinusoidal) fluctuations between full seawater (salinity 32 ‰) and 50% freshwater and to more abrupt changes in salinity in laboratory experiments. Individual *Modiolus modiolus* that was able to close their valves survived 10 days exposure to salinity changes compared with individuals which had their shells wedged open that survived for 3 days of the experiment only. Exposure to reduced salinities has been observed to lead to reduced ctenidial ciliary stroke, (after 3 days at a salinity of 15 and 10°C, Schlieper *et al.*, 1958) and increased intracellular liquid/water (Gainey, 1994).

Sensitivity assessment. The available evidence indicates that *Modiolus modiolus* is an osmoconformer able to tolerate decreases in salinity for a short period. However, a decrease in salinity at the pressure benchmark (a decrease in one MNCR unit) from full salinity to variable (18-35 ppt) would be considered to result in the mortality of all adults within the biotope over the course of a year. This assessment is supported by observed distribution across different salinity regimes (Connor *et al.*, 2004, Dineson & Morton, 2014) and laboratory experiments (Shumway, 1977, Pierce, 1970) which suggest that a change at the pressure benchmark would exceed the lower threshold tolerance of adults over the course of a year).

Water flow (tidal current) changes (local)

High Q: High A: Low C: Medium High
Q: High A: High C: High

Not sensitive
Q: High A: Low C: Medium

Holt *et al.* (1998) suggested water movement was important in the development of dense reefs and beds of *Modiolus modiolus*. It is likely therefore that there is an optimum range of water flows, currently unknown, which are strong enough to disperse larvae and supply food in suspension, but that are not so strong that the current removes the bed, prevents settlement of larvae within beds (which is key for self-recruiting populations) or prevents the extension of feeding siphons. Conversely, decreased flow rates may inhibit larval settlement and the supply of suspended food and allow greater siltation on beds. This biotope occurs where tidal streams range from weak (>0.5 m/s) to very weak (negligible) (JNCC, 2015).

Adult *Modiolus modiolus* occur commonly in areas with moderate to high water exchange in Nova Scotia (Wildish & Peer, 1983; Wildish & Kristmanson, 1985, 1994; Wildish & Fader, 1998; Wildish *et al.*,1998), and low field densities have been correlated with low current regimes and reduced food availability. Densities of up to 220 individuals/m² have been recorded from the Faroese shelf (Dinesen, 1999) where maximal tidal current speed has been estimated to be between 0.79 and 0.98 m/s at two *Modiolus modiolus* sites (Nørrevang *et al.*, 1994: BIOFAR Stn. 661 & 662, cited from Dinesen & Morton, 2014). Mair *et al.* (2000) also observed that in Scottish sites with *Modiolus modiolus* beds, densities were greater where there were high tidal currents.

Comely (1978) suggested that areas exposed to strong currents required an increase in byssus production, at energetic cost, and resulted in lower growth rates. At water velocities exceeding 16 cm/s in a flume tank, Carrington *et al.*, (2008) observed that *Modiolus modiolus* individuals could not extend the foot beyond the shell to form and attach byssus threads. However, the mussel bed reduces water flow rates by increasing drag through friction. Carrington *et al.*, (2008) observed that mussel beds of *Mytilus trossulus* and *Mytilus galloprovincialis* in laboratory and field studies were able to reduce flow rates between 0.1 and 10% of free-stream velocity. This modification of flow may enhance suspension feeding in areas of high current flow and allow byssus production to continue (Carrington *et al.*, 2008).

Wildish *et al.*, (2000) examined suspension feeding in *Modiolus modiolus* in a flume tank and noted that individuals kept the exhalant and inhalant siphons open over the range of flow rates studied, from 0.12-0.63 m/s. However, the inhalant siphon closed by about 20% in currents above 0.5 m/s. Although partial closure of the inhalant siphon may reduce food intake this may be compensated by the greater abundance of food supply in higher currents. Widdows *et al.*, (2002) found that there was also a slight decline in feeding rate of *Mytilus edulis* at current velocities below 0.05 m s/s, which was probably due to algal cell depletion and greater recirculation of near bed water by the group of mussels.

Fouling by epifauna and algae in the infralittoral may also decrease the population's resistance to increased water flow. Witman (1984, cited in Suchanek, 1985) found that over 11 months in New England, 84% of fouled mussels were dislodged in comparison with 0% of unfouled individuals. Conversely, attached epifauna may reduce turbulence and flow, which could be beneficial.

Changes in water flow may also be a spawning cue, although the available evidence does not strongly support this hypothesis. Schweinitz & Lutz, (1976) observed spontaneous, spawning in a group of *Modiolus modiolus* individuals kept in a tank when the water flow stopped while previous attempts to induce spawning by various methods had failed. However, subsequent attempts to induce spawning by stopping the water flow failed (De Schweinitz & Lutz, 1976). A similar spawning response in *Mytilus edulis* to the cessation of flow (Williamson, 1997) was cited (De Schweinitz & Lutz, 1976).

The density of *Modiolus modiolus* and the character of the substratum will influence the level of sediment erosion following increases in water flow rates. Widdows et al (2002) conducted a series of experiments in a flume on sediment erodibility in relation to the density of *Mytilus edulis* and substratum type. In sand sediments, sediment erosion was greater where mussel coverage was between 25% and 50% due to scouring around clumps. Bare sediments (no mussels) and sediments with full coverage had lower rates of erosion.

Sensitivity assessment. Flow rates are an important factor for *Modiolus modiolus* and influence food transport, feeding rate and sediment erosion and transport which may reduce feeding

success where high rates of inorganic particles are present in the water column. Modiolus modiolus may be sensitive to both increases and decreases in flow. Direct evidence is not available to identify the optimal range and increases may be moderated by the bed structure and density which will depend on the degree of recession into sediments and the size and type of associated epifauna (if any). Adult Modiolus modiolus may have 'High' resistance to an increase in water flow rates at the pressure benchmark based on the occurrence of similar *Modiolus* dominated biotopes in moderately strong tidal streams. The biotope may become more rich in filter-feeding species. As the biotope occurs in a range of flow speeds (JNCC, 2015) it is considered that beds in the middle of the flow range for this biotope would not be affected by a reduction in water flow at the pressure benchmark. resistance is, therefore, assessed as 'High', resilience as 'High' by default and the biotope is assessed as 'Not sensitive'. A reduction in flow rate greater than the pressure benchmark flow rates that altered feeding success through changes in clearance rates and food supply and larval recruitment, however, may lead to the presence of beds, composed of ageing adults, that are not sustainable in the long-term.

Emergence regime changes

Not relevant (NR)

Q: NR A: NR C: NR

Not relevant (NR)

Not relevant (NR)

Q: NR A: NR C: NR

Q: NR A: NR C: NR

The majority of populations are subtidal, however, intertidal populations in rock pools or shallow subtidal populations occasionally exposed at extreme low water may occur and be vulnerable to increased emergence and hence, exposure to desiccation and temperature extremes. Modiolus modiolus has a lower tolerance of exposure than other Mytilidae such as Mytilus edulis, although whether this is due to the effects of desiccation, fluctuating temperatures or reduced feeding times is not clear (Dinesen & Morton, 2014). Gillmor (1982) showed that growth rate of juvenile Modiolus modiolus (SL < 20 mm), was zero at aerial exposure times of 20-25. Gillmor (1982) also recorded 100% mortality of Modiolus modiolus at 40% aerial exposure.

Sensitivity assessment. Modiolus modiolus is considered to be 'Not sensitive' to a decrease in emergence or an increase in sea level, which would, theoretically, increase habitat suitability for this species. The available evidence indicates that *Modiolus modiolus* would be sensitive to increased emergence and decreases in sea level where exposed, but these pressures are considered to be not relevant to this biotope group which is restricted to infralittoral and circalittoral subtidal habitats.

Wave exposure changes High (local)

Q: High A: Medium C: Medium

High

Q: High A: High C: High

Not sensitive

Q: High A: Medium C: Medium

The biotope occurs subtidally and is unlikely to be affected by wave action directly. However, increased wave action results in increased water flow in the shallow subtidal. Wave mediated water flow tends to be oscillatory, i.e. move back and forth (Hiscock, 1983), and may result in dislodgement or removal of individuals. This biotope is found in areas that experience a range of wave exposures from moderately exposed, sheltered, very sheltered and extremely sheltered.

The mussels, Mytilus edulis, Perna perna and Mytilus galloprovincialis have been shown to increase byssus production in response to agitation and wave action (Young, 1985, Zardi et al., 2007) and Modiolus modiolus may respond similarly. However, horse mussels attached to hard substrata are probably more intolerant of wave action than Mytilus edulis due to their larger size and hence increased drag. The intolerance of semi-infaunal or infaunal populations probably owes more to the nature of the substratum rather than their attachment. Populations on mobile sediment may

be removed by strong wave action due to removal or changes in the substratum or be buried by bed-load transport of material. Where increased wave action results in sediment re-suspension this may reduce feeding rates through increased non-organic particulates and reduced food production in the more turbid waters.

No information concerning storm damage and wave tolerances was found. Shallow, nearshore subtidal populations in Strangford Lough were exposed to wave mediated flows of 0.1 m/s (Elsäßer et al., 2013).

Decreased wave action may allow horse mussel beds to extend into shallower depths, however, the rates of increase in bed size are likely to be slow, probably much longer than the benchmark level.

Sensitivity assessment. No direct evidence was found to assess sensitivity to changes at the pressure benchmark. This biotope is recorded in a range of wave exposures, so that a 3-5% change in significant wave height (the benchmark level) is unlikely to be significant. Therefore, lower infralittoral and circalittoral beds in this biotope were considered to have 'High' resistance and 'High' resilience at the pressure benchmark to increases and decreases in wave height and are therefore assessed as 'Not Sensitive' at the benchmark level.

△ Chemical Pressures

	Resistance	Resilience	Sensitivity
Transition elements & organo-metal	Not Assessed (NA)	Not assessed (NA)	Not assessed (NA)
contamination	Q: NR A: NR C: NR	Q: NR A: NR C: NR	Q: NR A: NR C: NR

This pressure is **Not assessed** but evidence is presented where available.

Hydrocarbon & PAH	Not Assessed (NA)	Not assessed (NA)	Not assessed (NA)
contamination	Q: NR A: NR C: NR	Q: NR A: NR C: NR	Q: NR A: NR C: NR

This pressure is **Not assessed** but evidence is presented where available.

Synthetic compound	Not Assessed (NA)	Not assessed (NA)	Not assessed (NA)
contamination	Q: NR A: NR C: NR	Q: NR A: NR C: NR	Q: NR A: NR C: NR

This pressure is **Not assessed** but evidence is presented where available.

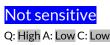
Radionuclide contamination	No evidence (NEv) Q: NR A: NR C: NR	Not relevant (NR) Q: NR A: NR C: NR	No evidence (NEv) Q: NR A: NR C: NR
No evidence			
Introduction of other substances	Not Assessed (NA) Q: NR A: NR C: NR	Not assessed (NA) Q: NR A: NR C: NR	Not assessed (NA) Q: NR A: NR C: NR

This pressure is **Not assessed**.









Theede *et al.* (1969) examined the relative tolerance of gill tissue from several species of bivalve to exposure to $0.21 \, \text{mg/l O}_2$ with or without $6.67 \, \text{mg}$ of sulphide (at 10°C and $30 \, \text{psu}$). *Modiolus modiolus* tissue was found to be the most resistant of the species studied, retaining some ciliary activity after $120 \, \text{hours}$ compared with $48 \, \text{hrs}$ for *Mytilus edulis*.

Sensitivity assessment. While it is difficult to extrapolate from tissue resistance to whole animal resistance (taking into account behavioural adaptations such as valve closure) the evidence suggests that horse mussels are more, or at least similarly, tolerant of hypoxia and hydrogen sulphide than the common mussel. In addition, most bivalve molluscs exhibit anaerobic metabolism to some degree. Therefore, a resistance of 'High' has been recorded at the benchmark level and resilience is assessed as 'High' (based on no effect to recover from). *Modiolus* beds are therefore considered to be 'Not sensitive' at the pressure benchmark. Resistance is likely to be influenced by temperature. An oxygen debt may induce wide valve gape and potentially increase susceptibility to predation. Wide valve gape is noted in Hutchison *et al.*, (2016) as a response after unburial and is suggested to be due to an oxygen debt.

Nutrient enrichment

Not relevant (NR)

Not relevant (NR)
Q: NR A: NR C: NR

Not sensitive Q: NR A: NR C: NR

Q: NR A: NR C: NR

Modiolus modiolus is not considered sensitive at the pressure benchmark that assumes compliance with good status as defined by the WFD.

Organic enrichment

High
Q: Medium A: Medium C: NR

High
Q: High A: High C: High

Not sensitive
Q: Low A: Low C: Low

Little direct evidence was available to support the assessment of this pressure, which is largely based on expert judgement. In areas of strong tidal flow where some *Modiolus modiolus* beds are found, deposits of organic matter may be removed fairly rapidly mitigating the impact, although some deposits will be trapped within crevices and spaces where they may be utilised by the infaunal deposit feeding community. Where currents are weaker, as in some of the sheltered lochs and similar areas where beds occur, organic deposits may be removed more slowly and impacts may be greater. The persistence of a *Modiolus modiolus* population in the vicinity of a sewage sludge dumping site (Richardson *et al.*, 2001) suggests that the species is tolerant of high levels of organic matter. Beds of *Modiolus modiolus* enrich the surrounding sediment via faeces and pseudofaeces so that the bed accumulates deposits rich in organic matter and increases in height compared to the surrounding seabed. At the pressure benchmark, which refers to enrichment rather than gross organic pollution (Tillin & Tyler-Walters, 2014), the extra rate of organic matter accumulation may not far exceed the natural background level, particularly in sheltered areas.

Sensitivity assessment. At the pressure benchmark, which refers to enrichment rather than gross organic pollution, *Modiolus modiolus* is considered to have 'High' resistance and hence, 'High' resilience. This biotope group is therefore considered to be 'Not Sensitive'.

A Physical Pressures

Resistance

Resilience

Sensitivity

Physical loss (to land or freshwater habitat)



Very Low
Q: High A: High C: High

High Q: High A: High C: High

All marine habitats and benthic species are considered to have a resistance of 'None' to this pressure and to be unable to recover from a permanent loss of habitat (resilience is 'Very Low'). Sensitivity within the direct spatial footprint of this pressure is, therefore 'High'. Although no specific evidence is described confidence in this assessment is 'High', due to the incontrovertible nature of this pressure.

Physical change (to another seabed type)

None
Q: High A: High C: High

Very Low

Q: High A: High C: High

High

Q: High A: High C: High

The introduction of artificial hard substratum is considered at the pressure benchmark level and it is noted that *Modiolus modiolus* can colonise bedrock and artificial structures. On Georges Bank in the Northwestern Atlantic, *Modiolus modiolus* larvae recruited onto test panels within two years (Collie *et al.* 2009). Anwar *et al.* (1990) reported a substantial population on the legs of an oil rig, 10 years after installation. It was suggested that growth was enhanced in this situation due to a lack of predation (OSPAR, 2009). The results suggest that on suitable surfaces, recruitment may be relatively rapid where there is a supply of larvae. However, the results refer to a dense settlement of juveniles rather than the development of reefs and the examples cited were habitats that were not suitable for the long-term establishment of a natural bed. *Modiolus modiolus* is also found on natural bedrock but again, a hard substrate is not suitable for the establishment of a natural bed, equivalent to the biotope description.

Sensitivity assessment. The resistance of the biotope to a change to artifical or natural hard is assessed as 'None' (loss of >75% of extent) as these surfaces are not suitable for natural beds. Resilience (following habitat recovery) is assessed as 'Very Low' (at least 25 years, or negligible recovery). Sensitivity, based on combined resistance and resilience is assessed as 'High'. The more precautionary assessment for the biotope, rather than the species, is presented in the table as it is considered that any change to a sedimentary habitat from a rock reef habitat would alter the biotope classification and hence the more sensitive assessment is appropriate.

Physical change (to another sediment type)

None
Q: Low A: NR C: NR

Very Low

Q: High A: Low C: High

High

Q: Low A: Low C: Low

categories in the modified Folk triangle (Long, 2006). For the mixed sediments that characterize this biotope the sediment changes considered may be to coarser or finer sediments. Modiolus modiolus is found on and in a variety of substrata ranging from fine mud with shells and gravel to bedrock. Comely (1978) found Modiolus modiolus in different types of sediment at varying densities, with low densities (mean 4 individuals/m²) in clean gravel, stones and small boulders and at higher densities (mean 10 individuals/m² in fine muddy sand and silty sand with coarse gravel overlain by clean coarse sand with boulders). Differences in shell morphology between habitat types, has been observed in response to currents, sediment type and density (Fariñas-Franco et al., 2016). Changes in habitat may, therefore, result in individuals being less suited to the changed conditions. With potential effects on fitness, condition and survivability. Based on ROV and SCUBA survey in Strangford Lough, Elsässer et al. (2013) modelled suitable habitat and found that substratum type was a key predictor of distribution of beds. The occurrence of the remaining beds was strongly linked to the presence of finer substrata, such as sand and mud, and negatively correlated with coarser substratum types such as bedrock, boulders and cobbles. These findings indicate that changes in seabed type are likely to alter habitat suitability for beds (and lead to biotope reclassification where the biotope description is substrate specific). **Sensitivity assessment.** Given the wide range of substratum types occupied by this species, a change in sediment type is not considered to negatively impact habitat suitability at the level of the individual, however, as older horse mussels may be adapted, through shell morphology, to specific habitats and changes in sediment type may alter fitness and survivorship. However, the biotope group refers specifically to beds of *Modiolus modiolus* occurring in mixed sediments, rather than individuals. Based on the available evidence a change to coarse sediments may be more detrimental to the biotope than a change to finer sediments. As the biotope classification refers specifically to mixed sediments, an increase in fine or coarse sediments to the degree that sediments are re-classified would severely reduce habitat suitability. Resistance is therefore assessed as 'None' (loss of >75% of extent), resilience (following habitat recovery) is assessed as 'Very Low' (10 -25 years) as a change at the pressure benchmark is permanent.

The change in one Folk class is considered to relate to a change in classification to adjacent

Habitat structure changes - removal of substratum (extraction)



Q: High A: High C: High

Very Low

Q: High A: Low C: High

High

Q: High A: Low C: High

Modiolus modiolus is found on and in a variety of substrata ranging from fine mud with shells and gravel to bedrock. The process of extraction is considered to remove sediment to 30cm depth and the horse mussel bed and associated biota, as beds of Modiolus modiolus are sessile and occur either on or within the sediment. No direct evidence for resistance and recovery to this pressure was found and the sensitivity assessment is therefore based on expert judgement and species traits.

Sensitivity assessment. The process of extraction is considered to remove all members of the biotope group as *Modiolus modiolus* are sessile. Resistance is therefore assessed as 'None', based on expert judgment but supported by the literature relating to the position of these species, on or within the seabed. At the pressure benchmark, the exposed sediments are considered to be suitable for recolonization almost immediately following extraction. Recovery will be mediated by the scale of the disturbance and the suitability of the sedimentary habitat. Local migration of adults could re-populate very small defaunated patches and passive transport of adults via water movements may occur around the disturbed edges of beds. Where larger areas have been affected by extraction, recovery is most likely to occur via larval recolonisation but the removal of adults is likely to reduce the chances of successful settlement (see recovery section). Resilience is considered to be 'Very low', for the bed of *Modiolus modiolus* (25 or more years or negligible

recovery). Sensitivity based on resistance and resilience is therefore categorised as 'High'.

Abrasion/disturbance of the surface of the







substratum or seabed Q: High A: Medium C: Medium Q: High A: Low C: High

Q: High A: Low C: Medium

As Modiolus modiolus are large, sessile and present on sediment surfaces or shallowly buried, individuals will be exposed to abrasion of the surface of the seabed. Abrasion from towed fishing gear (e.g. scallop dredges) is known to flatten clumps and aggregations and may break off sections of raised reefs and probably damages individual mussels (Holt et al., 1998), as described below in the 'penetration and or disturbance' pressure' which assesses the impacts of both abrasion and sub-surface damage. Older individuals can be very brittle due to infestations of the boring sponge Cliona celata (Comely 1978). Abrasion will also damage or remove associated biota.

Sensitivity assessment. Abrasion at the surface only is considered likely to flatten clumps and dislodge and break individuals. Resistance is assessed as 'Low' (damage or loss to 25-75% of the population), although the significance of the impact for the bed will depend on the spatial scale of the pressure footprint. Resilience is assessed as 'Low' (10-25 years), and sensitivity is assessed as 'High'. Epifauna associated with the bed is also likely to be damaged and removed.

Penetration or disturbance of the







substratum subsurface

Q: High A: High C: Medium

Q: High A: Low C: High

Q: High A: Low C: Medium

As Modiolus modiolus are large, sessile and shallowly buried, individuals are unable to escape from penetration and disturbance of the substratum and clear evidence exists for declines in the extent and density of beds exposed to activities that lead to this pressure. The associated attached epifauna and infauna are also likely to be damaged and removed by this pressure.

Evidence for long-term declines in response to abrasion and sub-surface penetration pressures, resulting from mobile gears has been found from surveys and monitoring in areas where beds have been impacted. Horse mussel beds in Strangford Lough in Northern Ireland have suffered notable declines in extent. Magorrian & Service (1998) reported that queen scallop trawling resulted in flattening of horse mussel beds and disruption of clumps of horse mussels and removal of emergent epifauna in Strangford Lough. They suggested that the emergent epifauna were more intolerant than the horse mussels themselves but were able to identify different levels of impact, from impacted but largely intact to few Modiolus modiolus intact with lots of shell debris (Service & Magorrian 1997; Magorrian & Service 1998).

Comparisons of dive survey data sets collected in Strangford Lough in 1975-1983 and 2005-2007, demonstrated further declines in Modiolus modiolus, the bivalves Aequipecten irregularis and Chlamys varia and some erect sessile fauna between the survey periods (Strain et al., 2012). Strain et al. (2012) concluded that the epifaunal assemblage in Strangford Lough had shifted due to the period of intensive fishing for the queen scallop (Aequipecten irregularis) between 1985 and 1995. Strain et al. (2012) noted that although all mobile fishing gear was banned in 2004, there were no detectable differences that indicate recovery of epifaunal communities, including Modiolus modiolus beds between 2003 and 2007 surveys, seven years after the period of intensive fishing for queen scallops.

Cook *et al.* (2013) were able to examine the effects of a single pass by a scallop dredge on *Modiolus modiolus* beds off the Lleyn Peninsula and an otter trawl on the northeast of the Isle of Man. The tracks from the mobile gears were observed during routine bed monitoring and the observations are based on normal fishing activities rather than designed experiments. The trawl resulted in a 90% reduction in the number of epifauna while the scallop dredge resulted in a 59% reduction. At both sites mean *Modiolus modiolus* abundance declined, with visible flattening of clumps in response to dredging. No evidence of recovery was recorded at the Isle of Man site a year after impact was first recorded. Mean abundance of *Modiolus modiolus* within quadrats was 63.8 (SD 20.7) within the unimpacted area and 40.7 (SD 15.4) within the scallop dredge impact at the Lleyn peninsula.

Kenchington *et al.* (2006) examined the effects of multiple passes of an otter trawl on benthic communities on the Western Bank on Canada's Scotian shelf in the northwest Atlantic. The community was dominated (76%) by *Modiolus modiolus* attached to rocks, embedded in the seabed or in small groups but was not considered to represent a *Modiolus* reef habitat. The transect was trawled 12-14 times, on three occasions over a 20 month period. As a result, the epifauna was reduced (from 90% to 77% contribution to the community). The most marked decline was in *Modiolus modiolus* abundance, which declined by approximately 80% to 60% of the community, (a reduction in biomass from approximately 2753 g before trawling in 1997 to 987 g after trawling in 1999) due to direct damage from the trawl and subsequent consumption by predators and scavengers.

Sensitivity assessment. Based on the available evidence, resistance to a single instance of penetration and disturbance at the pressure benchmark is assessed as 'Low' (loss of 25-75%), and resilience is assessed as 'Low' (> 25 years). Sensitivity is, therefore assessed as 'High'. Due to the low levels of recovery, repeated impacts are likely to result in the loss of reefs.

Changes in suspended solids (water clarity)







Changes in light penetration or attenuation associated with this pressure are not relevant to *Modiolus modiolus biotopes*, however, alterations in the availability of food or the energetic costs in obtaining food or changes in scour could either increase or decrease habitat suitability for *Modiolus modiolus beds*. Horse mussels are selective feeders and can reject inorganic particles or larger, less nutrient rich phytoplankton in the form of pseudofaeces (Navarro & Thompson, 1997). *Modiolus modiolus* is found in a variety of turbid and clear water conditions (Holt *et al.*, 1998). Muschenheim & Milligan (1998) noted that the height of the horse mussel beds in the Bay of Fundy positioned them within the region of high quality seston while avoiding high levels of re-suspended inorganic particulates (2.5-1500 mg/l) at the benthic boundary layer. An increase in suspended inorganic solids may reduce feeding efficiency and where the concentration exceeds tolerances, individuals may close valves and cease feeding.

Decreases in turbidity may increase phytoplankton productivity and potentially increase food availability. Therefore, horse mussel beds may benefit from reduced turbidity.

Sensitivity assessment. No directly relevant empirical evidence was found to assess this pressure. Resistance to this pressure is assessed as 'High' as an increase in turbidity may impact feeding and growth rates but not result in mortality of adults. Resilience is assessed as 'High' (by default) and the biotope is assessed as 'Not Sensitive' to changes in turbidity at the benchmark level.

Smothering and siltation Low rate changes (light) Q: High A: High C: NR

C: High A: Low C: High

High
Q: High A: Low C: Low

Modiolus modiolus are unable to actively emerge from sediments if buried. In areas of strong tidal flow where some Modiolus modiolus beds are found, deposits of silt may be removed fairly rapidly, although some silts will be trapped within crevices and spaces. Where currents are weaker, as in some of the sheltered lochs and similar areas where beds occur, deposits may be removed more slowly and impacts may be greater. Mass Accumulation Rates of $0.63\pm0.09\,\mathrm{g}\,\mathrm{cm}^2$ year-1 following bottom trawling in Strangford Lough were suggested to act as a driver for potential negative effects on the physiological condition of remnant populations of Modiolus modiolus by Strong & Service (2008). In a series of burial experiments, Hutchison et al. (2016) tested the response of individuals to burial under three depths of sediment (2, 5 and 7cm), three sediment fractions (coarse-1-2mm; medium-fine-0.25-0.95 mm and fine-0.1-0.25 mm) and five burial durations (2, 4, 8, 16, 32 days). Modiolus modiolus could not re-emerge from sediments and mortality increased with duration of smothering and the proportion of fine particles in the smothering material, the depth of burial did not alter mortality rates. Buried individuals survived for 8 days without apparent mortality but by 16 days cumulative mortality was greater than 50% (Hutchison et al., 2016).

Sensitivity assessment. The experiments by Hutchison *et al.*, (2016) show that duration of burial is a key factor determining survival, burial under even small amounts of fine sediment (2 cm) for longer than 8 days could lead to significant mortality. Site-specific hydrodynamics that influence the mobility of deposited sediments will mediate resistance. As this biotope may occur in sheltered conditions, resistance is assessed as 'Low' as some mussels may be smothered for longer than a week and begin to die before the overburden is removed. Resilience is assessed as 'Low' and sensitivity is, therefore, categorised as 'High'.

Smothering and siltation Low rate changes (heavy) Q: Hig

Q: High A: High C: NR

Low Q: High A: Low C: High High
Q: High A: Low C: Low

Modiolus modiolus are unable to actively emerge from sediments if buried. In areas of strong tidal flow where some Modiolus modiolus beds are found, deposits of silt may be removed fairly rapidly, although some silts will be trapped within crevices and spaces. Where currents are weaker, as in some of the sheltered lochs and similar areas where beds occur, deposits may be removed more slowly and impacts may be greater. Mass Accumulation Rates of $0.63\pm0.09~g~cm^2~year-1$) following bottom trawling in Strangford Lough were suggested to act as a driver for potential negative effects on the physiological condition of remnant populations of Modiolus modiolus by Strong & Service (2008). In a series of burial experiments, Hutchison et al. (2016) tested the response of individuals to burial under three depths of sediment (2, 5 and 7cm), three sediment fractions (coarse-1-2mm; medium-fine-0.25-0.95 mm and fine-0.1-0.25 mm) and five burial durations (2,4,8,16,32 days). Modiolus modiolus could not re-emerge from sediments and mortality increased with duration of smothering and the proportion of fine particles in the smothering material, the depth of burial did not alter mortality rates. Buried individuals survived for 8 days without apparent mortality but by 16 days cumulative mortality was greater than 50% (Hutchison et al., 2016).

Sensitivity assessment. The experiments by Hutchison *et al.*, (2016) show that duration of burial is a key factor determining survival, burial under even small amounts of fine sediment (2 cm) for longer than 8 days could lead to significant mortality. Site-specific hydrodynamics that influence

the mobility of deposited sediments will mediate resistance, as the deposit at the pressure benchmark is substantial (30 cm) it is likely that the deposit will persist for some time (particularly if it consists of cohesive, fine particles) before removal. As this biotope may occur in sheltered conditions, resistance is assessed as 'Low' as some mussels may be smothered for longer than a week and begin to die before the overburden is removed. Resilience is assessed as 'Low' and sensitivity is therefore categorised as 'High'.

Not Assessed (NA) Not assessed (NA) Not assessed (NA) Litter

Q: NR A: NR C: NR Q: NR A: NR C: NR Q: NR A: NR C: NR

Not assessed.

Electromagnetic changes No evidence (NEv)
Q: NR A: NR C: NR No evidence (NEv) No evidence (NEv)

Q: NR A: NR C: NR Q: NR A: NR C: NR

No evidence.

Underwater noise No evidence (NEv) No evidence (NEv) No evidence (NEv)

changes Q: NR A: NR C: NR Q: NR A: NR C: NR Q: NR A: NR C: NR

No evidence was found to assess the sensitivity of *Modiolus modiolus* to this pressure. However, experiments have demonstrated that Mytilus edulis show sensitivity to substrate-borne vibration, and it is possible that beds of Modiolus modiolus will also be affected by underwater noise. Behavioural changes (valve closure), in Mytilus edulis, were observed in experiments in in response to vibration stimulus (Roberts et al., 2015). Thresholds were shown to be within the range of vibrations measured in the vicinity of anthropogenic operations such as pile driving and blasting. The responses show that vibration is likely to impact the overall fitness of both individuals and mussel beds of Mytilus edulis due to disruption of natural valve periodicity, which may have ecosystem and commercial implications (Roberts et al., 2015).

Introduction of light or No evidence (NEv) No evidence (NEv) No evidence (NEv) shading Q: NR A: NR C: NR Q: NR A: NR C: NR Q: NR A: NR C: NR

No evidence.

Not relevant (NR) Not relevant (NR) Not relevant (NR) Barrier to species

movement Q: NR A: NR C: NR Q: NR A: NR C: NR Q: NR A: NR C: NR

Not relevant.

Death or injury by Not relevant (NR) Not relevant (NR) Not relevant (NR)

collision Q: NR A: NR C: NR Q: NR A: NR C: NR Q: NR A: NR C: NR

Not relevant' to seabed habitats. NB. Collision by grounding vessels is addressed under 'surface abrasion'.

Date: 2018-04-07

Visual disturbance

Not relevant (NR)

Q: NR A: NR C: NR

Not relevant (NR)

Q: NR A: NR C: NR

Not relevant (NR)

Q: NR A: NR C: NR

Not relevant.

Biological Pressures

Resistance

Resilience

Sensitivity

Genetic modification & translocation of indigenous species

No evidence (NEv)

No evidence (NEv)

No evidence (NEv)

Q: NR A: NR C: NR Q: NR A: NR C: NR Q: NR A: NR C: NR

Habitat restoration projects may translocate stock to repopulate areas of suitable habitat (Elsässer et al., 2013). No evidence was found for detrimental, genetic effects arising from this practice, although there is potential also for the movement of pathogens and non-indigenous, invasive species. In Strangford Lough, restoration efforts translocated Modiolus modiolus clumps within the Lough as it was considered that individuals from outside populations would be less suitable (Fariñas-Franco et al., 2013, 2016). Translocation of individuals was demonstrated to support larval settlement on artificial reefs, when measured against cultch alone and is a useful technique to support habitat restoration (Fariñas-Franco et al., 2016).

Gormley et al., (2015) developed biophysical models for larval dispersal in the Irish Sea validated by DNA studies indicate that populations of *Modiolus modiolus* in the North Irish Sea are connected. Genetic analysis was consistent with those of the biophysical models and indicated moderately significant differentiation between the Northern Ireland populations and those in the Isle of Man and Wales. Simulations of larval dispersal over a 30 day pelagic larval duration (PLD) suggest that connectivity over a spatial scale of 150km is possible between some source and sink populations. However, it appears unlikely that larvae from Northern Ireland will connect directly with sites on the Llon or Isle of Man. It also appears unlikely that larvae from the Llon connect directly to any of the other sites (Gormley et al., 2015). Inter-site differences in shell morphology, reflecting phenotypic differences have been observed between populations that relate to adaptation to local environmental conditions. Translocating individuals with ecophenotypes that are different to local populations may impact on the success of translocation may result in negative impacts on local populations through gene flow.

Introduction or spread of No evidence (NEv) invasive non-indigenous

No evidence (NEv)

No evidence (NEv)

species

Q: NR A: NR C: NR

Q: NR A: NR C: NR

Q: NR A: NR C: NR

No evidence.

Introduction of microbial No evidence (NEv) pathogens

Q: NR A: NR C: NR

No evidence (NEv)

No evidence (NEv)

Q: NR A: NR C: NR Q: NR A: NR C: NR

Brown & Seed (1977) reported a low level of infestation (ca 2%) with pea crabs Pinnotheres sp. in Port Erin, Isle of Man and Strangford Lough. Comely (1978) reported that ca 20% of older specimens, in an ageing population, were damaged or shells malformed by the boring sponge Cliona celata. Infestation by the boring sponge reduces the strength of the shell and may render

the population more intolerant of physical disturbance (see above). However, little other information concerning the effects of parasites or disease on the condition of horse mussels was found.

Shumway (1990) reviewed the effects of algal blooms on shellfish and reported that a bloom of *Gonyaulax tamarensis*(*Protogonyaulax*) was highly toxic to *Modiolus modiolus*. Shumway (1990) also noted that both *Mytilus* spp. and *Modiolus* spp. accumulated paralytic shellfish poisoning (PSP) toxins faster than most other species of shellfish, e.g. horse mussels retained *Gonyaulax tamarensis* toxins for up to 60 days (depending on the initial level of contamination). Landsberg (1996) also suggested that there was a correlation between the incidence of neoplasia or tumours in bivalves and outbreaks of paralytic shellfish poisoning in which bivalves accumulate toxins from algal blooms, although a direct causal effect required further research.

The parasites *Martelia refringens* or other *Marteilia* sp. can cause significant bivalve infections. Although these have been reported to infect *Modiolus modiolus* (Bower *et al.* 2004), no evidence was available to assess the scale of impact and therefore there is not enough evidence to assess sensitivity.

Removal of target Not relevant (NR) Not relevant (NR) Not relevant (NR) Species Q: NR A: NR C: NR Q: NR A: NR C: NR Q: NR A: NR C: NR

Artisanal fisheries have targeted *Modiolus modiolus* as bait for the long-line fishery (Jeffreys 1863; Wiborg 1946) and, more locally, for human consumption around the British Isles (Jeffreys 1863; Holt *et al.* 1998) and the Faroe Islands (Dinesen & Ockelmann 2005). *Modiolus modiolus* is not currently directly targeted in the UK and hence this pressure is considered to be 'Not relevant'. While removal of commercially targeted species that are supported by *Modiolus* beds, such as scallops (*Aequipecten opercularis*), whelks (*Buccinum undatum*) and spider crabs (*Maja brachydactyla*) (Kent *et al.*, 2017), will reduce species richness, the loss of targeted species is unlikely to adversely affect the *Modiolus modiolus* bed through biological effects. The physical effects of dredging for scallops and other targeted species are discussed through the abrasion and penetration pressures. The removal of target species that predate on *Modiolus modiolus* would potentially be beneficial allowing the recruitment of juveniles to the adult population. However, such effects are not directly documented and could not be included in the assessment.

Removal of non-target species

Low

Q: High A: High C: High

LOW Q: High A: Low C: High High Q: High A: Low C: High

Removal of *Modiolus modiolus* within this biotope, as by-catch, will alter the physical structure of the biotope and reduce habitat complexity: these are considered ecological impacts and hence this biotope group is considered to be sensitive to this pressure, at the pressure benchmark. Epifauna associated with the bed is also likely to be damaged and removed as bycatch (Magorrian & Service, 1998) altering the structural complexity of the bed. A study by Garcia *et al.*, (2006) found that bycatch constituted 28% (by weight) of the total catch of a dredge fishery for the scallop *Chlamys islandica*. *Modiolus modiolus* constituted 32% of the by-catch by biomass.

Sensitivity assessment. Resistance is assessed as 'Low' (damage or loss to 25-75% of the population), although the significance of the impact for the bed will depend on the spatial scale of the pressure footprint. Resilience is assessed as 'Low' (2-10 years) and sensitivity is assessed as 'High'. Epifauna associated with the bed is also likely to be damaged and removed.

Bibliography

Anwar, N.A., Richardson, C.A. & Seed, R., 1990. Age determination, growth rate, and population structure of the horse mussel *Modiolus modiolus. Journal of the Marine Biological Association of the United Kingdom*, **70**, 441-457.

Bishop, G.M. & Earll, R., 1984. Studies on the populations of *Echinus esculentus* at the St Abbs and Skomer voluntary Marine Nature Reserves. *Progress in Underwater Science*, **9**, 53-66.

Bishop, G.M., 1985. Aspects of the reproductive ecology of the sea urchin Echinus esculentus L. Ph.D. thesis, University of Exeter, UK.

Brown, R.A. & R. Seed., 1976. *Modiolus modiolus* (L.) - an autoecological study. In *Proceedings of the 11th European Symposium on Marine Biology, Galway, 5-11 October, 1976. Biology of Benthic Organisms* (ed. B.F. Keegan, P.O. Ceidigh & Boaden, P.J.S.), pp. 93-100.

Brown, R.A. & R. Seed., 1976. *Modiolus modiolus* (L.) - an autoecological study. In *Proceedings of the 11th European Symposium on Marine Biology, Galway, 5-11 October, 1976. Biology of Benthic Organisms* (ed. B.F. Keegan, P.O. Ceidigh & Boaden, P.J.S.), pp. 93-100.

Brown, R.A., 1984. Geographical variation in the reproduction of the horse mussel, *Modiolus modiolus* (Mollusca: Bivalvia). *Journal of the Marine Biological Association of the United Kingdom*, **64**, 751-770.

Brown, R.A., 1990. Strangford Lough. The wildlife of an Irish sea lough. The Institute of Irish Studies, Queens University of Belfast.

Bryan, G.W. & Gibbs, P.E., 1991. Impact of low concentrations of tributyltin (TBT) on marine organisms: a review. In: *Metal ecotoxicology: concepts and applications* (ed. M.C. Newman & A.W. McIntosh), pp. 323-361. Boston: Lewis Publishers Inc.

Bryan, G.W., 1984. Pollution due to heavy metals and their compounds. In *Marine Ecology: A Comprehensive, Integrated Treatise on Life in the Oceans and Coastal Waters*, vol. 5. *Ocean Management*, part 3, (ed. O. Kinne), pp.1289-1431. New York: John Wiley & Sons.

Carrington, E., Moeser, G.M., Thompson, S.B., Coutts, L.C., Craig, C.A. 2008. Mussel attachment on rocky shores: The effect of flow on byssus production. *Integrative and Comparative Biology*, **48**, 801-07.

Cole, S., Codling, I.D., Parr, W. & Zabel, T., 1999. Guidelines for managing water quality impacts within UK European Marine sites. *Natura 2000 report prepared for the UK Marine SACs Project.* 441 pp., Swindon: Water Research Council on behalf of EN, SNH, CCW, JNCC, SAMS and EHS. [UK Marine SACs Project.], http://www.ukmarinesac.org.uk/

Collie, J.S., Hermsen, J.M. & Valentine, P.C., 2009. Recolonization of gravel habitats on Georges Bank (northwest Atlantic). *Deep-Sea Research Part II*, **56** (19-20), 1847-1855.

Comely, C.A., 1978. Modiolus modiolus (L.) from the Scottish West coast. I. Biology. Ophelia, 17, 167-193.

Comely, C.A., 1981. The physical and biological condition of *Modiolus modiolus* (L.) in selected Shetland voes. *Proceedings of the Royal Society of Edinburgh*, *Series B*, **80**, 299-321.

Connor, D.W., Allen, J.H., Golding, N., Howell, K.L., Lieberknecht, L.M., Northen, K.O. & Reker, J.B., 2004. The Marine Habitat Classification for Britain and Ireland. Version 04.05. ISBN 1861075618. In JNCC (2015), *The Marine Habitat Classification for Britain and Ireland Version* 15.03. [2019-07-24]. Joint Nature Conservation Committee, Peterborough. Available from https://mhc.jncc.gov.uk/

Connor, D.W., Dalkin, M.J., Hill, T.O., Holt, R.H.F. & Sanderson, W.G., 1997a. Marine biotope classification for Britain and Ireland. Vol. 2. Sublittoral biotopes. *Joint Nature Conservation Committee*, *Peterborough*, *JNCC Report* no. 230, Version 97.06., *Joint Nature Conservation Committee*, *Peterborough*, *JNCC Report* no. 230, Version 97.06.

Cook, R., Fariñas-Franco, J. M., Gell, F. R., Holt, R. H., Holt, T., Lindenbaum, C., Porter, J.S., Seed, R., Skates, L.R., Stringell, T.B. & Sanderson, W.G., 2013. The substantial first impact of bottom fishing on rare biodiversity hotspots: a dilemma for evidence-based conservation. *PloS One*, **8** (8), e69904. DOI https://doi.org/10.1371/journal.pone.0069904

Crisp, D.J. (ed.), 1964. The effects of the severe winter of 1962-63 on marine life in Britain. Journal of Animal Ecology, 33, 165-210.

Davenport, J. & Kjørsvik, E., 1982. Observations on a Norwegian intertidal population of the horse mussel *Modiolus modiolus* (L.). *Journal of Molluscan Studies*, **48**, 370-371.

Davies, C.E. & Moss, D., 1998. European Union Nature Information System (EUNIS) Habitat Classification. *Report to European Topic Centre on Nature Conservation from the Institute of Terrestrial Ecology, Monks Wood, Cambridgeshire*. [Final draft with further revisions to marine habitats.], Brussels: European Environment Agency.

Davoult, D., Gounin, F. & Richard, A., 1990. Dynamique et reproduction de la population d'*Ophiothrix fragilis* (Abildgaard) du détroit du Pas de Calais (Manche orientale). *Journal of Experimental Marine Biology and Ecology*, **138**, 201-216.

Dinesen G., 1999. Modiolus modiolus and the associated fauna. In Bruntse, G., Lein, T.E., Nielsen, R. (eds), Marine benthic algae and invertebrate communities from the shallow waters of the Faroe Islands: a base line study. Kaldbak Marine Biological Laboratory, pp. 66-71.

Dinesen, G.E., & Morton, B., 2014. Review of the functional morphology, biology and perturbation impacts on the boreal, habitat-forming horse mussel *Modiolus modiolus* (Bivalvia: Mytilidae: Modiolinae). *Marine Biology Research*, **10** (9), 845-870.

Dinesen, G.E., Ockelmann, K.W. 2005. Spatial distribution and species distinction of *Modiolus modiolus modiolus* and syntopic Mytilidae (Bivalvia) in Faroese waters (NE Atlantic). BIOFAR Proceedings 2005. *Annales Societas Scientarium Færoenses* (Fróðskapparit), **41**, 125-136.

Eleftheriou, A. & Robertson, M.R., 1992. The effects of experimental scallop dredging on the fauna and physical environment of a shallow sandy community. *Netherlands Journal of Sea Research*, **30**, 289-299.

Elsäßer, B., Fariñas-Franco, J.M., Wilson, C.D., Kregting, L. & Roberts, D., 2013. Identifying optimal sites for natural recovery and restoration of impacted biogenic habitats in a special area of conservation using hydrodynamic and habitat suitability modelling. *Journal of Sea Research*, 77, 11-21.

Erwin, D.G., Picton, B.E., Connor, D.W., Howson, C.M., Gilleece, P. & Bogues, M.J., 1990. Inshore Marine Life of Northern Ireland. Report of a survey carried out by the diving team of the Botany and Zoology Department of the Ulster Museum in fulfilment of a contract with Conservation Branch of the Department of the Environment (N.I.).. Ulster Museum, Belfast: HMSO.

Fariñas-Franco, J. M., Sanderson, W. G., and Roberts, D. 2016. Phenotypic differences may limit the potential for habitat restoration involving species translocation: a case study of shape ecophenotypes in different populations of *Modiolus modiolus* (Mollusca: Bivalvia). *Aquatic Conservation: Marine and Freshwater Ecosystems* 26: 76–94.

Fariñas-Franco, J. M., Sanderson, W. G., and Roberts, D. 2016. Phenotypic differences may limit the potential for habitat restoration involving species translocation: a case study of shape ecophenotypes in different populations of *Modiolus modiolus* (Mollusca: Bivalvia). *Aquatic Conservation: Marine and Freshwater Ecosystems* **26**: 76–94.

Fariñas-Franco, J.M., Allcock, L., Smyth, D. and Roberts, D., 2013. Community convergence and recruitment of keystone species as performance indicators of artificial reefs. *Journal of Sea Research*, **78**, 59-74.

Ford, E., 1923. Animal communities of the level sea-bottom in the water adjacent to Plymouth. *Journal of the Marine Biological Association of the United Kingdom*, **13**, 164-224.

Göransson, P., Karlsson, M., 1998. Knähagen Reef - Pride of the Öresund. A 100 Year Perspective of Biological Diversity in a Marine Coastal Area. Helsingborg. Report to the *Malmöhus County Board and the Environmental Agency of Helsingborg City*,

Gainey, L.F., 1994. Volume regulation in three species of marine mussels. *Journal of Experimental Marine Biology and Ecology*, **181** (2), 201-211.

Gili, J-M. & Hughes, R.G., 1995. The ecology of marine benthic hydroids. *Oceanography and Marine Biology: an Annual Review*, **33**, 351-426.

Gillmor, R.B., 1982. Assessment of intertidal growth and capacity adaptations in suspension-feeding bivalves. . *Marine Biology*, **68**, 277-286.

Gommez, J.L.C. & Miguez-Rodriguez, L.J., 1999. Effects of oil pollution on skeleton and tissues of *Echinus esculentus* L. 1758 (Echinodermata, Echinoidea) in a population of A Coruna Bay, Galicia, Spain. In *Echinoderm Research 1998*. *Proceedings of the Fifth European Conference on Echinoderms*, *Milan*, 7-12 September 1998, (ed. M.D.C. Carnevali & F. Bonasoro) pp. 439-447. Rotterdam: A.A. Balkema.

Gormley, K., Mackenzie, C., Robins, P., Coscia, I., Cassidy, A., James, J., Hull, A., Piertney, S., Sanderson, W. & Porter, J., 2015. Connectivity and dispersal patterns of protected biogenic reefs: implications for the conservation of *Modiolus modiolus* (L.) in the Irish Sea. *PloS one*, 10(12), p.e0143337.

Griffiths, A.B., Dennis, R. & Potts, G.W., 1979. Mortality associated with a phytoplankton bloom off Penzance in Mount's Bay. *Journal of the Marine Biological Association of the United Kingdom*, **59**, 515-528.

Guijarro Garcia, E., Ragnarsson, S. Á. & Eiríksson, H. 2006. Effects of scallop dredging in macrobenthic communities in west Iceland. *ICES Journal of Marine Science*, **63**, 434-443

Guijarro Garcia, E., Ragnarsson, S. Á. & Eiríksson, H. 2006. Effects of scallop dredging in macrobenthic communities in west Iceland. *ICES Journal of Marine Science*, **63**, 434-443

Hammer, L., 1972. Anaerobiosis in marine algae and marine phanerograms. In *Proceedings of the Seventh International Seaweed Symposium, Sapporo, Japan, August 8-12, 1971* (ed. K. Nisizawa, S. Arasaki, Chihara, M., Hirose, H., Nakamura V., Tsuchiya, Y.), pp. 414-419. Tokyo: Tokyo University Press.

Hartnoll, R.G., 1983. Substratum. In Sublittoral ecology. The ecology of the shallow sublittoral benthos (ed. R. Earll & D.G. Erwin), pp. 97-124. Oxford: Clarendon Press.

Henderson, J.T., 1929. Lethal temperatures of Lamellibranchiata. Contributions to Canadian Biology and Fisheries, 4, 395-412.

Hickson, J.S., 1901. Liverpool Marine Biological Committee Memoirs Number V. Alcyonium. Proceedings and Transactions of the Liverpool Biological Society, **15**, 92-113.

Hill, A.S., Brand, A.R., Veale, L.O. & Hawkins, S.J., 1997. Assessment of the effects of scallop dredging on benthic communities. Final Report to MAFF, Contract CSA 2332, Liverpool: University of Liverpool

Hiscock, K., 1983. Water movement. In *Sublittoral ecology*. *The ecology of shallow sublittoral benthos* (ed. R. Earll & D.G. Erwin), pp. 58-96. Oxford: Clarendon Press.

Hiscock, K., Southward, A., Tittley, I. & Hawkins, S., 2004. Effects of changing temperature on benthic marine life in Britain and Ireland. *Aquatic Conservation: Marine and Freshwater Ecosystems*, **14** (4), 333-362.

Hoare, R. & Hiscock, K., 1974. An ecological survey of the rocky coast adjacent to the effluent of a bromine extraction plant. *Estuarine and Coastal Marine Science*, **2** (4), 329-348.

Holt, T.J., Jones, D.R., Hawkins, S.J. & Hartnoll, R.G., 1995. The sensitivity of marine communities to man induced change - a scoping report. *Countryside Council for Wales, Bangor, Contract Science Report*, no. 65.

Holt, T.J., Rees, E.I., Hawkins, S.J. & Seed, R., 1998. Biogenic reefs (Volume IX). An overview of dynamic and sensitivity

characteristics for conservation management of marine SACs. Scottish Association for Marine Science (UK Marine SACs Project), 174 pp.

Hutchison, Z.L., Hendrick, V.J., Burrows, M.T., Wilson, B. & Last, K.S., 2016. Buried Alive: The Behavioural Response of the Mussels, *Modiolus modiolus* and *Mytilus edulis* to Sudden Burial by Sediment. PLoS ONE, 11 (3), e0151471.

Jasim, A.K.N. & Brand, A.R., 1989. Observations on the reproduction of *Modiolus modiolus* in the Isle of Man. *Journal of the Marine Biological Association of the United Kingdom*, **69**, 373-385.

Jeffreys, J.G., 1863. British conchology, or an account of the mollusca which now inhabit the British Isles and surrounding seas, vol. 1-5. London: John van Voorst.

JNCC, 2015. The Marine Habitat Classification for Britain and Ireland Version 15.03. (20/05/2015). Available from https://mhc.jncc.gov.uk/

JNCC, 2015. The Marine Habitat Classification for Britain and Ireland Version 15.03. (20/05/2015). Available from https://mhc.jncc.gov.uk/

JNCC, 2015. The Marine Habitat Classification for Britain and Ireland Version 15.03. (20/05/2015). Available from https://mhc.jncc.gov.uk/

Johansson, G., Eriksson, B.K., Pedersen, M. & Snoeijs, P., 1998. Long term changes of macroalgal vegetation in the Skagerrak area. *Hydrobiologia*, **385**, 121-138.

Jones, L.A., Hiscock, K. & Connor, D.W., 2000. Marine habitat reviews. A summary of ecological requirements and sensitivity characteristics for the conservation and management of marine SACs. *Joint Nature Conservation Committee*, *Peterborough*. (UK *Marine SACs Project report.*). Available from: http://www.ukmarinesac.org.uk/pdfs/marine-habitats-review.pdf

Jones, N.S., 1951. The bottom fauna of the south of the Isle of Man. Journal of Animal Ecology, 20, 132-144.

Julshamn, K. & Andersen, K-J., 1983. Subcellular distribution of major and minor elements in unexposed molluscs in western Norway-III. The distribution and binding ofin the kidney and the digestive system of the horse mussel *Modiolus modiolus*. *Comparative Biochemistry and Physiology*, **75A**, 17-20.

Kain, J.M., 1975a. Algal recolonization of some cleared subtidal areas. Journal of Ecology, 63, 739-765.

Kain, J.M., & Norton, T.A., 1990. Marine Ecology. In *Biology of the Red Algae*, (ed. K.M. Cole & Sheath, R.G.). Cambridge University Press.

Kaiser, M.J. & Spencer, B.E., 1995. Survival of by-catch from a beam trawl. Marine Ecology Progress Series, 126, 31-38.

Kenchington, E.L.R., Gilkinson, K.D., MacIsaac, K.G., Bourbonnais-Boyce, C., Kenchington, T.J., Smith, S.J. & Gordon Jr, D.C., 2006. Effects of experimental otter trawling on benthic assemblages on Western Bank, northwest Atlantic Ocean. *Journal of Sea Research*, **56** (3), 249-270.

Kent, F.E., Mair, J.M., Newton, J., Lindenbaum, C., Porter, J.S. & Sanderson, W.G. 2017. Commercially important species associated with horse mussel (*Modiolus modiolus*) biogenic reefs: A priority habitat for nature conservation and fisheries benefits. *Marine Pollution Bulletin*, **118**: 71-78.

Landsberg, J.H., 1996. Neoplasia and biotoxins in bivalves: is there a connection? Journal of Shellfish Research, 15, 203-230.

Lesser, M. P. & Kruse, V.A., 2004. Seasonal temperature compensation in the horse mussel, *Modiolus modiolus*: metabolic enzymes, oxidative stress and heat shock proteins. *Comparative Biochemistry and Physiology Part A: Molecular and Integrative Physiology*, **137**, 495-504.

Lindenbaum, C., Bennell, J.D., Rees, E.I.S., McClean, D., Cook, W., Wheeler, A.J. & Sanderson, W.G., 2008. Small-scale variation within a *Modiolus modiolus* (Mollusca: Bivalvia) reef in the Irish Sea: I. Seabed mapping and reef morphology. *Journal of the Marine Biological Association of the UK*, **88** (01), 133-141.

Livingstone, D.R. & Pipe, R.K., 1992. Mussels and environmental contaminants: molecular and cellular aspects. In *The mussel* Mytilus: *ecology*, *physiology*, *genetics and culture*, (ed. E.M. Gosling), pp. 425-464. Amsterdam: Elsevier Science Publ. [Developments in Aquaculture and Fisheries Science, no. 25]

Long, D., 2006. BGS detailed explanation of seabed sediment modified Folk classification. Available from: http://www.emodnet-seabedhabitats.eu/PDF/GMHM3_Detailed_explanation_of_seabed_sediment_classification.pdf

Mackie, A.S.Y., Oliver, P.G. & Rees, E.I.S., 1995. Benthic biodiversity in the southern Irish Sea. Studies in Marine Biodiversity and Systematics from the National Museum of Wales. BIOMOR Reports, no. 1.

Magorrian, B.H. & Service, M., 1998. Analysis of underwater visual data to identify the impact of physical disturbance on horse mussel (*Modiolus modiolus*) beds. *Marine Pollution Bulletin*, **36**, 354-359.

Mair, J.M., Moore, C.G., Kingston, P.F. & Harries, D.B., 2000. A review of the status, ecology and conservation of horse mussel *Modiouls modious* beds in Scotland. *Scottish Natural Heritage Commissioned Report*. F99PA08.

May, S.J. & Pearson, T.H., 1995. Effects of oil-industry operations on the macrobenthos of Sullom Voe. *Proceedings of the Royal Society of Edinburgh*, **103B**, 69-97.

Migné, A. & Davoult, D., 1997b. Carbon dioxide production and metabolic parameters in the ophiurid *Ophiothrix fragilis*. *Marine Biology*, **127**, 699-704.

Muschenheim, D.K. & Milligan, T.G., 1998. Benthic boundary level processes and seston modification in the Bay of Fundy (Canada). *Vie et milieu*, *Paris*, **48**, 285-294.

Navarro, J.M. & Thompson, R.J., 1996. Physiological energetics of the horse mussel *Modiolus modiolus* in a cold ocean environment. *Marine Ecology Progress Series*, **138**, 135-148.

Navarro, J.M. & Thompson, R.J., 1997. Biodeposition by the horse mussel *Modiolus modiolus* (Dillwyn) during the spring diatom bloom. *Journal of Experimental Marine Biology and Ecology*, **209**, 1-13.

Newton, L.C. & McKenzie, J.D., 1995. Echinoderms and oil pollution: a potential stress assay using bacterial symbionts. *Marine Pollution Bulletin*, **31**, 453-456.

Nichols, D., 1984. An investigation of the population dynamics of the common edible sea urchin (*Echinus esculentus* L.) in relation to species conservation management. *Report to Department of the Environment and Nature Conservancy Council from the Department of Biological Sciences*, University of Exeter.

Norton, T.A., 1992. Dispersal by macroalgae. British Phycological Journal, 27, 293-301.

O'Brien, P.J. & Dixon, P.S., 1976. Effects of oils and oil components on algae: a review. British Phycological Journal, 11, 115-142.

Ojeda, F.P. & Dearborn, J.H., 1989. Community structure of macroinvertebrates inhabiting the rocky subtidal zone in the Gulf of Maine: seasonal and bathymetric distribution. *Marine Ecology Progress Series*, **57**, 147-161.

OSPAR Commission. 2009. Background document for *Modiolus modiolus* beds. *OSPAR Commission Biodiversity Series*. OSPAR Commission: London. Available from: http://www.ospar.org/documents?v=7193

Pierce, S.K., 1970. The water balance of *Modiolus* (Mollusca: Bivalvia: Mytilidae): osmotic concentrations in changing salinities. *Comparative Biochemistry and Physiology*, **36**, 521-533.

Ramsay, K., Kaiser, M.J., Rijnsdorp, S.D., Craeymeersch, J.A. & Ellis, J., 2000. Impact of trawling on populations of the invertebrate scavenger Asterias rubens. In Effects of fishing on non-target species and habitats. Biological, conservation and socio-economic issues (ed. M.J. Kaiser & S.J. de Groot), pp. 151-162.

Rees, E.I.S., Sanderson, W.G., Mackie, A.S.Y. & Holt, R.H.F., 2008. Small-scale variation within a *Modiolus modiolus* (Mollusca: Bivalvia) reef in the Irish Sea. III. Crevice, sediment infauna and epifauna from targeted cores. *Journal of the Marine Biological Association of the United Kingdom*, **88** (01), 151-156.

Rees, I., 2009. Assessment of *Modiolus modiolus* beds in the OSPAR area. Prepared on behalf of *Joint Nature Conservation Committee*.

Richardson, C.A., Chensery, S.R.N. & Cook, J.M., 2001. Assessing the history of trace metal (Cu, Zn, Pb) contamination in the North Sea through laser ablation - ICP-MS of horse mussel *Modiolus modiolus modiolus Marine Ecology Progress Series*, **211**, 157-167.

Rietema, H., 1993. Ecotypic differences between Baltic and North Sea populations of *Delesseria sanguinea* and *Membranoptera alata*. Botanica Marina, **36**, 15-21.

Roberts, D., Allcock, L., Fariñas-Franco, J.M., Gorman, E., Maggs, C.A., Mahon, A.M., D Smyth, D., Strain, E & Wilson C.D. 2011. *Modiolus Restoration Research Project: Final Report and Recommendations*. Queens University Belfast, Departments of Agriculture and Rural Development, and Northern Ireland Environment Agency: 246 pp.

Roberts, L., Cheesman, S., Breithaupt, T. and Elliott, M., 2015. Sensitivity of the mussel *Mytilus edulis* to substrate-borne vibration in relation to anthropogenically generated noise. *Marine Ecology Progress Series*, **538**, 185-195.

Rowell, T.W., 1967. Some aspects of the ecology, growth and reproduction of the horse mussel Modiolus modiolus., MSc Thesis. Queens' University, Ontario

Schlieper, E., Kowalski, R. & Erman, P., 1958. Beitrag zur öklogisch-zellphysiologishen Charakterisierung des borealen Lamellibranchier Modiolus modiolus L. *Kieler Meeresforsch*, **14**, 3-10.

Sebens, K.P., 1985. Community ecology of vertical rock walls in the Gulf of Maine: small-scale processes and alternative community states. In *The Ecology of Rocky Coasts: essays presented to J.R. Lewis*, *D.Sc.* (ed. P.G. Moore & R. Seed), pp. 346-371. London: Hodder & Stoughton Ltd.

Seed, R. & Brown, R.A., 1975. The influence of reproductive cycle, growth, and mortality on population structure in *Modiolus modiolus* (I.), *Cerastoderma edule* (L.) and *Mytilus edulis* L. (Mollusca: Bivalvia). In *Proceedings of the 9th European Marine Biology Symposium*, *Dunstaffnage Marine Laboratory*, *Oban*, 2-8 October, 1974, (ed. H. Barnes), pp. 257-274.

Seed, R. & Brown, R.A., 1977. A comparison of the reproductive cycles of *Modiolus modiolus* (L.), *Cerastoderma* (=Cardium) edule (L.), and *Mytilus edulis* L. in Strangford Lough, Northern Ireland. *Oecologia*, **30**, 173-188.

Seed, R. & Brown, R.A., 1978. Growth as a strategy for survival in two marine bivalves, *Cerastoderma edule* and *Modiolus modiolus*. *Journal of Animal Ecology*, **47**, 283-292.

Service, M. & Magorrian, B.H., 1997. The extent and temporal variation of disturbance to epibenthic communities in Strangford Lough, Northern Ireland. *Journal of the Marine Biological Association of the United Kingdom*, **77**, 1151-1164.

Service, M., 1998. Recovery of benthic communities in Strangford Lough following changes in fishing practice. *ICES Council Meeting Paper*, CM 1998/V.6, 13pp., Copenhagen: International Council for the Exploration of the Sea (ICES).

Shumway, S.E., 1977. Effect of salinity fluctuations on the osmotic pressure and Na^+ , Ca^{2+} and Mg^{2+} ion concentrations in the hemolymph of bivalve molluscs. *Marine Biology*, **41**, 153-177.

Shumway, S.E., 1990. A review of the effects of algal blooms on shellfish and aquaculture. *Journal of the World Aquaculture Society*, **21**, 65-104.

Smaal, A.C., 1994. Theme V: The response of benthic suspension feeders to environmental changes. The Oosterschelde Estuary

(The Netherlands): A case study of a changing ecosystem. Hydrobiologia, 282-283, 355-357.

Smith, J.E. (ed.), 1968. 'Torrey Canyon'. Pollution and marine life. Cambridge: Cambridge University Press.

Stachowitsch, M., 1984. Mass mortality in the Gulf of Trieste: the course of community destruction. *Marine Ecology, Pubblicazione della Statione Zoologica di Napoli*, **5**, 243-264.

Strain, E. M. A., Allcock, A. L., Goodwin, C. E., Maggs, C. A., Picton, B. E., & Roberts, D. 2012. The long-term impacts of fisheries on epifaunal assemblage function and structure, in a Special Area of Conservation. *Journal of Sea Research*, **67**(1), 58-68.

Strong, J.A., and Service, M. 2008 Historical chronologies of sedimentation and heavy metal contamination in Strangford Lough, Northern Ireland, *Biology and Environment: Proceedings of the Northern Irish Academy* 108B: 109-126

Suchanek, T.H., 1985. Mussels and their role in structuring rocky shore communities. In *The Ecology of Rocky Coasts: essays presented to J.R. Lewis, D.Sc.*, (ed. P.G. Moore & R. Seed), pp. 70-96.

Suchanek, T.H., 1993. Oil impacts on marine invertebrate populations and communities. American Zoologist, 33, 510-523.

Theede, H., Ponat, A., Hiroki, K. & Schlieper, C., 1969. Studies on the resistance of marine bottom invertebrates to oxygen-deficiency and hydrogen sulphide. *Marine Biology*, **2**, 325-337.

Tillin, H. & Tyler-Walters, H., 2014. Assessing the sensitivity of subtidal sedimentary habitats to pressures associated with marine activities. Phase 2 Report – Literature review and sensitivity assessments for ecological groups for circalittoral and offshore Level 5 biotopes. *JNCC Report* No. 512B, 260 pp. Available from: www.marlin.ac.uk/publications

Ursin, E., 1960. A quantitative investigation of the echinoderm fauna of the central North Sea. *Meddelelser fra Danmark Fiskeri-og-Havundersogelser*, **2** (24), pp. 204.

Veale, L.O., Hill, A.S., Hawkins, S.J. & Brand, A.R., 2000. Effects of long term physical disturbance by scallop fishing on subtidal epifaunal assemblages and habitats. *Marine Biology*, **137**, 325-337.

Warner, G.F. & Woodley, J.D., 1975. Suspension feeding in the brittle star Ophiothrix fragilis. Journal of the Marine Biological Association of the United Kingdom, 55, 199-210.

Warner, G.F., 1971. On the ecology of a dense bed of the brittle star *Ophiothrix fragilis*. *Journal of the Marine Biological Association of the United Kingdom*, **51**, 267-282.

Wiborg, F.K., 1946. Undersøkelser over oskellet (Modiolus modiolus (L.)). Fiskeridirektoratets Skrifter (ser. Havundsrsøkelser), 8, 85.

Widdows J., Lucas J.S., Brinsley M.D., Salkeld P.N. & Staff F.J., 2002. Investigation of the effects of current velocity on mussel feeding and mussel bed stability using an annular flume. *Helgoland Marine Research*, **56**(1), 3-12.

Widdows, J., Donkin, P., Brinsley, M.D., Evans, S.V., Salkeld, P.N., Franklin, A., Law, R.J. & Waldock, M.J., 1995. Scope for growth and contaminant levels in North Sea mussels *Mytilus edulis*. *Marine Ecology Progress Series*, **127**, 131-148.

Wildish, D. & Peer, D., 1983. Tidal current speed and production of benthic macrofauna in the lower Bay of Fundy. *Canadian Journal of Fisheries and Aquatic Sciences*, **40** (S1), s309-s321.

Wildish, D.J. & Fader, G.B.J., 1998. Pelagic-benthic coupling in the Bay of Fundy. Hydrobiologia, 375/376, 369-380.

Wildish, D.J. & Kristmanson, D.D., 1984. Importance of mussels of the benthic boundary layer. *Canadian Journal of Fisheries and Aquatic Sciences*, **41**, 1618-1625.

Wildish, D.J. & Kristmanson, D.D., 1985. Control of suspension feeding bivalve production by current speed. *Helgolander Meeresuntersuchungen*, **39**, 237-243.

Wildish, D.J., Akage, H.M. & Hamilton, N., 2000. Effects of velocity on horse mussel initial feeding behaviour. *Canadian Technical Report of Fisheries and Aquatic Sciences*, no. 2325, 34pp.

Wildish, D.J., Fader, G.B.J., Lawton, P. & MacDonald, A.J., 1998. The acoustic detection and characteristics of sublittoral bivalve reefs in the Bay of Fundy. *Continental Shelf Research*, **18**, 105-113.

Witman, J.D., 1984. Ecology of rocky subtidal communities: the role of Modiolus modiolus (L.) and the influence of disturbance, competition and mutalism., Ph.D. thesis. University of New Hampshire, Durham, USA.

Witman, J.D., 1985. Refuges, biological disturbance and rocky subtidal community structure in New England. *Ecological Monographs*, **55**, 421-445.

Young, G.A., 1985. Byssus thread formation by the mussel *Mytilus edulis*: effects of environmental factors. *Marine Ecology Progress Series*, **24**, 261-271.