Moerella spp. with venerid bivalves in infralittoral gravelly sand

MarLIN – Marine Life Information Network
Marine Evidence–based Sensitivity Assessment (MarESA) Review

Dr Heidi Tillin

2016-06-01

A report from:

The Marine Life Information Network, Marine Biological Association of the United Kingdom.

Please note. This MarESA report is a dated version of the online review. Please refer to the website for the most up-to-date version [https://www.marlin.ac.uk/habitats/detail/1111]. All terms and the MarESA methodology are outlined on the website (https://www.marlin.ac.uk)

This review can be cited as:

Tillin, H.M. 2016. [Moerella] spp. with venerid bivalves in infralittoral gravelly sand. In Tyler-Walters H. and Hiscock K. (eds) *Marine Life Information Network: Biology and Sensitivity Key Information Reviews*, [online]. Plymouth: Marine Biological Association of the United Kingdom. DOI https://dx.doi.org/10.17031/marlinhab.1111.1

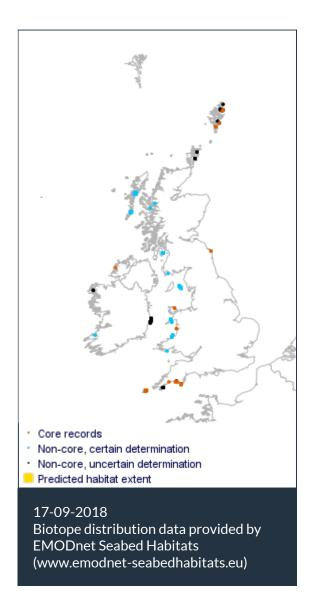


The information (TEXT ONLY) provided by the Marine Life Information Network (MarLIN) is licensed under a Creative Commons Attribution-Non-Commercial-Share Alike 2.0 UK: England & Wales License. Note that images and other media featured on this page are each governed by their own terms and conditions and they may or may not be available for reuse. Permissions beyond the scope of this license are available here. Based on a work at www.marlin.ac.uk









Researched by Dr Heidi Tillin Refereed by Admin

Summary

■ UK and Ireland classification

EUNIS 2008	A5.133	Moerella spp. with venerid bivalves in infralittoral gravelly sand		
JNCC 2015	SS.SCS.ICS.MoeVen	Moerella spp. with venerid bivalves in infralittoral gravelly sand		
JNCC 2004	SS.SCS.ICS.MoeVen	Moerella spp. with venerid bivalves in infralittoral gravelly sand		
1997 Biotope				

Description

Infralittoral medium to coarse sand and gravelly sand which is subject to moderately strong water movement from tidal streams may be characterized by *Moerella* spp. with the polychaete *Glycera lapidum* (agg.) and venerid bivalves. Typical species include *Moerella pygmaea* or *Moerella donacina*

with other robust bivalves such as *Dosinia lupinus*, *Timoclea ovata*, *Goodallia triangularis* and Chamelea gallina. Other infauna include nephtyd and spionid polychaetes and amphipod crustacea. Another important component of this biotope in some areas is the bivalve *Spisula solida* (see Kullhne & Rachnor, 1996) which may be common or abundant. In conjunction with FfabMag this biotope may form part of the 'Shallow Venus Community', the 'Boreal Off-shore Sand Association' and the '*Goniadella-Spisula* association' of previous workers (see Petersen, 1918; Jones, 1951; Thorson, 1957; Salzwedel *et al.*, 1985). Epifaunal communities may be reduced in this biotope when compared to FfabMag; both types may have surface sand waves which may be indicative of the presence of venerid bivalves (Warwick & Davies, 1977). This hypothesis, however, requires testing. Remote grab sampling is likely to under-estimate venerid bivalves and other deep-burrowing and more dispersed species such as *Paphia*, *Ensis* and *Spatangus*. In southern areas of the UK and the North Sea, in slightly siltier sand and shelly sand, SCS.MoeVen may give way to the other *Spisula* biotope SSA.SsubNhom. Together these two biotopes replace the old biotope IGS.Sell (JNCC, 2015).

↓ Depth range

0-5 m, 5-10 m, 10-20 m

Additional information

_

✓ Listed By

- none -

Solution Further information sources

Search on:



Sensitivity review

Sensitivity characteristics of the habitat and relevant characteristic species

The biotope description and characterizing species are taken from JNCC (2015). This sedimentary biotope is characterized by medium to coarse sand and gravelly sand. The exposure to tidal streams leads to sediment movement and transport reducing the epifaunal and macroalgal component, as these require more stable sediments. The sediments and hydrodynamics are considered to be key physical factors structuring the biotope and their sensitivity is, therefore, considered for pressures that may lead to alterations. The macroalgae and other epifauna are therefore not considered characterizing. The species present that characterize the biotope are typically robust bivalves including Moerella (now Tellina) spp. and the venerid bivalves Dosinia lupinus, Timoclea ovata, and Chamelea gallina. Bivalves from other families may be present including Goodallia triangularis, Paphia spp., Ensis spp. and Spisula solida which may be locally important in some biotopes. Other infauna include the polychaete Glycera lapidum (agg.); nephtyd polychaetes, including Nephtys cirrosa; spionid polychaetes such as Spio filicornis and Spiophanes bombyx; and amphipods. Echinoderms, including Amphipholis squamata; Echinocyamus pusillus; and Spatangus purpureus, may be present. The bivalves are considered the key characterizing species and the sensitivity assessments focus on these while evidence for the polychaetes and other species are considered generally.

Resilience and recovery rates of habitat

This biotope may recover from impacts via *in-situ* repair of damaged individuals, migration of adults of mobile species such as the errant polychaetes *Glycera lapidum* and *Nephtys cirrosa*, amphipods and urchins. Adults may also be transported in the water column following washout from sediments. Storm events may lead to the displacement of large numbers of individuals. Most bivalves will be able to reposition within the sediment and some, such as *Glycymeris glycymeris*, are also able to move and to relocate following displacement and disturbance (Thomas, 1975). For immobile species or where depopulation has occurred over a large area, recovery will depend on recolonization by pelagic larvae.

A large number of species are recorded in the biotope and there may be large natural variation in species abundance over the course of a year or between years (see Dauvin, 1985 for *Timoclea ovata*; Fahy *et al.*, 2003 for *Spisula solida*; Sardá *et al.*, 1999 multispecies). These variations may not alter the biotope classification where habitat parameters, such as sediment type, remain as described in the classification and many of the characteristic species groups are present. For many of the bivalve species studied, recruitment is sporadic and depends on a successful spat fall but recruitment by the characterizing polychaetes may be more reliable. However, due to the large number of pre- and post-recruitment factors such as food supply, predation, and competition, recruitment of venerid bivalves and other species is unpredictable (Olafsson *et al.*, 1994).

The life history characteristics of the characterizing bivalves and polychaetes and other species were reviewed. Little information was found for *Moerella* spp. Morton (2009) noted that despite the wide global distribution of the characterizing venerid bivalve, *Timoclea ovata*, little was known about its anatomy or basic biology. This appears to be the case for many of the other characterizing venerid bivalves and much more information was available for the polychaete species that occur in this biotope. Two linked factors that may explain this are the greater research effort in soft sediments with higher mud contents where sampling is easier than in coarse sediments. Venerid bivalves are also considered to be under-represented in grab samples (JNCC,

2015), so less is known of their occurrence on ecological and impact gradients.

The venerid bivalves in the biotope reach sexual maturity within two years, spawn at least once a year and have a pelagic dispersal phase (Guillou & Sauriau, 1985; Dauvin, 1985). No information was found concerning number of gametes produced, but the number is likely to be high as with other bivalves exhibiting planktotrophic development (Olafsson *et al.*, 1994). Recruitment in venerids is likely to be episodic, some species such as *Chamelea gallina* may be long-lived (11-20 years). The long lifespan & slow growth rate suggest that this group is likely to take several years, even if initial recolonization were to occur rapidly (MES 2010). Dauvin (1985) reported that *Timoclea ovata* (studied as *Venus ovata*) recruitment occurred in July-August in the Bay of Morlaix. However, the population showed considerable pluriannual variations in recruitment, which suggests that recruitment is patchy and/or post settlement processes are highly variable.

The species that are present in the biotope can be broadly characterized as either opportunist species that rapidly colonize disturbed habitats and increase in abundance, or species that are larger and longer-lived and that may be more abundant in an established, mature assemblage.

Species with opportunistic life strategies (small size, rapid maturation and short lifespan of 1-2 years with production of large numbers of small propagules), include the bivalve Spisula solida; and the polychaetes Spiophanes bombyx, Spio filicornis, and Chaetozone setosa; also cumaceans; barnacles Balanus crenatus; and the tube worm Spirobranhchus (formerly Pomatoceros) lamarckii. These are likely to recolonize disturbed areas first, although the actual pattern will depend on recovery of the habitat, season of occurrence and other factors. The recovery of bivalves that recruit episodically and the establishment of a representative age-structured population for larger, longer lived organisms may require longer than two years. In an area that had been subjected to intensive aggregate extraction for 30 years, abundances of juvenile and adults Nephtys cirrosa had greatly increased three years after extraction had stopped (Mouleaert & Hostens, 2007). An area of sand and gravel subject to chronic working for 25 years had not recovered after 6 years when compared to nearby reference sites unimpacted by operations (Boyd et al., 2005). The characterizing Moerella (now Tellina) spp. are a relatively long-lived genus (6-10 years; MES, 2008, 2010) and the number of eggs is likely to be fewer than genera that have planktotrophic larvae. Similarly, Chamelea sp. and Dosinia sp. are long lived (11-20 years and up to 20 years, respectively; MES, 2008, 2010). While recruitment may be rapid, restoration of the biomass by growth of the colonizing individuals is likely to take many years.

Other longer lived species that may represent a more developed and stable assemblage include the polychaete *Owenia fusiformis* which lives for 4 years and reproduces annually (Gentil *et al.*, 1990). *Nepthys* species and *Glycera* spp. are also longer-lived. *Glycera* are monotelic having a single breeding period towards the end of their life but may recover through migration and may persist in disturbed sediments through their ability to burrow (Klawe & Dickie, 1957). *Glycera* spp. have a high potential rate of recolonization of sediments, but the relatively slow growth-rate and long lifespan suggests that recovery of biomass following initial recolonization by post-larvae is likely to take several years (MES Ltd, 2010). Following dredging of subtidal sands in summer and autumn to provide material for beach nourishment in the Bay of Blanes, (north-west Mediterranean sea, Spain) recovery was tracked by Sardá *et al.* (2000). Recolonization in the dredged habitats was rapid, with high densities of *Spisula subtruncata* and *Owenia fusiformis* in the spring following dredging, although most of these recruits did not survive summer. However, *Glycera* spp. and *Protodorvillea kefersteini* had not recovered within two years (Sardá *et al.*, 2000).

A number of studies have tracked recovery of sand and coarse sand communities following

disturbance from fisheries (Gilkinson *et al.*, 2005) and aggregate extraction (Boyd *et al.*, 2005). The available studies confirm the general trend that, following severe disturbance, habitats are recolonized rapidly by opportunistic species (Pearson & Rosenberg, 1978). Experimental deployment of hydraulic clam dredges on a sandy seabed on Banquereau, on the Scotian Shelf, eastern Canada showed that within 2 years of the impact, polychaetes and amphipods had increased in abundance after 1 year (Gilklinson *et al.*, 2005). Two years after dredging, abundances of opportunistic species were generally elevated relative to pre-dredging levels while communities had become numerically dominated (50-70%) by *Spiophanes bombyx* (Gilkinson *et al.*, 2005). Van Dalfsen *et al.* (2000) found that polychaetes recolonized a dredged area within 5-10 months (reference from Boyd *et al.*, 2005), with biomass recovery predicted within 2-4 years. The polychaete and amphipods are therefore likely to recover more rapidly than the characterizing bivalves and the biotope classification may revert, during recovery, to a polychaete dominated biotope.

Sardá et al. (1999) tracked annual cycles within a Spisula community in Bay of Blanes (north west Mediterranean sea, Spain) for 4 years. Macroinfaunal abundance peaked in spring, decreased sharply throughout the summer, with low density in autumn and winter. The observed trends were related to a number of species, including many that characterize this biotope such as Owenia fusiformis; Glycera sp.; Protodorvillea kefersteini; Mediomastus fragilis; Spisula subtruncata; and Branchiostoma lanceolatum. The Spisula subtruncata populations were dominated by juveniles, with high abundances in spring followed by declines in summer, with very few survivors 3 months after recruitment. Inter-annual differences in recruitment of Owenia fusiformis were apparent and this species showed spring/summer increases. Mediomastus fragilis also had spring population peaks but more individuals persisted throughout the year. Protodorvillea kefersteini exhibited a similar pattern with spring recruitment and a population that persisted throughout the year.

Where impacts also alter the sedimentary habitat, recovery of the biotope will also depend on recovery of the habitat to the former condition to support the characteristic biological assemblage. Recovery of sediments will be site-specific and will be influenced by currents, wave action and sediment availability (Desprez, 2000). Except in areas of mobile sands, the process tends to be slow (Kenny & Rees, 1996; Desprez, 2000 and references therein). Boyd *et al.* (2005) found that in a site subject to long-term extraction (25 years), extraction scars were still visible after six years and sediment characteristics were still altered in comparison with reference areas, with ongoing effects on the biota.

Resilience assessment. Where resistance is 'None' or 'Low' and an element of habitat recovery is required, resilience is assessed as 'Medium' (2-10 years), based on evidence from aggregate recovery studies in similar habitats including Boyd *et al.* (2005). Where resistance of the characterizing species is 'Low' or 'Medium' and the habitat has not been altered, resilience is assessed as 'High' as, due to the number of characterizing species and variability in recruitment patterns, it is likely that the biotope would be considered representative and hence recovered after two years although some parameters such as species richness, abundance and biotopes may be altered. Recovery of the seabed from severe physical disturbances that alter sediment character may also take up to 10 years or longer (Le Bot *et al.*, 2010), although extraction of gravel may result in more permanent changes and this will delay recovery.

NB: The resilience and the ability to recover from human induced pressures is a combination of the environmental conditions of the site, the frequency (repeated disturbances versus a one-off event) and the intensity of the disturbance. Recovery of impacted populations will always be mediated by stochastic events and processes acting over different scales including, but not limited to, local

habitat conditions, further impacts and processes such as larval-supply and recruitment between populations. Full recovery is defined as the return to the state of the habitat that existed prior to impact. This does not necessarily mean that every component species has returned to its prior condition, abundance or extent but that the relevant functional components are present and the habitat is structurally and functionally recognisable as the initial habitat of interest. It should be noted that the recovery rates are only indicative of the recovery potential.

Hydrological Pressures

Resistance Resilience Sensitivity

Temperature increase (local)

Medium High Low

Q: High A: Low C: Medium Q: High A: Low C: Medium Q: High A: Low C: Medium

Davenport & Davenport (2005) demonstrated that the limits of thermal tolerance to high and low temperatures reflect distribution of intertidal macroinvertebrate species. Species that occur highest on the shore are more tolerant of a wider range of temperatures than species that occurred low on the shore or subtidally. As subtidal biotopes are less exposed to temperature fluctuations, the characterizing species may be less able to tolerate temperature fluctuations.

No direct evidence was found to support assessment of this pressure. Very few laboratory studies have been carried out on the characterizing species and the assessment relies on information on larvae in the plankton or monitoring of settlement and records of species distribution. Species from different areas may be acclimated to prevailing conditions and life histories may vary, e.g. *Chamelea gallina* longevity varies between populations (Gaspar *et al.*, 2004) as does the longevity of *Amphipholis squamata* in different locations and habitats (Emson *et al.*, 1989).

Kröncke *et al.* (1998) examined long-term changes in the macrofauna in the subtidal zone off Norderney, one of the East Frisian barrier islands. The analysis suggested that macrofauna were severely affected by cold winters whereas storms and hot summers have no impact on the benthos. A long-term increase in temperature might cause a shift in species composition. Long-term analysis of the North Sea pelagic system has identified yearly variations in larval abundance of Echinodermata, Arthropoda, and Mollusca larvae that correlate with sea surface temperatures. Larvae of benthic echinoderms and decapod crustaceans increased after the mid-1980s, coincident with a rise in North Sea sea surface temperature, whereas bivalve larvae underwent a reduction (Kirby *et al.*, 2008). An increase in temperature may alter larval supply and in the long-term, and over large spatial scales, may result in changes in community composition.

Temperature cues influence the timing of gametogenesis and spawning in several species present in the biotope. Seasonal variations in reproductive cycle of *Spisula solida* were studied at a site off Vilamoura, southern Portugal. The onset of spawning took place in February when the seawater temperature began to increase and spawning ended in May. It is possible that *Spisula solida* does not spawn at a definite temperature, rather responding to the increase in seawater temperature (Gaspar & Monteiro, 1999). Many polychaete species including *Mediomastus fragilis*, *Owenia fusiformis* and *Protodorvillea kefersteini* also show spring/early summer recruitment (Sardá et al., 1999).

The characterizing bivalve *Timoclea ovata* has a wide distribution from northern Norway and Iceland south to west Africa. It is also recorded from the Canary Islands, the Azores and the Mediterranean and Black Sea (Morton, 2009). *Goodallia triangularis* also has a widespread distribution in the Atlantic coasts of Europe to the Mediterranean and north-western Africa

(Giribet & Pelas, 1999). Polychaetes and other species associated with the biotope may also have wide global distributions. *Mediomastus fragilis* has been recorded throughout the British Isles (NBN, 2015) and in the Mediterranean (Serrano *et al.*, 2011). *Glycera lapidum* is found in the northeastern Atlantic, Mediterranean, North Sea, Skagerrak and Kattegat (Marine Species Identification Portal). *Protodorvillea kefersteini* can be found in the north Atlantic to North Sea and English Channel, Mediterranean and Black Sea (Marine Species Identification Portal).

Sensitivity assessment. Little evidence was available to assess this pressure. Assemblages in fine sands that contain many of the characterizing species occur in the Mediterranean (see resilience section Sardá et al., 1999; Sardá et al., 2000), where temperatures are higher than experienced in the UK. It is considered likely, therefore, that a chronic change in temperature at the pressure benchmark would be tolerated by species with a wide distribution or that some species or groups of species would be resisant. An acute change may exceed thermal tolerances or lead to spawning or other biological effects. These effects may be sub-lethal or result in the removal of only a proportion of less tolerant species. Biotope resistance is therefore assessed as 'Medium' and resilience is assessed as 'High'. Biotope sensitivity is therefore assessed as 'Low'.

Temperature decrease (local)

Medium

High

Low

ocal) Q: High A: Medium C: Medium

Q: High A: Low C: Medium

Q: High A: Low C: Medium

Davenport & Davenport (2005) demonstrated that the limits of thermal tolerance to high and low temperatures reflect the distribution of intertidal macroinvertebrate species. Species that occur highest on the shore are more tolerant of a wider range of temperatures than species that occurred low on the shore or subtidally. As subtidal biotopes are less exposed to temperature fluctuations the characterizing species may be less able to tolerate temperature fluctuations.

The characterizing bivalve *Timoclea ovata* has a wide distribution from northern Norway and Iceland south to west Africa. It is also recorded from the Canary Islands, the Azores and the Mediterranean and Black Sea (Morton, 2009). *Goodallia triangularis* also has a widespread distribution in the Atlantic coasts of Europe to the Mediterranean and north-western Africa (Giribet & Pelas, 1999). Polychaetes and other species associated with the biotope may also have wide global distributions. *Mediomastus fragilis* has been recorded throughout the British Isles (NBN, 2015) and in the Mediterranean (Serrano *et al.*, 2011). *Glycera lapidum* is found in the northeastern Atlantic, Mediterranean, North Sea, Skagerrak and Kattegat (Marine Species Identification Portal). *Protodorvillea kefersteini* can be found in the north Atlantic to North Sea and English Channel, Mediterranean and Black Sea (Marine Species Identification Portal).

Long-term analysis of the North Sea pelagic system has identified yearly variations in larval abundance of Echinodermata, Arthropoda, and Mollusca larvae that correlate with sea surface temperatures. Larvae of benthic echinoderms and decapod crustaceans increased after the mid-1980s, coincident with a rise in North Sea sea surface temperature, whereas bivalve larvae underwent a reduction (Kirby *et al.*, 2008). A decrease in temperature may alter larval supply and in the long-term, and over large spatial scales, may result in changes in community composition.

Sensitivity assessment. Many of the characterizing species are found in more northern waters than the UK and may be adapted to colder temperatures. Plankton studies suggest that colder waters may favour bivalve larvae. An acute change may exceed thermal tolerances or lead to spawning or other biological effects. These effects may be sub-lethal or remove only a proportion of less tolerant species. Biotope resistance is therefore assessed as 'Medium' and resilience is assessed as 'High'. Biotope sensitivity is therefore assessed as 'Low'.

Salinity increase (local)





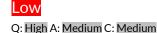


This biotope occurs in full salinity but is also found in the outer reaches of estuaries where some salinity fluctuations may be experienced so that the characterizing species may tolerate some changes in salinity. No directly relevant evidence was found to assess this pressure. A study from the Canary Islands indicates that exposure to high salinity effluents (47-50 psu) from desalination plants alter the structure of biological assemblages, reducing species richness and abundance (Riera *et al.*, 2012). Bivalves and amphipods appear to be less tolerant of increased salinity than polychaetes and were largely absent at the point of discharge. Polychaetes, including species or genera that occur in this biotope, such as *Spio filicornis*, *Glycera* spp. and *Lumbrineris* sp., were present at the discharge point (Riera *et al.*, 2012).

The ophiuroid *Amphipholis squamata* has been recorded in areas of high salinity (52-55 ppt) in the Arabian Gulf (Price, 1982), indicating local acclimation may be possible.

Sensitivity assessment. High saline effluents alter the structure of biological assemblages. Polychaete species may be more tolerant than bivalves so that an increase in salinity may lead to a shift in community composition so that the biotope may alter to resemble the polychaete dominated SS.SCS.CCS.MedLumVen, that occurs in similar conditions. Biotope resistance is therefore assessed as 'Low' and resilience as 'Medium', as bivalve recovery may depend on episodic recruitment. Biotope sensitivity is assessed as 'Medium'.

Salinity decrease (local)







Q: High A: Low C: Medium

The biotope is found in open coast and estuaries with strong water movement. This biotope occurs in full salinity but is also found in the outer reaches of estuaries where some salinity fluctuations may be experienced so that the characterizing species may tolerate some changes in salinity. As this biotope occurs at the sublittoral fringe, some reductions in salinity may be experienced during periods of high rainfall that dilute seawater.

Sensitivity assessment. A reduction in salinity may result in changes in biotope composition as some sensitive species are lost and replaced by typical estuarine species more tolerant of the changed conditions, such as *Nephtys cirrosa*, *Limecola balthica*, and *Bathyporeia* spp. so that the biotope may be reclassified as SS.SSa.SSaVS.NcirLim. Biotope resistance is therefore assessed as 'Low' and resilience as 'Medium', as bivalve recovery may depend on episodic recruitment. Biotope sensitivity is assessed as 'Medium'.

Water flow (tidal current) changes (local)





Not sensitive
Q: High A: Medium C: High

This biotope is recorded in areas where tidal flow varies between moderately strong (0.5-1.5 m/s) and weak (>0.5 m/s) (JNCC, 2015). Sands are less cohesive than mud sediments and a change in water flow at the pressure benchmark may alter sediment transport patterns within the biotope. Hjulström (1939) concluded that fine sand (particle diameter of 0.3-0.6 mm) was easiest to erode and required a mean velocity of 0.2 m/s. Erosion and deposition of particles greater than 0.5 mm require a velocity >0.2 m/s to alter the habitat. The topography of this habitat is shaped by currents and wave action that influence the formation of ripples in the sediment. Specific fauna

may be associated with troughs and crests of these bedforms and may form following an increase in water flow, or disappear following a reduction in flow.

Many of the species occur in a range of sediment types, which, given the link between hydrodynamics and sediment type, suggests that these species are not sensitive to changes in water flow at the pressure benchmark. Timoclea ovata occur in muddy sands in areas that are sheltered and where fine sediments are deposited. Glycera spp. are found in areas with strong tidal streams where sediments are mobile (Roche et al., 2007) and in extremely sheltered areas (Connor et al., 2004). Owenia fusiformis is found in front of river outlets in the Mediterranean and can be subject to a wide range of water velocities. The tubes of Owenia fusiformis and Lanice conchilega can stabilize the sediment and reduce water movement related stresses on the benthos (Somaschini, 1993).

Sensitivity assessment. This biotope occurs in areas subject to moderately strong water flows and these are a key factor maintaining the clean sand habitat. Changes in water flow may alter the topography of the habitat and may cause some shifts in abundance. However, a change at the pressure benchmark (increase or decrease) is unlikely to affect biotopes that occur in mid-range flows and biotope sensitivity is therefore assessed as 'High' and resilience is assessed as 'High', so the biotope is considered to be 'Not sensitive'.

Emergence regime changes

Not relevant (NR) Q: NR A: NR C: NR

Not relevant (NR) Q: NR A: NR C: NR

Not relevant (NR)

Q: NR A: NR C: NR

Changes in emergence are 'Not relevant' to this biotope which is restricted to fully subtidal habitats.

Wave exposure changes High (local)

Q: High A: Low C: NR

High

Q: High A: High C: High

Not sensitive

Q: Low A: Low C: Low

As this biotope occurs in infralittoral habitats, it is not directly exposed to the action of breaking waves. Associated polychaete species that burrow are protected within the sediment but the characterizing bivalves would be exposed to oscillatory water flows at the seabed. They and other associated species may be indirectly affected by changes in water movement where these impact the supply of food or larvae or other processes. No specific evidence was found to assess this pressure. As the biotope SS.SCS.ICS.MoeVen occurs in habitats that are exposed moderately exposed and sheltered from wave action (JNCC, 2015) but exposed to tidal streams, it is more likely that currents and substratum, rather than wave action, are significant factors determining species composition

Sensitivity assessment. The range of wave exposures experienced by SS.SCS.ICS.MoeVen is considered to indicate, by proxy, that the biotope would have 'High' resistance and by default 'High' resilience to a change in significant wave height at the pressure benchmark. The biotope is therefore classed as 'Not sensitive'.

A Chemical Pressures

Resistance

Resilience

Sensitivity

Transition elements & organo-metal contamination

Not Assessed (NA)

Not assessed (NA)

Not assessed (NA)

Q: NR A: NR C: NR

Q: NR A: NR C: NR

Q: NR A: NR C: NR

This pressure is **Not assessed** but evidence is presented where available.

The capacity of bivalves to accumulate heavy metals in their tissues, far in excess of environmental levels, is well known. Reactions to sub-lethal levels of heavy metal stressors include siphon retraction, valve closure, inhibition of byssal thread production, disruption of burrowing behaviour, inhibition of respiration, inhibition of filtration rate, inhibition of protein synthesis and suppressed growth (see review by Aberkali & Trueman, 1985). No evidence was found directly relating to *Fabulina fabula*. However, inferences may be drawn from studies of a closely related species. Stirling (1975) investigated the effect of exposure to copper on *Tellina tenuis*. The 96 hour LC50 for Cu was 1000 µg/l. Exposure to Cu concentrations of 250 µg/l and above inhibited burrowing behaviour and would presumably result in greater vulnerability to predators. Similarly, burial of the venerid bivalve, *Venerupis senegalensis*, was inhibited by copper spiked sediments, and at very high concentrations, clams closed up and did not bury at all (Kaschl & Carballeira, 1999). The copper 10 day LC50 for *Venerupis senegalensis* was found to be 88 µg/l in sandy sediments (Kaschl & Carballeira, 1999).

Echinoderms are also regarded as being intolerant of heavy metals (e.g. Bryan, 1984; Kinne, 1984) while polychaetes are tolerant (Bryan, 1984). Owenia fusiformis from the south coast of England were found to have loadings of 1335 μ g Cu per gram bodyweight and 784 μ g Zn per gram bodyweight. The metals were bound in spherules within the cells of the gut (Gibbs *et al.*, 2000). No mention was made of any ill effects of these concentrations of metal within the body and it is presumed that Owenia fusiformis is tolerant of heavy metal contamination. Rygg (1985) classified Lumbrineris spp. as non-tolerant of Cu (species only occasionally found at stations in Norwegian fjords where Cu concentrations were >200 ppm (mg/kg)).

Hydrocarbon & PAH contamination

Not Assessed (NA)

Not assessed (NA)

Not assessed (NA)

Q: NR A: NR C: NR

Q: NR A: NR C: NR

Q: NR A: NR C: NR

This pressure is **Not assessed** but evidence is presented where available.

Suchanek (1993) reviewed the effects of oil on bivalves. Generally, contact with oil causes an increase in energy expenditure and a decrease in feeding rate, resulting in less energy available for growth and reproduction. Sublethal concentrations of hydrocarbons also reduce byssal thread production (thus weakening attachment) and infaunal burrowing rates. Conan (1982) investigated the long-term effects of the *Amoco Cadiz* oil spill at St Efflam beach in France. It was estimated that the delayed mortality effects on sand and mud biotas were 1.4 times as large as the immediate effects. *Fabulina fabula* (studied as *Tellina fabula*) started to disappear from the intertidal zone a few months after the spill and from then on was restricted to subtidal levels. In the following 2 years, recruitment of *Fabulina fabula* was very much reduced. The author commented that, in the long-term, the biotas most severely affected by oil spills are low energy sandy and muddy shores, bays and estuaries. In such places, populations of species with long and short-term life expectancies (e.g. *Fabulina fabula*, *Echinocardium cordatum and Ampelisca* sp.) either vanished or displayed long-term decline following the *Amoco Cadiz* oil spill. Polychaetes, however, including *Nephtys hombergii*, cirratulids and capitellids were largely unaffected. Other studies support the conclusion that polychaetes are generally a tolerant taxa. Hiscock *et al.* (2004, 2005 from Levell *et al.*, 1989)

described *Glycera* spp. as a very tolerant taxa, found in enhanced abundances in the transitional zone along hydrocarbon contamination gradients surrounding oil platforms. Diaz-Castaneda *et al.* (1989) looked at colonization of defaunated and polluted sediments in Dunkerque harbour. The sediment was polluted with both heavy metals and oil. *Capitella capitata* was generally the first polychaete to colonize the polluted sediment. *Spio filicornis* took between 7 weeks and 3 months to appear in the sediment, suggesting it is tolerant of oil pollution.

Echinoderms, however, seem to be especially intolerant of the toxic effects of oil, probably because of the large amount of exposed epidermis (Suchanek, 1993). The high intolerance of *Echinocardium cordatum* to hydrocarbons was seen by the mass mortality of animals down to about 20 m depth, shortly after the *Amoco Cadiz* oil spill (Cabioch *et al.*, 1978). Polychaetes generally appear to have some tolerance for hydrocarbons.

Synthetic compound contamination

Not Assessed (NA)

Not assessed (NA)

Not assessed (NA)

Q: NR A: NR C: NR

Q: NR A: NR C: NR

Q: NR A: NR C: NR

This pressure is **Not assessed** but evidence is presented where available.

Stirling (1975) investigated the effects of phenol, a non-persistent, semi-synthetic organic pollutant, on *Tellina tenuis*. Exposure to phenol produced a measurable effect on burrowing at all concentrations tested, i.e. 50 mg/l and stronger. Sub-lethal effects of exposure to phenol included delayed burrowing and valve adduction to exclude the pollutant from the mantle cavity. After exposure to 100 mg/l for 24 hours, the majority of animals were extended from their shells and unresponsive to tactile stimulation. Following replacement of the phenol solution with clean seawater, good recovery was exhibited after 2 days for animals exposed to 50 mg/l and some recovery occurred after 4 days for animals exposed to 100 mg/l.

The anti-parasite compound ivermectin is highly toxic to benthic polychaetes and crustaceans (Black *et al.*, 1997; Collier & Pinn, 1998; Grant & Briggs, 1998, cited in Wildling & Hughes, 2010). OSPAR (2000) stated that, at that time, ivermectin was not licensed for use in mariculture but was incorporated into the feed as a treatment against sea lice at some farms. Ivermectin has the potential to persist in sediments, particularly fine-grained sediments at sheltered sites. Data from a farm in Galway, Ireland indicated that Ivermectin was detectable in sediments adjacent to the farm at concentrations up to 6.8 \(\text{Im/kg} \) and to a depth of 9 cm (reported in OSPAR, 2000). Infaunal polychaetes have been affected by deposition rates of 78-780 mg ivermectin/m².

Radionuclide contamination

No evidence (NEv)

No evidence (NEv)

No evidence (NEv)

Q: NR A: NR C: NR

Q: NR A: NR C: NR

Q: NR A: NR C: NR

No evidence was found to support an assessment at the pressure benchmark. Following the Fukushima Dai-ichi nuclear power plant accident in August 2013, radioactive cesium concentrations in invertebrates collected from the seabed were assessed. Concentrations in bivalves and gastropods were lower than in polychaetes (Sohtome *et al.*, 2014). The data does not indicate that there were mortalities.

Introduction of other substances

Not Assessed (NA)
Q: NR A: NR C: NR

Not assessed (NA)
Q: NR A: NR C: NR

Not assessed (NA)
Q: NR A: NR C: NR

This pressure is **Not assessed**.

De-oxygenation

Medium

Q: High A: High C: NR

High
Q: High A: Low C: Medium

Low Q: High A: Low C: Low

Riedel *et al.* (2012) assessed the response of benthic macrofauna to hypoxia advancing to anoxia in the Mediterranean. The hypoxic and anoxic conditions were created for 3-4 days in a box that enclosed in-situ sediments. In general, molluscs were more resistant than polychaetes, with 90% surviving hypoxia and anoxia, whereas only 10% of polychaetes survived. Exposed individual *Timoclea ovata* and *Tellina serrata* survived the experiment but the exposed *Glycera* spp. died. In general epifauna were more sensitive than infauna, mobile species more sensitive than sedentary species and predatory species more sensitive than suspension and deposit feeders. The test conditions did not lead to the production of hydrogen sulphide, which may have reduced mortalities compared to some observations.

Further evidence of sensitivity was available for some of the polychaete species associated with this biotope. Rabalais $et\ al.\ (2001)$ observed that hypoxic conditions in the north coast of the Gulf of Mexico (oxygen concentrations from 1.5 to 1 mg/L (1 to 0.7 ml/l)) led to the emergence of Lumbrineris sp. from the substrate, which then lied motionless on the surface. Glycera alba was found to be able to tolerate periods of anoxia resulting from inputs of organic rich material from a wood pulp and paper mill in Loch Eil (Scotland) (Blackstock & Barnes, 1982). Nierman $et\ al.\ (1990)$ reported changes in a fine sand community in the German Bight, in an area with regular seasonal hypoxia. In 1983, oxygen levels were exceptionally low (<3 mg O_2 /l) in large areas and <1mg O_2 /l in some areas. Species richness decreased by 30-50% and overall biomass fell. Owenia fusiformis were significantly reduced in abundance by the hypoxia and Spiophanes bombyx was found in small numbers at some, but not all areas, during the period of hypoxia. Once oxygen levels returned to normal, Spiophanes bombyx increased in abundance; the evidence suggests that at least some individuals would survive hypoxic conditions.

Sensitivity assessment. Riedel *et al.* (2012) provide evidence on general sensitivity trends. The characterizing bivalves are likely to survive hypoxia at the pressure benchmark, although the polychaetes present, particularly the mobile predatory species such as *Glycera* and *Nephtys*, may be less tolerant. As the biotope is characterized by bivalves, resistance is assessed as 'Medium' and resilience as 'High' based on migration, water transport of adults and recolonization by pelagic larvae. Biotope sensitivity is assessed as 'Low'.

Nutrient enrichment

<mark>High</mark> Q: Low A: NR C: NR

High
Q: High A: High C: High

Not sensitive
Q: Low A: Low C: Low


This pressure relates to increased levels of nitrogen, phosphorus and silicon in the marine environment compared to background concentrations. The pressure benchmark is set at compliance with Water Framework Directive (WFD) criteria for good status, based on nitrogen concentration (UKTAG, 2014).

The bivalves, polychaetes and other associated invertebrate species are unlikely to be directly affected by changes in nutrient enrichment. The biotope is found in the infralittoral zone where light penetration allows the growth of macroalgae and *Ulva* spp. and *Laminaria saccharina* may be present (JNCC, 2015). Opportunistic algae, including *Ulva* spp., cannot store nutrients in the thallus (unlike larger, long-lived species) and are adapted to efficiently capture and utilize available

nutrients in the water column (Pedersen *et al.*, 2009). In areas where nutrient availability is lower, either naturally or through management to reduce anthropogenic inputs, *Ulva* spp. may be negatively affected through reduced growth rate and species replacement (Martínez *et al.*, 2012; Vaudrey *et al.*, 2010).

Sensitivity assessment. As this biotope is structured by the sediments and water flow rather than nutrient enrichment and is not characterized by macroalgae (although some may be present), the biotope is considered to have 'High' resistance to this pressure and 'High' resilience, (by default) and is assessed as 'Not sensitive'.

Organic enrichment







The biotope occurs in mobile sand sediments where sediment disturbance leads to particle sorting, and in-situ primary production is restricted to microphytobenthos and some macroalgae (JNCC, 2015). An input of organic matter would provide a food subsidy to the deposit feeding polychaetes and may be utilized by amphipods.

Simboura & Zenetos (2002) assigned *Timoclea ovata* to their Ecological Group II (GII) category for the biotic index that they developed, called BENTIX. Ecological Group II is defined as: 'Species tolerant to disturbance or stress whose populations may respond to enrichment or other source of pollution by an increase of densities (slight unbalanced situations)'.

Borja et al. (2000) and Gittenberger & Van Loon (2011) assigned Glycera alba and Glycera lapidum, Spio filicornis and Spiophanes bombyx to their AMBI Group III, defined as: 'Species tolerant to excess organic matter enrichment. These species may occur under normal conditions, but their populations are stimulated by organic enrichment (slight unbalance situations)'. Lumbrineris latreilli was characterized as AMBI Group II- 'Species indifferent to enrichment, always present in low densities with non-significant variations with time (from initial state, to slight unbalance)' (Borja et al., 2000, Gittenberger & Van Loon, 2011).

Sensitivity assessment. At the pressure benchmark, organic inputs are likely to represent a food subsidy for the associated deposit feeding species and are unlikely to significantly affect the structure of the biological assemblage or impact the physical habitat. Biotope sensitivity is therefore assessed as 'High' and resilience as 'High' (by default), and the biotope is therefore considered to be 'Not sensitive'.

A Physical Pressures

Resistance

Resilience

Sensitivity

Physical loss (to land or freshwater habitat)



Q: High A: High C: High

Very Low
Q: High A: High C: High

High

Q: High A: High C: High

All marine habitats and benthic species are considered to have a resistance of 'None' to this pressure and to be unable to recover from a permanent loss of habitat (resilience is 'Very Low'). Sensitivity within the direct spatial footprint of this pressure is therefore 'High'. Although no specific evidence is described, confidence in this assessment is 'High' due to the incontrovertible nature of this pressure.

Physical change (to another seabed type)







Q: High A: High C: High

The biotope is characterized by the sedimentary habitat (JNCC, 2015), so a change to an artificial or rock substratum would alter the character of the biotope leading to reclassification and the loss of the sedimentary community including the characterizing bivalves, polychaetes and echinoderms that live buried within the sediment.

Sensitivity assessment. Based on the loss of the biotope, resistance is assessed as 'None', recovery is assessed as 'Very Low' (as the change at the pressure benchmark is permanent), and sensitivity is assessed as 'High'.

Physical change (to another sediment type)







Q: High A: High C: High

Q: High A: High C: High

Q: High A: High C: High

This biotope is found in medium to coarse sand and gravelly sand (JNCC, 2015). The change referred to at the pressure benchmark is a change in sediment classification (based on Long, 2006) rather than a change in the finer-scale original Folk categories (Folk, 1954). For coarse sediments, resistance is assessed based on a change to either mixed sediments or mud and sandy muds.

Sediment type is a key factor structuring the biological assemblage present in the biotope. Surveys over sediment gradients and before-and-after impact studies from aggregate extraction sites where sediments have been altered indicate patterns in change. The biotope classification (JNCC, 2015) provides information on the sediment types where biotopes are found and indicate likely patterns in change if the sediment were to alter. Long-term alteration of sediment type to finer more unstable sediments was observed six years after aggregate dredging at moderate energy sites (Boyd *et al.*, 2005). The on-going sediment instability was reflected in a biological assemblage composed largely of juveniles (Boyd *et al.*, 2005).

Differences in biotope assemblages in areas of different sediment type are likely to be driven by pre and post recruitment processes. Sediment selectivity by larvae will influence levels of settlement and distribution patterns. Snelgrove *et al.* (1999) demonstrated that *Spisula solidissima*, selected coarse sand over muddy sand, and capitellid polychaetes selected muddy sand over coarse sand, regardless of site. Both larvae selected sediments typical of adult habitats, however, some species were nonselective (Snelgrove *et al.*, 1999) and presumably in unfavourable habitats post recruitment, mortality will result for species that occur in a restricted range of habitats. Some species may, however, be present in a range of sediments. Post-settlement migration and selectivity also occurred on small scales (Snelgrove *et al.*, 1999).

Cooper *et al.* (2011) found that characterizing species from sand dominated sediments were equally likely to be found in gravel dominated sediments, and an increase in sediment coarseness may not result in loss of characterizing species but biotope classification may revert to SS.SCS.CCS.MedLumVen, which occurs in gravels (JNCC, 2015).

Desprez (2000) found that a change of habitat to fine sands from coarse sands and gravels (from deposition of screened sand following aggregate extraction) changed the biological communities present. *Tellina pygmaea* and *Nephtys cirrosa* dominated the fine sand community. Dominant species of coarse sands, *Echinocyamus pusillus* and *Amphipholis squamata*, were poorly represented and the characteristic species of gravels and shingles were absent (Desprez, 2000).

Sensitivity assessment. A change to finer, muddy and mixed sediments is likely to reduce the abundance of the characterizing *Tellina* spp., venerid bivalves and other bivalves such as *Spisula solida*, and favour polychaetes. Such changes would lead to biotope reclassification. Biotope resistance is therefore assessed as 'Low' (as some species may remain), biotope resilience is assessed as 'Very low' (the pressure is a permanent change), and biotope sensitivity is assessed as 'High'.

Habitat structure changes - removal of substratum (extraction)



Medium

Q: High A: High C: Medium

Medium

Q: High A: High C: Medium

A number of studies assess the impacts of aggregate extraction on sand and gravel habitats. Extraction would remove the epifauna and flora such as *Ulva* spp. and *Laminaria saccharina* that may be present in this biotope. Most of the animals that occur in this biotope are shallowly buried, for example, the venerid bivalves occur at the surface with the mantle margins and siphons.

Recovery of sediments will be site-specific and will be influenced by currents, wave action and sediment availability (Desprez, 2000). Except in areas of mobile sands, the process tends to be slow (Kenny & Rees, 1996; Desprez, 2000 and references therein). Boyd *et al.* (2005) found that in a site subject to long-term extraction (25 years), extraction scars were still visible after six years and sediment characteristics were still altered in comparison with reference areas with ongoing effects on the biota. The strongest currents are unable to transport gravel. A further implication of the formation of these depressions is a local drop in current strength associated with the increased water depth, resulting in deposition of finer sediments than those of the surrounding substrate (Desprez *et al.*, 2000 and references therein). See the 'physical change pressure' for assessment.

Sensitivity assessment. Resistance is assessed as 'None' as extraction of the sediment swill remove the characterizing and associated species present. Resilience is assessed as 'Medium' as some species may require longer than two years to re-establish (see resilience section) and sediments may need to recover (where exposed layers are different). Biotope sensitivity is therefore assessed as 'Medium'.

Abrasion/disturbance of the surface of the substratum or seabed

Medium

Q: High A: High C: NR

High

Q: High A: Medium C: High

Low

Q: High A: Medium C: Low

Comparative studies between disturbed and undisturbed areas indicate that abrasion and disturbance from bottom trawling on coarse gravels and sands reduce abundance of organisms, biomass and species diversity (Collie *et al.*, 1997). Undisturbed sites contain more calcareous tube worms, bryozoans and hydroids and small fragile polychaetes and brittle stars. Thick-shelled bivalves, hermit crabs and gastropods appeared unaffected by dredging. *Glycymeris* is a mobile burrower (Thomas, 1975). Abrasion would also displace the stones that epifauna and flora such as *Ulva* spp. and *Laminaria saccharina* that occur in the biotope and would be likely to result in direct damage. Venerid bivalves, such as the characterizing species *Timoclea ovata*, live close to the surface (Morton, 2009). Burrowing species such as *Spio filicornis* and *Lumbrineris latreilli* may be unaffected by surface abrasion. *Lumbrineris latreilli* was characterized as AMBI Fisheries Review Group III-Species insensitive to fisheries in which the bottom is disturbed. Their populations do not show a significant decline or increase (Gittenberger & Van Loon, 2011).

Sensitivity assessment. Abrasion is likely to damage epifauna and flora and may damage a proportion of the characterizing species, biotope resistance is therefore assessed as 'Medium'. Resilience is assessed as 'High' as opportunistic species are likely to recruit rapidly and some damaged characterizing species may recover or recolonize. Biotope sensitivity is assessed as 'Low'.

Penetration or disturbance of the substratum subsurface







Q: High A: High C: Medium

Q: High A: High C: High

Q: High A: High C: Medium

Comparative studies between disturbed and undisturbed areas indicate that abrasion and disturbance from bottom trawling on coarse gravels and sands, reduce abundance of organisms, biomass and species diversity (Collie *et al.*, 1997). Undisturbed sites contain more calcareous tube worms, bryozoans and hydroids and small fragile polychaetes and brittlestars.

Gilkinson et al. (1998) simulated the physical interaction of otter trawl doors with the seabed in a laboratory test tank using a full-scale otter trawl door model. Between 58% and 70% of the bivalves in the scour path that were originally buried were completely or partially exposed at the test bed surface. However, only two out of a total of 42 specimens showed major damage. The pressure wave associated with the otter door pushes small bivalves out of the way without damaging them. Where species can rapidly burrow and reposition (typically within species occurring in unstable habitats) before predation mortality rates will be relatively low. These experimental observations are supported by diver observations of fauna dislodged by a hydraulic dredge used to catch *Ensis* spp. Small bivalves were found in the trawl tracks that had been dislodged from the sediments, including the venerid bivalves *Dosinia exoleta*, *Chamelea striatula* and the hatchet shell *Lucinoma borealis*. These were usually intact (Hauton et al., 2003a) and could potentially reburrow.

Larger, fragile species are more likely to be damaged by sediment penetration and disturbance than smaller species (Tillin *et al.*, 2006). Stomach analysis of fish caught scavenging in the tracks of beam trawls found parts of *Spatangus purpureus* and *Ensis* spp. indicating that these had been damaged and exposed by the trawl (Kaiser & Spencer, 1994a). Capasso *et al.* (2010) compared benthic survey datasets from 1895 and 2007 for an area in the English Channel. Although methodological differences limit direct comparison, the datasets appear to show that large, fragile urchin species including *Echinus esculentus*, *Spatangus purpureus* and *Psammechinus miliaris* and larger bivalves had decreased in abundance. Small, mobile species such as amphipods and small errant and predatory polychaetes (*Nephtys*, *Glycera*, *Lumbrineris*) appeared to have increased (Capasso *et al.*, 2010). The area is subject to beam trawling and scallop dredging and the observed species changes would correspond with predicted changes following physical disturbance. Two small species: *Timoclea ovata* and *Echinocyamus pusillus* (both present in the SS.SCS.ICS.MoeVen biotope) had increased in abundance between the two periods.

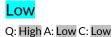
These results are supported by experiments in shallow wave disturbed areas using a toothed, clam dredge that found that some polychaete taxa without external protection and with a carnivorous feeding mode were enhanced by fishing. *Nephtys* sp. were one of these species; large increases in abundance in samples were detected post dredging and persisting over 90 days. The passage of the dredge across the sediment floor will have killed or injured some organisms that will then be exposed to potential predators/scavengers (Frid *et al.*, 2000; Veale *et al.*, 2000), providing a food source to mobile scavengers including these species. The persistence of disturbance will benefit these, increasing their abundance (Frid *et al.*, 2000).

Sensitivity assessment. The trawling studies and the comparative study by Capasso *et al.* (2010) suggest that the biological assemblage present in this biotope is characterized by species that are relatively tolerant of penetration and disturbance of the sediments. Either species are robust or buried within sediments or are adapted to habitats with frequent disturbance (natural or anthropogenic) and recover quickly. The results suggest that a reduction in physical disturbance may lead to the development of a a community with larger, more fragile species including large bivalves. Biotope resistance is assessed as 'Medium' as some species will be displaced and may be predated or injured and killed. Biotope resilience is assessed as 'High' as most species will recover rapidly and the biotope is likely to still be classified as SS.SCS.ICS.MoeVen following disturbance. Biotope sensitivity is therefore assessed as 'Low'.

Changes in suspended solids (water clarity)







A change in turbidity at the pressure benchmark is assessed as an increase from intermediate 10-100 mg/l to medium (100-300 mg/l) and a change to clear (<10 mg/l). Macrolagae may occur in this biotope (JNCC, 2015) and growth may be enhanced by a decrease in turbidity, although sediment instability is likely to prevent large increases in abundance. An increase or decrease in turbidity may affect primary production in the water column and indirectly alter the availability of phytoplankton food available to species in filter feeding mode. However, phytoplankton will also be transported from distant areas and so the effect of increased turbidity may be mitigated to some extent. According to Widdows *et al.* (1979), growth of filter-feeding bivalves may be impaired at suspended particulate matter (SPM) concentrations >250 mg/l.

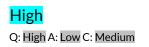
The venerid bivalves are active suspension feeders, trapping food particles on their gill filaments (ctenidia). An increase in suspended sediment is, therefore, likely to affect both feeding and respiration by potentially clogging the ctenidia. The characterizing species *Timoclea ovata*, generally occurs in areas with low suspended solids and has 'tiny palps' and a short, narrow, midgut, as there is little need for particle sorting (Morton, 2009). This suggests this species and other venerids may have difficulty sorting organic materials in high levels of suspended sediment.

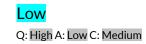
Changes in turbidity and seston are not predicted to directly affect *Nephtys* spp., *Glycera* spp. and *Lumbrineris latreilli* which live within sediments.

Sensitivity assessment. No direct evidence was found to assess impacts on the characterizing and associated species. The characterizing, suspension feeding bivalves are not predicted to be sensitive to decreases in turbidity and may be exposed to, and tolerant of, short-term increases in turbidity following sediment mobilization by storms and other events. An increase in suspended solids, at the pressure benchmark may have negative impacts on growth and fecundity by reducing filter feeding efficiency and imposing costs on clearing. Biotope resistance is assessed as 'Medium' as there may be some shift in the structure of the biological assemblage and resilience is assessed as 'High' (following restoration of typical conditions). Biotope sensitivity is assessed as 'Low'.

Smothering and siltation Medium rate changes (light) Q: High A: H







Addition of fine material will alter the character of this habitat by covering it with a layer of dissimilar sediment and will reduce suitability for the species associated with this feature. Recovery will depend on the rate of sediment mixing or removal of the overburden, either

naturally or through human activities. Recovery to a recognisable form of the original biotope will not take place until this has happened. In areas where the local hydrodynamic conditions are unaffected, fine particles will be removed by wave action moderating the impact of this pressure. The rate of habitat restoration would be site-specific and would be influenced by the type of siltation and rate. Long-term or permanent addition of fine particles would lead to re-classification of this biotope type (see physical change pressures). The additions of silts to a *Spisula solida* bed in Waterford Harbour (Republic of Ireland) from earthworks further upstream, for example, reduced the extent of the bed (Fahy *et al.*, 2003). No information was provided on the depth of any deposits.

Bijkerk (1988, results cited from Essink, 1999) indicated that the maximal overburden through which small bivalves could migrate was 20 cm in sand for *Donax* and approximately 40 cm in mud for *Tellina* sp. and approximately 50 cm in sand. No further information was available on the rates of survivorship or the time taken to reach the surface. Little direct evidence was found to assess the impact of this pressure at the benchmark level. Powilleit *et al.* (2009) studied the response of the polychaete *Nephtys hombergii* to smothering. This species successfully migrated to the surface of 32-41 cm deposited sediment layer of till or sand/till mixture and restored contact with the overlying water. The high escape potential could partly be explained by the heterogeneous texture of the till and sand/till mixture with 'voids'. While crawling upward to the new sediment surfaces burrowing velocities of up to 20 cm/day were recorded for *Nephtys hombergii*. Similarly, Bijkerk (1988, results cited from Essink 1999) indicated that the maximal overburden through which species could migrate was 60 cm through mud for *Nephtys* and 90 cm through sand. No further information was available on the rates of survivorship or the time taken to reach the surface.

The venerid bivalves are shallow burrowing infauna and active suspension feeders and therefore require their siphons to be above the sediment surface in order to maintain a feeding and respiration current. Kranz (1972, cited in Maurer *et al.*, 1986) reported that shallow burying siphonate suspension feeders are typically able to escape smothering with 10-50 cm of their native sediment and relocate to their preferred depth by burrowing. Smothering will result in temporary cessation of feeding and respiration. The energetic cost may impair growth and reproduction but is unlikely to cause mortality (Raymond, 2008).

Nephtys species are highly mobile within the sediment. Vader (1964) observed that Nephtys hombergii relocated throughout the tidal cycle. Allen & Moore (1987) found that Nephtys cirrosa was strongly associated with unstable sediments. This species was characterized by Gittenberger & Van Loon (2011) in their index of sedimentation tolerance as a Group IV species: 'Although they are sensitive to strong fluctuations in sedimentation, their populations recover relatively quickly and even benefit. This causes their population sizes to increase significantly in areas after a strong fluctuation in sedimentation' (Gittenberger & Van Loon, 2011). The characterizing bivalve Tellina pygmaea and the polychaetes Spio filicornis and Spiophanes bombyx were also assigned to this group. Lumbrineris latreilli was characterized as AMBI sedimentation Group III: 'Species insensitive to higher amounts of sedimentation, but don't easily recover from strong fluctuations in sedimentation' (Gittenberger & Van Loon, 2011). Glycera alba and Glycera lapidum were categorized as AMBI sedimentation Group II: 'Species sensitive to high sedimentation. They prefer to live in areas with some sedimentation, but don't easily recover from strong fluctuations in sedimentation' (Gittenberger & Van Loon, 2011).

Sensitivity assessment. This biotope is exposed to tidal streams which may remove some sediments, but the bivalves and polychaetes are likely to be able to survive short periods under sediments and to reposition. However, as the pressure benchmark refers to fine material, this may be cohesive and species characteristic of sandy habitats may be less adapted to move through this

than sands. Biotope resistance is assessed as 'Medium' as some mortality of characterizing and associated species may occur. Biotope resilience is assessed as 'High' and biotope sensitivity is assessed as 'Low'.

Smothering and siltation Medium rate changes (heavy)

Q: High A: High C: NR

Medium Q: High A: Low C: Medium Medium Q: High A: Low C: Low

Bijkerk (1988, results cited from Essink, 1999) indicated that the maximal overburden through which small bivalves could migrate was 20 cm in sand for *Donax* and approximately 40 cm in mud for Tellina sp. and approximately 50 cm in sand. No further information was available on the rates of survivorship or the time taken to reach the surface.

Sensitivity assessment. The character of the overburden is an important factor determining the degree of vertical migration of buried bivalves. Individuals are more likely to escape from a covering similar to the sediments in which the species is found than a different type. Resistance is assessed as 'Low' as few individuals are likely to reposition. Resilience is assessed as 'Medium' and sensitivity is assessed as 'Medium'.

Litter

Not Assessed (NA)

Q: NR A: NR C: NR

Not assessed (NA)

Not assessed (NA)

Q: NR A: NR C: NR Q: NR A: NR C: NR

Not assessed.

Electromagnetic changes

No evidence (NEv) Q: NR A: NR C: NR

No evidence (NEv) Q: NR A: NR C: NR

No evidence (NEv)

Q: NR A: NR C: NR

No evidence.

Underwater noise changes

Not relevant (NR)

Q: NR A: NR C: NR

Not relevant (NR) Q: NR A: NR C: NR

Not relevant (NR)

Q: NR A: NR C: NR

'Not relevant'.

Introduction of light or shading

Not relevant (NR)

Q: NR A: NR C: NR

Not relevant (NR)

Q: NR A: NR C: NR

Not relevant (NR)

Q: NR A: NR C: NR

Macroalgae may be present in this biotope (JNCC, 2015), and changes in light levels and shading may alter habitat suitability for these species. Other burrowing invertebrate species such as the bivalves and polychaetes may possess rudimentary eyes and be able to perceive light and dark. Changes in light levels are not considered likely to affect adult stages, although little evidence is available to support this conclusion. This pressures is therefore assessed as 'Not relevant'.

Barrier to species movement

High O: Low A: NR C: NR

High O: High A: High C: High

Not sensitive

Q: Low A: Low C: Low

The key characterizing bivalve species produce pelagic larvae as do many of the polychaete

species. Barriers that reduce the degree of tidal excursion may alter larval supply to suitable habitats from source populations. Conversely, the presence of barriers may enhance local population supply by preventing the loss of larvae from enclosed habitats. As the bivalve species characterizing the biotope are widely distributed and produce large numbers of larvae capable of long distance transport and survival, resistance to this pressure is assessed as 'High' and resilience as 'High' by default. This biotope is therefore considered to be 'Not sensitive'. Some species such as Spio filicornis and Lumbrineris latreill that occur within the biotope have benthic dispersal strategies (via egg masses laid on the surface) and water transport is not a key method of dispersal over wide distances.

Death or injury by	Not relevant (NR)	Not relevant (NR)	Not relevant (NR)
collision	Q: NR A: NR C: NR	Q: NR A: NR C: NR	Q: NR A: NR C: NR

'Not relevant' to seabed habitats. NB. Collision by grounding vessels is addressed under 'surface abrasion'.

Not relevant (NR) Not relevant (NR) Not relevant (NR) Visual disturbance Q: NR A: NR C: NR Q: NR A: NR C: NR Q: NR A: NR C: NR

'Not relevant'.

Biological Pressures

Resilience Resistance Sensitivity

Genetic modification & translocation of indigenous species

Not relevant (NR)

Not relevant (NR)

Not relevant (NR)

Q: NR A: NR C: NR

Q: NR A: NR C: NR

Q: NR A: NR C: NR

Key characterizing species within this biotope are not cultivated or translocated. This pressure is therefore considered 'Not relevant' to this biotope group.

Introduction or spread of None invasive non-indigenous

Very Low

High

Q: High A: High C: High species

Q: High A: High C: High

Q: High A: High C: High

Few invasive non-indigenous species may be able to colonize mobile sands, due to the high-levels of sediment disturbance. However, two species may be of concern. The slipper limpet Crepidula fornicata may settle on stones in substrates and hard surfaces such as bivalve shells and can sometimes form dense carpets which can smother bivalves and alter the seabed, making the habitat unsuitable for larval settlement. Dense aggregations trap suspended silt, faeces and pseudofaeces altering the benthic habitat. Where slipper limpet stacks are abundant, few other bivalves can live amongst them (Fretter & Graham, 1981; Blanchard, 1997). Muddy and mixed sediments in wave sheltered areas are probably optimal, but Crepidula fornicata has been recorded from a wide variety of habitats including clean sands and areas subject to moderately strong tidal streams (Blanchard, 1997; De Montaudouin & Sauriau, 1999). Bohn et al. (2015) report that in the Milford Haven Waterway (MHW), south west Wales, UK, highest densities were found in areas of high gravel content (grain sizes 16-256 mm), suggesting that the availability of this substrata type

is beneficial for its establishment.

The colonial ascidian *Didemnum vexillum* is present in the UK but appears to be restricted to artificial surfaces such as pontoons, this species may, however, have the potential to colonize and smother offshore gravel habitats. Valentine *et al.* (2007) describe how *Didemnum* sp. appear to have rapidly colonized gravel areas on the Georges Bank (US/Canada boundary). Colonies can coalesce to form large mats that may cover more than 50% of the seabed in parts. Areas of mobile sand bordered communities of *Didemnum* sp. and these, therefore, do not appear to be suitable habitats (Valentine *et al.*, 2007).

Although not currently established in UK waters, the whelk *Rapana venosa* may spread to UK habitats from Europe. Both *Rapana venosa* and the introduced oyster drill *Urosalpinx cinerea* predate on bivalves and could therefore negatively affect the characterizing bivalve species.

Sensitivity assessment. The sediments characterizing this biotope are likely to be too mobile or otherwise unsuitable for most of the recorded invasive non-indigenous species currently recorded in the UK. The slipper limpet may colonize this habitat resulting in habitat change and potentially classification to the biotope which is found in similar habitats SS.SMx.IMx.CreAsAn. *Didemnum* sp. and non-native predatory gastropods may also emerge as a threat to this biotope, although more mobile sands may exclude *Didemnum*. Based on *Crepidula fornicata*, biotope resistance is assessed as 'None' and resilience as 'Very Low' (as removal of established non-native is unlikely), so biotope sensitivity is assessed as 'High'.

Introduction of microbial High pathogens O: High

Q: High A: High C: Medium

High
Q: High A: High C: High

Not sensitive

Q: High A: High C: Medium

Populations of the characterizing species may be subject to a variety of diseases and parasites, but evidence for the characterizing bivalves is limited. Symbionts affecting clams include viruses, fungi, prokaryotes, protozoans and metazoans (Lipez-Flores *et al.*, 2004). In general, no obvious host response was described associated to ciliates (Lipez-Flores *et al.*, 2004). Bacterial diseases are frequently found in molluscs during their larval stages, but seem to be relatively insignificant in populations of adult animals (Lipez-Flores *et al.*, 2004). This may be due to the primary defence mechanisms of molluscs, phagocytosis and encapsulation, which fight against small-sized pathogens, and whose resistance may be age related (Sinderman, 1990 from Lipez-Flores *et al.*, 2004).

Berrilli et al. (2000) conducted a parasitological survey of the bivalve *Chamelea gallina* in natural beds of the Adriatic Sea, where anomalous mortalities had been observed in 1997-1999. The occurrence of protozoans belonging to the families Porosporidae, Hemispeiridae and Trichodinidae were recorded. Porosporidae of the genus *Nematopsis*, present with 4 species, showed a prevalence of 100%. The results suggested that severe infections of protozoans of the genus *Nematopsis* could cause a non-negligible respiratory sufferance, with a possible role in the decline of the natural banks of *Chamelea gallina* (Berrilli et al., 2000).

Sensitivity assessments. Pathogens may cause mortality in bivalves and there may be a minor decline in species richness or abundance in the biotope. As there is no evidence for mass mortalities of characterizing species that would alter biotope classification, biotope resistance is assessed as 'Medium'. Biotope resilience is assessed as 'High', as changes may fall within natural population variability and a recognisable biotope is likely to be present after two years. Biotope

sensitivity is therefore assessed as 'Low'.

Removal of target species



Q: High A: High C: High

Medium

Medium

Q: High A: Low C: High

Q: High A: High C: High

A number of the larger bivalve species that may be associated with this biotope are targeted by commercial fishers in some parts of their range. These include *Chamelea gallina* (Ballarin *et al.*, 2003); *Spisula solida* (Fahy *et al.*, 2003; Joaquim *et al.*, 2008); *Glycymeris glycymeris and Paphio* spp. (Savina & Pouvreau, 2004); *Ensis* spp., *Donax* spp. and *Pharus* spp. (Chícharo *et al.*, 2002). In targeted areas, the populations of fished bivalves may be depleted, for example, fishing has led to declines in *Spisula solida* (Joaquim *et al.*, 2008; Fahy *et al.*, 2003).

The amphioxus, *Branchiostoma lanceolatum* may occur in this biotope. In China, *Branchiostoma lanceolatum* is harvested for food (MacGinitie & MacGinitie, 1949; Kozloff, 1990); a 35 metric ton harvest, representing about 1 billion individuals, was recorded by a single Chinese lancelet fishery (Ruppert & Barnes, 1994). An equivalent fishery is not present in the UK.

Sensitivity assessment. In general dredges that are used to target bivalves are likely to be efficient at removing targeted species. Removal of commercially targeted bivalves may lead to biotope reclassification based on the dominance of polychaetes to a similar biotope such as SS.SCS.CCS.MedLumVen or SS.SCS.ICS.CumCset. Biotope resistance, based on the characterizing bivalves is assessed as 'Low'. Undersized juveniles may be returned and can re-burrow but are likely to suffer from stress. Targeted removal of adult bivalves within the biotope may allow successful recruitment of juveniles where intra-specific competition for space and food and possibly consumption of larvae has prevented successful spatfall. Some species such as *Glycymeris glycymeris* are characteristic of habitats with low levels of competition and may benefit from removal of other species. Biotope resilience is assessed as 'Medium', as recruitment in many bivalve species is episodic and unpredictable. Biotope sensitivity is therefore assessed as 'Medium'.

Removal of non-target species



Q: High A: High C: High



Q: High A: High C: High



Q: High A: High C: High

Species within the biotope are not functionally dependent on each other, although biological interactions will play a role in structuring the biological assemblage through predation and competition. Removal of adults may support recruitment of juveniles by reducing competition for space and consumption of larvae. Animals caught as by-catch may be returned to the sea but may be stressed or have died from exposure on the deck (Gaspar & Monteiro, 1999), or be returned to unsuitable habitats reducing survival and/or altering the distribution of species (Gaspar *et al.*, 2002).

Shellfish dredges targeting *Spisula solida* also remove crustaceans and other bivalves including *Donax vittatus* and *Tellina tenuis* as well as undersized juveniles as by-catch (Leitão *et al.*, 2009). Loss of the characterizing and associated species as by-catch would alter the character of the biotope, for example the removal of the characterizing bivalves; tube-dwelling polychaetes such as *Lanice conchilega* and macroalgae from surface sediments could lead to reclassification of the biotope as a disturbed, polychaete dominated type such as SS.SCS.ICS.CumCset.

Removal of species would also reduce the ecological services provided by these species such as

secondary production and nutrient cycling.

Sensitivity assessment. Species within the biotope are relatively sedentary or slow moving, although the infaunal position may protect some burrowing species from removal. Biotope resistance is therefore assessed as 'Low' and resilience as 'High', as the habitat is likely to be directly affected by removal and some species will recolonize rapidly. Some variability in species recruitment, abundance and composition is natural and therefore a return to a recognizable biotope should occur within 2 years. Repeated chronic removal would, however, impact recovery.

Bibliography

Aberkali, H.B. & Trueman, E.R., 1985. Effects of environmental stress on marine bivalve molluscs. Advances in Marine Biology, 22, 101-198

Allen, P.L. & Moore, J.J. 1987. Invertebrate macrofauna as potential indicators of sandy beach instability. *Estuarine, Coastal and Shelf Science*, **24**, 109-125.

Ballarin, L., Pampanin, D.M. & Marin, M.G., 2003. Mechanical disturbance affects haemocyte functionality in the Venus clam Chamelea gallina. Comparative Biochemistry and Physiology Part A: Molecular & Integrative Physiology, **136** (3), 631-640.

Berrilli, F., Ceschia, G., De Liberato, C., Di Cave, D. & Orecchia, P., 2000. Parasitic infections of *Chamelea gallina* (Mollusca, Bivalvia) from commercially exploited banks of the Adriatic Sea. *Bulletin of European Association of Fish Pathologists*, **20** (5), 199-205.

Bijkerk, R., 1988. Ontsnappen of begraven blijven: de effecten op bodemdieren van een verhoogde sedimentatie als gevolg van baggerwerkzaamheden: literatuuronderzoek: RDD, Aquatic ecosystems.

Black, K.D., Fleming, S. Nickell, T.D. & Pereira, P.M.F. 1997. The effects of ivermectin, used to control sea lice on caged farmed salmonids, on infaunal polychaetes. *ICES Journal of Marine Science*, **54**, 276-279.

Blackstock, J. & Barnes, M., 1982. The Loch Eil project: biochemical composition of the polychaete, *Glycera alba* (Müller), from Loch Eil. *Journal of Experimental Marine Biology and Ecology*, **57** (1), 85-92.

Blanchard, M., 1997. Spread of the slipper limpet *Crepidula fornicata* (L.1758) in Europe. Current state and consequences. *Scientia Marina*, **61**, Supplement 9, 109-118.

Bohn, K., Richardson, C.A. & Jenkins, S.R., 2015. The distribution of the invasive non-native gastropod *Crepidula fornicata* in the Milford Haven Waterway, its northernmost population along the west coast of Britain. *Helgoland Marine Research*, **69** (4), 313.

Borja, A., Franco, J. & Perez, V., 2000. A marine biotic index to establish the ecological quality of soft-bottom benthos within European estuarine and coastal environments. *Marine Pollution Bulletin*, **40** (12), 1100-1114.

Boyd, S., Limpenny, D., Rees, H. & Cooper, K., 2005. The effects of marine sand and gravel extraction on the macrobenthos at a commercial dredging site (results 6 years post-dredging). *ICES Journal of Marine Science: Journal du Conseil*, **62** (2), 145-162.

Bryan, G.W., 1984. Pollution due to heavy metals and their compounds. In *Marine Ecology: A Comprehensive, Integrated Treatise on Life in the Oceans and Coastal Waters*, vol. 5. *Ocean Management*, part 3, (ed. O. Kinne), pp.1289-1431. New York: John Wiley & Sons.

Cabioch, L., Dauvin, J.C. & Gentil, F., 1978. Preliminary observations on pollution of the sea bed and disturbance of sub-littoral communities in northern Brittany by oil from the *Amoco Cadiz. Marine Pollution Bulletin*, **9**, 303-307.

Capasso, E., Jenkins, S., Frost, M. & Hinz, H., 2010. Investigation of benthic community change over a century-wide scale in the western English Channel. *Journal of the Marine Biological Association of the United Kingdom*, **90** (06), 1161-1172.

Chícharo, L., Chícharo, M., Gaspar, M., Regala, J. & Alves, F., 2002. Reburial time and indirect mortality of *Spisula solida* clams caused by dredging. *Fisheries Research*, **59**, 247-257.

Collie, J.S., Escanero, G.A. & Valentine, P.C., 1997. Effects of bottom fishing on the benthic megafauna of Georges Bank. *Marine Ecology Progress Series*, **155**, 159-172.

Collier, L.M. & Pinn, E.H., 1998. An assessment of the acute impact of the sea lice treatment Ivermectin on a benthic community. *Journal of Experimental Marine Biology and Ecology*, **230**, 131-147.

Conan, G., 1982. The long-term effects of the Amoco Cadiz oil spill. Philosophical Transactions of the Royal Society of London B, **297**, 323-333.

Connor, D.W., Allen, J.H., Golding, N., Howell, K.L., Lieberknecht, L.M., Northen, K.O. & Reker, J.B., 2004. The Marine Habitat Classification for Britain and Ireland. Version 04.05. ISBN 1861075618. In JNCC (2015), *The Marine Habitat Classification for Britain and Ireland Version* 15.03. [2019-07-24]. Joint Nature Conservation Committee, Peterborough. Available from https://mhc.jncc.gov.uk/

Cooper, K., Ware, S., Vanstaen, K. & Barry, J., 2011. Gravel seeding - A suitable technique for restoring the seabed following marine aggregate dredging? *Estuarine, Coastal and Shelf Science*, **91** (1), 121-132.

Dauvin, J.C., 1985. Dynamics and production of a population of *Venus ovata* (Pennant) (Mollusca-Bivalvia) of Morlaix Bay (western English Channel). *Journal of Experimental Marine Biology and Ecology*, **91**, 109-123.

Davenport, J. & Davenport, J.L., 2005. Effects of shore height, wave exposure and geographical distance on thermal niche width of intertidal fauna. *Marine Ecology Progress Series*, **292**, 41-50.

De Montaudouin, X. & Sauriau, P.G., 1999. The proliferating Gastropoda *Crepidula fornicata* may stimulate macrozoobenthic diversity. *Journal of the Marine Biological Association of the United Kingdom*, **79**, 1069-1077.

Desprez, M., 2000. Physical and biological impact of marine aggregate extraction along the French coast of the Eastern English Channel: short- and long-term post-dredging restoration. *ICES Journal of Marine Science*, **57** (5), 1428-1438.

Desprez, M., Pearce, B. & Le Bot, S., 2010. The biological impact of overflowing sands around a marine aggregate extraction site: Dieppe (eastern English Channel). *ICES Journal of Marine Science: Journal du Conseil*, **67** (2), 270-277.

Diaz-Castaneda, V., Richard, A. & Frontier, S., 1989. Preliminary results on colonization, recovery and succession in a polluted

areas of the southern North Sea (Dunkerque's Harbour, France). Scientia Marina, 53, 705-716.

Emson, R.H., Jones, M. & Whitfield, P., 1989. Habitat and latitude differences in reproductive pattern and life-history in the cosmopolitan brittle-star *Amphipholis squamata* (Echinodermata). In: *Ryland, J.S., Tyler, P.A.* (Eds.), *Reproduction, Genetics and Distributions of Marine Organisms*, pp. 75-81. Olsen & Olsen, Fredensborg.

Essink, K., 1999. Ecological effects of dumping of dredged sediments; options for management. *Journal of Coastal Conservation*, 5, 69-80.

Fahy, E., Carroll, J. & O'Toole, M., 2003. A preliminary account of fisheries for the surf clam *Spisula solida* (L) (Mactracea) in Ireland [On-line] http://www.marine.ie, 2004-03-16

Folk, R.L., 1954. The distinction between grain size and mineral composition in sedimentary-rock nomenclature. **62**, *The Journal of Geology*, 344-359.

Fretter, V. & Graham, A., 1981. The Prosobranch Molluscs of Britain and Denmark. Part 6. olluscs of Britain and Denmark. part 6. *Journal of Molluscan Studies*, Supplement 9, 309-313.

Frid, C.L., Harwood, K.G., Hall, S.J. & Hall, J.A., 2000. Long-term changes in the benthic communities on North Sea fishing grounds. *ICES Journal of Marine Science*, **57** (5), 1303.

Gaspar, M.B. & Monteiro, C.C., 1999. Gametogenesis and spawning in the subtidal white clam *Spisula solida*, in relation to temperature. *Journal of the Marine Biological Association of the United Kingdom*, **79**, 753-755.

Gaspar, M.B., Leitão, F., Santos, M.N., Sobral, M., Chícharo, L., Chícharo, A. & Monteiro, C., 2002. Influence of mesh size and tooth spacing on the proportion of damaged organisms in the catches of the portuguese clam dredge fishery. *ICES Journal of Marine Science*, **59**,1228-1236.

Gaspar, M.B., Pereira, A.M., Vasconcelos, P. & Monteiro, C.C., 2004. Age and growth of *Chamelea gallina* from the Algarve coast (southern Portugal): influence of seawater temperature and gametogenic cycle on growth rate. *Journal of Molluscan Studies*, **70** (4), 371-377.

Gentil, F., Dauvin, J.C. & Menard, F., 1990. Reproductive biology of the polychaete *Owenia fusiformis* Delle Chiaje in the Bay of Seine (eastern English Channel). *Journal of Experimental Marine Biology and Ecology*, **142**, 13-23.

Gibbs, P.E., Burt, G.R., Pascoe, P.L., Llewellyn, C.A. & Ryan K.P., 2000. Zinc, copper and chlorophyll-derivates in the polychaete Owenia fusiformis. Journal of the Marine Biological Association of the United Kingdom, **80**, 235-248.

Gilkinson, K., Paulin, M., Hurley, S. & Schwinghamer, P., 1998. Impacts of trawl door scouring on infaunal bivalves: results of a physical trawl door model/dense sand interaction. *Journal of Experimental Marine Biology, and Ecology, 224* (2), 291-312.

Gilkinson, K.D., Gordon, D.C., MacIsaac, K.G., McKeown, D.L., Kenchington, E.L., Bourbonnais, C. & Vass, W.P., 2005. Immediate impacts and recovery trajectories of macrofaunal communities following hydraulic clam dredging on Banquereau, eastern Canada. *ICES Journal of Marine Science: Journal du Conseil*, **62** (5), 925-947.

Giribet, G. & Peñas, A., 1999. Revision of the genus *Goodallia* (Bivalvia: Astartidae) with the description of two new species. *Journal of Molluscan Studies*, **65** (2), 251-265.

Gittenberger, A. & Van Loon, W.M.G.M., 2011. Common Marine Macrozoobenthos Species in the Netherlands, their Characterisitics and Sensitivities to Environmental Pressures. GiMaRIS report no 2011.08. DOI: 10.13140/RG.2.1.3135.7521

Grant, A. & Briggs, A.D., 1998. Toxicity of Ivermectin to estuarine and marine invertebrates. *Marine Pollution Bulletin*, **36** (7), 540-541.

Guillou, J. & Sauriau, F.G., 1985. Some observations on the biology and ecology of a *Venus striatula* population in the Bay of Douarnenez, Brittany. *Journal of the Marine Biological Association of the United Kingdom*, **65**, 889-900.

Hauton, C., Hall-Spencer, J.M. & Moore, P.G., 2003. An experimental study of the ecological impacts of hydraulic bivalve dredging on maerl. *ICES Journal of Marine Science*, **60**, 381-392.

Hiscock, K., Langmead, O. & Warwick, R., 2004. Identification of seabed indicator species from time-series and other studies to support implementation of the EU Habitats and Water Framework Directives. *Report to the Joint Nature Conservation Committee and the Environment Agency from the Marine Biological Association.* Marine Biological Association of the UK, Plymouth. JNCC Contract F90-01-705. 109 pp.

Hiscock, K., Langmead, O., Warwick, R. & Smith, A., 2005a. Identification of seabed indicator species to support implementation of the EU Habitats and Water Framework Directives. *Report to the Joint Nature Conservation Committee and the Environment Agency* The Marine Biological Association, Plymouth, 77 pp.

Hjulström, F., 1939. Transportation of detritus by moving water: Part 1. Transportation. Recent Marine Sediments, a Symposium (ed. P.D. Trask), pp. 5-31. Dover Publications, Inc.

JNCC, 2015. The Marine Habitat Classification for Britain and Ireland Version 15.03. (20/05/2015). Available from https://mhc.jncc.gov.uk/

JNCC, 2015. The Marine Habitat Classification for Britain and Ireland Version 15.03. (20/05/2015). Available from https://mhc.jncc.gov.uk/

Joaquim, S., Gaspar, M.B., Matias, D., Ben-Hamadou, R. & Arnold, W.S., 2008. Rebuilding viable spawner patches of the overfished *Spisula solida* (Mollusca: Bivalvia): a preliminary contribution to fishery sustainability. *ICES Journal of Marine Science: Journal du Conseil*, **65** (1), 60-64.

Jones, N.S., 1951. The bottom fauna of the south of the Isle of Man. Journal of Animal Ecology, 20, 132-144.

Kühne, S. & Rachor, E., 1996. The macrofauna of a stony sand area in the German Bight (North Sea). *Helgoländer Meeresuntersuchungen*, **50** (4), 433.

Kaiser, M.J., & Spencer, B.E., 1994a. A preliminary assessment of the immediate effects of beam trawling on a benthic community in the Irish Sea. In *Environmental impact of bottom gears on benthic fauna in relation to natural resources management and protection of the North Sea.* (ed. S.J. de Groot & H.J. Lindeboom). NIOZ-Rapport, **11**, 87-94.

Kaschl, A. & Carballeira, A., 1999. Behavioural responses of *Venerupis decussata* (Linnaeus, 1758) and *Venerupis pullastra* (Montagu, 1803) to copper spiked marine sediments. *Boletin. Instituto Espanol de Oceanografia*, **15**, 383-394.

Kenny, A.J. & Rees, H.L., 1996. The effects of marine gravel extraction on the macrobenthos: results 2 years post-dredging. *Marine Pollution Bulletin*, **32** (8-9), 615-622.

Kenny, A.J. & Rees, H.L., 1994. The effects of marine gravel extraction on the macrobenthos: early post dredging recolonisation. *Marine Pollution Bulletin*, **28**, 442-447.

Kinne, O. (ed.), 1984. Marine Ecology: A Comprehensive, Integrated Treatise on Life in Oceans and Coastal Waters. Vol. V. Ocean Management Part 3: Pollution and Protection of the Seas - Radioactive Materials, Heavy Metals and Oil. Chichester: John Wiley & Sons.

Kirby, R.R., Beaugrand, G. & Lindley, J.A., 2008. Climate-induced effects on the meroplankton and the benthic-pelagic ecology of the North Sea. *Limnology and Oceanography*, **53** (5), 1805.

Klawe, W.L. & Dickie, L.M., 1957. Biology of the bloodworm, *Glycera dibranchiata* Ehlers, and its relation to the bloodworm fishery of the Maritime Provinces. *Bulletin of Fisheries Research Board of Canada*, **115**, 1-37.

Kröncke, I., Dippner, J., Heyen, H. & Zeiss, B., 1998. Long-term changes in macrofaunal communities off Norderney (East Frisia, Germany) in relation to climate variability. *Marine Ecology Progress Series*, **167**, 25-36.

Kranz, P.M., 1974. The anastrophic burial of bivalves and its paleoecological significance. The Journal of Geology, 82 (2), 237-265.

Le Bot, S., Lafite, R., Fournier, M., Baltzer, A. & Desprez, M., 2010. Morphological and sedimentary impacts and recovery on a mixed sandy to pebbly seabed exposed to marine aggregate extraction (Eastern English Channel, France). *Estuarine, Coastal and Shelf Science*, **89** (3), 221-233.

Leitão, F., Gaspar, M.B., Santos, M.N. & Monteiro, C.C., 2009. A comparison of bycatch and discard mortality in three types of dredge used in the Portuguese Spisula solida (solid surf clam) fishery. *Aquatic Living Resources*, **22** (1), 1-10.

Levell, D., Rostron, D. & Dixon, I.M.T., 1989. Sediment macrobenthic communities from oil ports to offshore oilfields. In *Ecological Impacts of the Oil Industry*, Ed. B. Dicks. Chicester: John Wiley & Sons Ltd.

Long, D., 2006. BGS detailed explanation of seabed sediment modified Folk classification. Available from: http://www.emodnet-seabedhabitats.eu/PDF/GMHM3_Detailed_explanation_of_seabed_sediment_classification.pdf

Lopez-Flores I., De la Herran, R., Garrido-Ramos, M.A., Navas, J.I., Ruiz-Rejon, C. & Ruiz-Rejon, M., 2004. The molecular diagnosis of *Marteilia refringens* and differentiation between *Marteilia* strains infecting oysters and mussels based on the rDNA IGS sequence. *Parasitology*, **19** (4), 411-419.

Martínez, B., Arenas, F., Rubal, M., Burgués, S., Esteban, R., García-Plazaola, I., Figueroa, F., Pereira, R., Saldaña, L. & Sousa-Pinto, I., 2012. Physical factors driving intertidal macroalgae distribution: physiological stress of a dominant fucoid at its southern limit. *Oecologia*, **170** (2), 341-353.

Maurer, D., Keck, R.T., Tinsman, J.C., Leatham, W.A., Wethe, C., Lord, C. & Church, T.M., 1986. Vertical migration and mortality of marine benthos in dredged material: a synthesis. *Internationale Revue der Gesamten Hydrobiologie*, **71**, 49-63.

Marine Ecological Surveys Limited (MES), 2008. *Marine Macrofauna Genus Trait Handbook*. Marine Ecological Surveys Limited: Bath.

MES, 2010. Marine Macrofauna Genus Trait Handbook. Marine Ecological Surveys Limited. http://www.genustraithandbook.org.uk/

Morton, B., 2009. Aspects of the biology and functional morphology of *Timoclea ovata* (Bivalvia: Veneroidea: Venerinae) in the Azores, Portugal, and a comparison with *Chione elevata* (Chioninae). Açoreana, **6**, 105-119.

Moulaert, I. & Hostens, K., 2007. Post-extraction evolution of a macrobenthic community on the intensively extracted Kwintebank site in the Belgian part of the North Sea. *CM Documents-ICES*, (A:12).

NBN, 2015. National Biodiversity Network 2015(20/05/2015). https://data.nbn.org.uk/

Niermann, U., Bauerfeind, E., Hickel, W. & Westernhagen, H.V., 1990. The recovery of benthos following the impact of low oxygen content in the German Bight. *Netherlands Journal of Sea Research*, **25**, 215-226.

Olafsson, E.B., Peterson, C.H. & Ambrose, W.G. Jr., 1994. Does recruitment limitation structure populations and communities of macro-invertebrates in marine soft sediments: the relative significance of pre- and post-settlement processes. *Oceanography and Marine Biology: an Annual Review*, **32**, 65-109

OSPAR, 2000. OSPAR decision 2000/3 on the use of organic-phase drilling fluids (OPF) and the discharge of OPF-contaminated cuttings. Summary Record OSPAR 2000. OSPAR 00/20/1-E, Annex 18. Copenhagen, 26–30 June.

Pearson, T.H. & Rosenberg, R., 1978. Macrobenthic succession in relation to organic enrichment and pollution of the marine environment. *Oceanography and Marine Biology: an Annual Review*, **16**, 229-311.

Pedersen, M.F., Borum, J. & Fotel, L. F., 2009. Phosphorus dynamics and limitation of fast and slow-growing temperate seaweeds in Oslofjord, Norway. *Marine Ecology Progress Series*, **399**, 103-115

Petersen, C.G.J., 1918. The sea bottom and its production of fish food. A survey of the work done in connection with valuation of

the Denmark waters from 1883-1917. Report of the Danish Biological Station, 25, 1-62.

Powilleit, M., Graf, G., Kleine, J., Riethmuller, R., Stockmann, K., Wetzel, M.A. & Koop, J.H.E., 2009. Experiments on the survival of six brackish macro-invertebrates from the Baltic Sea after dredged spoil coverage and its implications for the field. *Journal of Marine Systems*, **75** (3-4), 441-451.

Price, H., 1982. An analysis of factors determining seasonal variation in the byssal attachment strength of Mytilus edulis. Journal of the Marine Biological Association of the United Kingdom, 62 (01), 147-155

Rabalais, N.N., Harper, D.E. & Turner, R.E., 2001. Responses of nekton and demersal and benthic fauna to decreasing oxygen concentrations. In: Coastal Hypoxia Consequences for Living Resources and Ecosystems, (Edited by: Rabalais, N. N. and Turner, R. E.), Coastal and Estuarine Studies 58, American Geophysical Union, pp. 115–128. Washington D.C.

Riedel, B., Zuschin, M. & Stachowitsch, M., 2012. Tolerance of benthic macrofauna to hypoxia and anoxia in shallow coastal seas: a realistic scenario. *Marine Ecology Progress Series*, **458**, 39-52.

Riera, R., Tuya, F., Ramos, E., Rodríguez, M. & Monterroso, Ó., 2012. Variability of macrofaunal assemblages on the surroundings of a brine disposal. *Desalination*, **291**, 94-100.

Roche, C., Lyons, D.O., O'Connor, B. 2007. *Benthic surveys of sandbanks in the Irish Sea*. Irish Wildlife Manuals, No. 29. National Parks and Wildlife Service, Department of Environment, Heritage and Local Government, Dublin, Ireland.

Rygg, B., 1985. Effect of sediment copper on benthic fauna. Marine Ecology Progress Series, 25, 83-89.

Salzwedel, H., Rachor, E. & Gerdes, D., 1985. Benthic macrofauna communities in the German Bight. Verifflithungen des Institut fur Meeresforschung in Bremerhaven, 20, 199-267.

Sardá, R., Pinedo, S. & Martin, D., 1999. Seasonal dynamics of macroinfaunal key species inhabiting shallow soft-bottoms in the Bay of Blanes (NW Mediterranean). Publications Elsevier: Paris.

Sardá, R., Pinedo, S., Gremare, A. & Taboada, S., 2000. Changes in the dynamics of shallow sandy-bottom assemblages due to sand extraction in the Catalan Western Mediterranean Sea. *ICES Journal of Marine Science*, **57** (5), 1446-1453.

Savina, M. & Pouvreau, S., 2004. A comparative ecophysiological study of two infaunal filter-feeding bivalves: *Paphia rhomboides* and *Glycymeris glycymeris*. *Aquaculture*, **239** (1), 289-306.

Serrano, L., Cardell, M., Lozoya, J. & Sardá, R., 2011. A polychaete-dominated community in the NW Mediterranean Sea, 20 years after cessation of sewage discharges. *Italian Journal of Zoology*, **78** (sup1), 333-346.

Simboura, N. & Zenetos, A., 2002. Benthic indicators to use in ecological quality classification of Mediterranean soft bottom marine ecosystems, including a new biotic index. *Mediterranean Marine Science*, **3** (2), 77-111.

Sinderman, C.J., 1990. Principle diseases of marine fish and shellfish, 2nd edition, Volume 2. Diseases of marine shellfish. Academic Press, 521 pp.

Snelgrove, P.V., Grassle, J.P., Grassle, J.F., Petrecca, R.F. & Ma, H., 1999. In situ habitat selection by settling larvae of marine soft-sediment invertebrates. *Limnology and Oceanography*, **44** (5), 1341-1347.

Sohtome, T., Wada, T., Mizuno, T., Nemoto, Y., Igarashi, S., Nishimune, A., Aono, T., Ito, Y., Kanda, J. & Ishimaru, T., 2014. Radiological impact of TEPCO's Fukushima Dai-ichi Nuclear Power Plant accident on invertebrates in the coastal benthic food web. *Journal of Environmental Radioactivity*, **138**, 106-115.

Somaschini, A., 1993. A Mediterranean fine-sand polychaete community and the effect of the tube-dwelling *Owenia fusiformis* Delle Chiaje on community structure. *Internationale Revue de Gesamten Hydrobiologie*, **78**, 219-233.

Stirling, E.A., 1975. Some effects of pollutants on the behaviour of the bivalve Tellina tenuis. Marine Pollution Bulletin, 6, 122-124.

Suchanek, T.H., 1993. Oil impacts on marine invertebrate populations and communities. American Zoologist, 33, 510-523.

Thomas, R., 1975. Functional morphology, ecology, and evolutionary conservatism in the Glycymerididae (Bivalvia). *Palaeontology*, **18** (2), 217-254.

Thorson, G., 1957. Bottom communities (sublittoral or shallow shelf). Memoirs of the Geological Society of America, 67, 461-534.

Tillin, H.M., Hiddink, J.G., Jennings, S. & Kaiser, M.J., 2006. Chronic bottom trawling alters the functional composition of benthic invertebrate communities on a sea-basin scale. *Marine Ecology Progress Series*, **318**, 31-45.

UKTAG. 2014. UK Technical Advisory Group on the Water Framework Directive [online]. Available from: http://www.wfduk.org

Vader, W.J.M., 1964. A preliminary investigation in to the reactions of the infauna of the tidal flats to tidal fluctuations in water level. *Netherlands Journal of Sea Research*, **2**, 189-222.

Valentine, P.C., Carman, M.R., Blackwood, D.S. & Heffron, E.J., 2007. Ecological observations on the colonial ascidian *Didemnum* sp. in a New England tide pool habitat. *Journal of Experimental Marine Biology and Ecology*, **342** (1), 109-121.

Van Dalfsen, J.A., Essink, K., Toxvig Madsen, H., Birklund, J., Romero, J. & Manzanera, M., 2000. Differential response of macrozoobenthos to marine sand extraction in the North Sea and the Western Mediterranean. *ICES Journal of Marine Science*, **57** (5), 1439-1445.

Vaudrey, J.M.P., Kremer, J.N., Branco, B.F. & Short, F.T., 2010. Eelgrass recovery after nutrient enrichment reversal. *Aquatic Botany*, **93** (4), 237-243.

Veale, L.O., Hill, A.S., Hawkins, S.J. & Brand, A.R., 2000. Effects of long term physical disturbance by scallop fishing on subtidal epifaunal assemblages and habitats. *Marine Biology*, **137**, 325-337.

Warwick, R.M. & Davis, J.R., 1977. The distribution of sublittoral macrofauna communities in the Bristol Channel in relation to the substrate. *Estuarine and Coastal Marine Science*, **5**, 267-288.

Widdows, J., Bayne, B.L., Livingstone, D.R., Newell, R.I.E. & Donkin, P., 1979. Physiological and biochemical responses of bivalve molluscs to exposure to air. *Comparative Biochemistry and Physiology*, **62A**, 301-308.

Wilding T. & Hughes D., 2010. A review and assessment of the effects of marine fish farm discharges on Biodiversity Action Plan habitats. Scottish Association for Marine Science, Scottish Aquaculture Research Forum (SARF).